API REFERENCE GUIDE



Ruckus SmartZone 300 and Virtual SmartZone-High Scale AAA(RADIUS) Interface Reference Guide, 5.2

Supporting SmartZone 5.2

Copyright, Trademark and Proprietary Rights Information

© 2020 CommScope, Inc. All rights reserved.

No part of this content may be reproduced in any form or by any means or used to make any derivative work (such as translation, transformation, or adaptation) without written permission from CommScope, Inc. and/or its affiliates ("CommScope"). CommScope reserves the right to revise or change this content from time to time without obligation on the part of CommScope to provide notification of such revision or change.

Export Restrictions

These products and associated technical data (in print or electronic form) may be subject to export control laws of the United States of America. It is your responsibility to determine the applicable regulations and to comply with them. The following notice is applicable for all products or technology subject to export control:

These items are controlled by the U.S. Government and authorized for export only to the country of ultimate destination for use by the ultimate consignee or end-user(s) herein identified. They may not be resold, transferred, or otherwise disposed of, to any other country or to any person other than the authorized ultimate consignee or end-user(s), either in their original form or after being incorporated into other items, without first obtaining approval from the U.S. government or as otherwise authorized by U.S. law and regulations.

Disclaimer

THIS CONTENT AND ASSOCIATED PRODUCTS OR SERVICES ("MATERIALS"), ARE PROVIDED "AS IS" AND WITHOUT WARRANTIES OF ANY KIND, WHETHER EXPRESS OR IMPLIED. TO THE FULLEST EXTENT PERMISSIBLE PURSUANT TO APPLICABLE LAW, COMMSCOPE DISCLAIMS ALL WARRANTIES, EXPRESS OR IMPLIED, INCLUDING, BUT NOT LIMITED TO, IMPLIED WARRANTIES OF MERCHANTABILITY AND FITNESS FOR A PARTICULAR PURPOSE, TITLE, NON-INFRINGEMENT, FREEDOM FROM COMPUTER VIRUS, AND WARRANTIES ARISING FROM COURSE OF DEALING OR COURSE OF PERFORMANCE. CommScope does not represent or warrant that the functions described or contained in the Materials will be uninterrupted or error-free, that defects will be corrected, or are free of viruses or other harmful components. CommScope does not make any warranties or representations regarding the use of the Materials in terms of their completeness, correctness, accuracy, adequacy, usefulness, timeliness, reliability or otherwise. As a condition of your use of the Materials, you warrant to CommScope that you will not make use thereof for any purpose that is unlawful or prohibited by their associated terms of use.

Limitation of Liability

IN NO EVENT SHALL COMMSCOPE, COMMSCOPE AFFILIATES, OR THEIR OFFICERS, DIRECTORS, EMPLOYEES, AGENTS, SUPPLIERS, LICENSORS AND THIRD PARTY PARTNERS, BE LIABLE FOR ANY DIRECT, INDIRECT, SPECIAL, PUNITIVE, INCIDENTAL, EXEMPLARY OR CONSEQUENTIAL DAMAGES, OR ANY DAMAGES WHATSOEVER, EVEN IF COMMSCOPE HAS BEEN PREVIOUSLY ADVISED OF THE POSSIBILITY OF SUCH DAMAGES, WHETHER IN AN ACTION UNDER CONTRACT, TORT, OR ANY OTHER THEORY ARISING FROM YOUR ACCESS TO, OR USE OF, THE MATERIALS. Because some jurisdictions do not allow limitations on how long an implied warranty lasts, or the exclusion or limitation of liability for consequential or incidental damages, some of the above limitations may not apply to you.

Trademarks

ARRIS, the ARRIS logo, CommScope, Ruckus, Ruckus Wireless, Ruckus Networks, Ruckus logo, the Big Dog design, BeamFlex, ChannelFly, Edgelron, FastIron, HyperEdge, ICX, IronPoint, OPENG, SmartCell, Unleashed, Xclaim, and ZoneFlex are trademarks of CommScope, Inc. and/or its affiliates. Wi-Fi Alliance, Wi-Fi, the Wi-Fi logo, Wi-Fi Certified, the Wi-Fi CERTIFIED logo, Wi-Fi Protected Access, the Wi-Fi Protected Setup logo, Wi-Fi Protected Setup, Wi-Fi Multimedia and WPA2 and WMM are trademarks or registered trademarks of Wi-Fi Alliance. All other trademarks are the property of their respective owners.

Contents

| Preface | 5 |
|--|----|
| Document Conventions | 5 |
| Notes, Cautions, and Safety Warnings | 5 |
| Command Syntax Conventions | 5 |
| Document Feedback | 6 |
| Ruckus Product Documentation Resources | 6 |
| Online Training Resources | 6 |
| Contacting Ruckus Customer Services and Support | 7 |
| What Support Do I Need? | 7 |
| Open a Case | 7 |
| Self-Service Resources | 7 |
| About This Guide | |
| About this Guide | 9 |
| Terminology | 9 |
| References | |
| What's New in This Document | |
| EAP Full Authentication | |
| EAP Full Authentication | 11 |
| RADIUS Access Request [ID] | |
| RADIUS Access Challenge [EAP Request (SIM Start)] | |
| RADIUS Access Request [EAP Response (NONCE_MT) | |
| RADIUS Access Challenge [EAP Request (RAND, MAC) | |
| RADIUS Access Request [EAP Response (SRES)] | 24 |
| RADIUS Access Accept [EAP Success (MSK)] | |
| EAP Full Authentication Overview | |
| EAP - Full Authentication – 3GPP Solution | |
| RADIUS Access Request [ID] | |
| RADIUS Access Challenge [EAP Request (SIM Start)] | |
| RADIUS Access Request [EAP Response (NONCE_MT) | |
| RADIUS Access Challenge [EAP Request (RAND, MAC)] | |
| RADIUS Access Request [EAP Response (SRES)] | |
| RADIUS Access Accept [EAP Success (MSK)] | |
| Authorization Access Request | |
| Authorization Access Accept | |
| RADIUS Access Reject | |
| Configuring Controller with AAA Servers | |
| Configuring SZ Admin with AAA Server Overview | 55 |
| Configuring SZ Admin with AAA Servers | |
| Configuring SZ Admin with AAA Server Authentication Response | 56 |
| Hotspot (WISPr) Authentication and Accounting | |
| Hotspot (WISPr) Authentication and Accounting Overview | 59 |
| Hotspot (WISPr) Authentication Request | |
| Hotspot (WISPr) Authentication Response | |
| Hotspot (WISPr) Accounting Request [Start] | |

| Hotspot (WISPr) Accounting Request [Stop/Interim] | |
|---|-----|
| Hotspot (WISPr) Accounting Response | 75 |
| Hotspot 2.0 Authentication | |
| Hotspot 2.0 Authentication Overview | |
| SIM Based Authentication - Access Request | |
| R2 Device Authentication | |
| Access Request | |
| Access Response | |
| Hotspot 2.0 VSAs | |
| Accounting - Controller Initiated Accounting Messages | |
| Accounting - Controller Initiated Accounting Messages (TTG Sessions) | |
| RADIUS Accounting Request [Start] | |
| RADIUS Accounting Request [Stop/Interim Update] | 93 |
| RADIUS Accounting Response | |
| AP Initiated Accounting Messages (PDG/LBO Sessions) | |
| Accounting Start Messages | |
| Accounting Interim Update and Stop Messages | |
| Accounting On Messages | |
| Accounting Off Messages | |
| AAA Server Dynamic Authorization and List of Vendor Specific Attributes | |
| Dynamic Authorization and List of Vendor Specific Attributes - AAA Server | |
| Service Authorization | |
| Change of Authorization (CoA) Messages - Not Set to Authorize Only | |
| Change of Authorization Acknowledge Message (CoA Ack) | |
| Change of Authorization Negative Acknowledge Messages (CoA NAK) | |
| Disconnect Messages | |
| Acknowledgment of Disconnect Messages (DM Ack) | |
| Negative Acknowledge of Disconnect Messages (DM NAK) | |
| Disconnect Messages - Dynamic Authorization Client (AAA server) | |
| WISPr Vendor Specific Attributes | |
| Ruckus Vendor Specific Attributes | |
| AP Roaming Scenarios | |
| AP Roaming Scenarios Overview | |
| Roaming from AP1 to AP2 - PMK / OKC Disabled | |
| Roaming from AP1 to AP2 - PMK / OKC Enabled | |
| AP1 to AP2 Connected to Different Controller Node - PMK / OKC Disabled | |
| Use Cases | |
| Use Case Scenarios | 129 |
| DPSK for Cloud over RADIUS | |
| DPSK For Cloud Over Radius Overview | |
| | |

Preface

| • | Document Conventions | 5 |
|---|---|---|
| | Command Syntax Conventions | |
| | , Document Feedback | |
| | Ruckus Product Documentation Resources | |
| | Online Training Resources | |
| | Contacting Ruckus Customer Services and Support | |

Document Conventions

The following table lists the text conventions that are used throughout this guide.

TABLE 1 Text Conventions

| Convention | Description | Example |
|------------|--|--|
| monospace | Identifies command syntax examples | <pre>device(config)# interface ethernet 1/1/6</pre> |
| bold | User interface (UI) components such as screen or page names, keyboard keys, software buttons, and field names | On the Start menu, click All Programs . |
| italics | Publication titles | Refer to the Ruckus Small Cell Release Notes for more information. |

Notes, Cautions, and Safety Warnings

Notes, cautions, and warning statements may be used in this document. They are listed in the order of increasing severity of potential hazards.

NOTE

A NOTE provides a tip, guidance, or advice, emphasizes important information, or provides a reference to related information.

ATTENTION

An ATTENTION statement indicates some information that you must read before continuing with the current action or task.



CAUTION

A CAUTION statement alerts you to situations that can be potentially hazardous to you or cause damage to hardware, firmware, software, or data.



DANGER

A DANGER statement indicates conditions or situations that can be potentially lethal or extremely hazardous to you. Safety labels are also attached directly to products to warn of these conditions or situations.

Command Syntax Conventions

Bold and italic text identify command syntax components. Delimiters and operators define groupings of parameters and their logical relationships.

| Convention | Description |
|------------------|--|
| bold text | Identifies command names, keywords, and command options. |

Preface Document Feedback

| Convention | Description |
|--------------------|---|
| <i>italic</i> text | Identifies a variable. |
| [] | Syntax components displayed within square brackets are optional. |
| | Default responses to system prompts are enclosed in square brackets. |
| { x y z } | A choice of required parameters is enclosed in curly brackets separated by vertical bars. You must select one of the options. |
| x y | A vertical bar separates mutually exclusive elements. |
| <> | Nonprinting characters, for example, passwords, are enclosed in angle brackets. |
| | Repeat the previous element, for example, member[member]. |
| ١ | Indicates a "soft" line break in command examples. If a backslash separates two lines of a command input, enter the entire command at the prompt without the backslash. |

Document Feedback

Ruckus is interested in improving its documentation and welcomes your comments and suggestions.

You can email your comments to Ruckus at #Ruckus-Docs@commscope.com.

When contacting us, include the following information:

- Document title and release number
- Document part number (on the cover page)
- Page number (if appropriate)

For example:

- Ruckus SmartZone Upgrade Guide, Release 5.0
- Part number: 800-71850-001 Rev A
- Page 7

Ruckus Product Documentation Resources

Visit the Ruckus website to locate related documentation for your product and additional Ruckus resources.

Release Notes and other user documentation are available at https://support.ruckuswireless.com/documents. You can locate the documentation by product or perform a text search. Access to Release Notes requires an active support contract and a Ruckus Support Portal user account. Other technical documentation content is available without logging in to the Ruckus Support Portal.

White papers, data sheets, and other product documentation are available at https://www.ruckuswireless.com.

Online Training Resources

To access a variety of online Ruckus training modules, including free introductory courses to wireless networking essentials, site surveys, and Ruckus products, visit the Ruckus Training Portal at https://training.ruckuswireless.com.

Contacting Ruckus Customer Services and Support

The Customer Services and Support (CSS) organization is available to provide assistance to customers with active warranties on their Ruckus products, and customers and partners with active support contracts.

For product support information and details on contacting the Support Team, go directly to the Ruckus Support Portal using https://support.ruckuswireless.com, or go to https://www.ruckuswireless.com and select Support.

What Support Do I Need?

Technical issues are usually described in terms of priority (or severity). To determine if you need to call and open a case or access the self-service resources, use the following criteria:

- Priority 1 (P1)—Critical. Network or service is down and business is impacted. No known workaround. Go to the **Open a Case** section.
- Priority 2 (P2)—High. Network or service is impacted, but not down. Business impact may be high. Workaround may be available. Go to the **Open a Case** section.
- Priority 3 (P3)—Medium. Network or service is moderately impacted, but most business remains functional. Go to the Self-Service Resources section.
- Priority 4 (P4)—Low. Requests for information, product documentation, or product enhancements. Go to the **Self-Service Resources** section.

Open a Case

When your entire network is down (P1), or severely impacted (P2), call the appropriate telephone number listed below to get help:

- Continental United States: 1-855-782-5871
- Canada: 1-855-782-5871
- Europe, Middle East, Africa, Central and South America, and Asia Pacific, toll-free numbers are available at https://support.ruckuswireless.com/contact-us and Live Chat is also available.
- Worldwide toll number for our support organization. Phone charges will apply: +1-650-265-0903

We suggest that you keep a physical note of the appropriate support number in case you have an entire network outage.

Self-Service Resources

The Ruckus Support Portal at https://support.ruckuswireless.com offers a number of tools to help you to research and resolve problems with your Ruckus products, including:

- Technical Documentation—https://support.ruckuswireless.com/documents
- Community Forums—https://forums.ruckuswireless.com/ruckuswireless/categories
- Knowledge Base Articles—https://support.ruckuswireless.com/answers
- Software Downloads and Release Notes—https://support.ruckuswireless.com/#products_grid
- Security Bulletins—https://support.ruckuswireless.com/security

Using these resources will help you to resolve some issues, and will provide TAC with additional data from your troubleshooting analysis if you still require assistance through a support case or RMA. If you still require help, open and manage your case at https://support.ruckuswireless.com/ case_management.

About This Guide

| • | About this Guide | 9 |
|---|-----------------------------|---|
| • | Terminology | |
| • | References | |
| • | What's New in This Document | |

About this Guide

This SmartZone 300 (SZ300) and Virtualized SmartZone-High Scale (vSZ-H) AAA (RADIUS) Interface Reference Guide describes the interface between the SZ300/vSZ-H (collectively referred to as "the controller" throughout this guide) and the Authentication, Authorization and Accounting (AAA) server. It describes the message flow between the controller and AAA for EAP-based full authentication, authorization, and accounting.

This guide is written for service operators and system administrators who are responsible for managing, configuring, and troubleshooting Ruckus Networks devices. Consequently, it assumes a basic working knowledge of local area networks, wireless networking, and wireless devices.

NOTE

The latest RADIUS versions support the TLS interface and can be used in the SmartZone controller to support a TLS connection with the AAA server as RadSec proxy.

NOTE

If release notes are shipped with your product and the information there differs from the information in this guide, follow the instructions in the release notes.

Most user guides and release notes are available in Adobe Acrobat Reader Portable Document Format (PDF) or HTML on the Ruckus Networks Support Web site at https://support.ruckuswireless.com/contact-us.

Terminology

The table lists the terms used in this guide.

TABLE 2 Terms used in this guide

| Terminology | Description |
|-------------|---|
| AAA | Authentication, Authorization, and Accounting |
| СНАР | Challenge Handshake Authentication Protocol |
| EAP | Extensible Authentication Protocol |
| EPS | Evolved Packet System |
| GGSN | Gateway GPRS Support Node |
| GSN | GPRS Support Node |
| HLR | Home Location Register |
| LCS | Location Services |
| МАР | Mobile Application Part |
| MTU | Maximum Transmission Unit |
| MWSG | Metro Wireless Security Gateway |
| OSU | Online Sign-Up |

TABLE 2 Terms used in this guide (continued)

| Terminology | Description |
|------------------|---|
| Passpoint | Hotspot 2.0 certification |
| РКІ | Public Key Infrastructure |
| PDP | Packet Data Protocol |
| PPS-MO | Per Provider Subscription Management Object |
| R-WSG/WSG | Ruckus Wireless Security Gateway |
| Release1 Device | Hotspot 2.0 Release1 specification compliant device |
| Release 2 Device | Hotspot 2.0 Release 2 passpoint enabled device |
| RAC | Radio Access Controller |
| RADIUS | Remote Access Dial In User Service |
| TEID | Tunnel End Point Identifier |
| UE | User Equipment |
| WFA | Wi-Fi Alliance |

References

The table lists the references used in this guide

TABLE 3 References used in this guide

| Serial Number | Reference | Description |
|---------------|------------------|---|
| 1. | 3GPP TS 23.234 | 3GPP system to WLAN inter-working |
| 2. | 3GPP TS 33.234 � | Wireless Local Area Network (WLAN) inter-working security |
| 3. | RFC 2865 | Remote authentication dial in user service (RADIUS) |
| 4. | RFC 2866 | RADIUS accounting |
| 5. | RFC 5176 | Dynamic authorization extensions to remote authentication dial in user service (RADIUS) |
| 6. | RFC 5580 | Carrying Location Objects in RADIUS and Diameter (August 2009) |

What's New in This Document

TABLE 4 Summary of Enhancements

| Feature | Description | Location |
|---------------------------------------|--|---|
| Configuring SZ Admin with AAA Servers | The topic gives an overview of configuration of SZ Admin with AAA Servers. | Configuring SZ Admin with AAA Server Overview on page 55 |

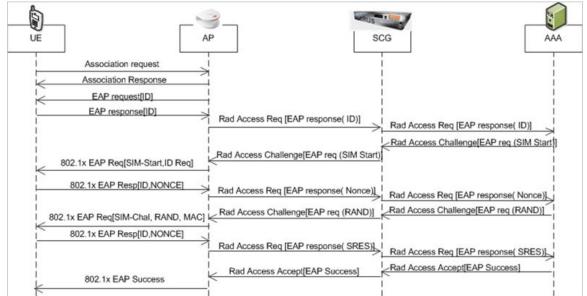
| • | EAP Full Authentication | . 11 |
|---|---|------|
| • | EAP Full Authentication Overview. | 30 |
| • | EAP - Full Authentication – 3GPP Solution | . 31 |
| • | RADIUS Access Reject | . 54 |

EAP Full Authentication

This is authentication and authorization combined together.

In this call flow, the controller acts as an AAA proxy server. It does not initiate a separate access request message to perform service authorization. Parameters needed by the controller (TTG) to establish the GTP tunnel (QoS, Charging Characteristics, MSISDN) are expected in the access accept message from AAA. The figure below shows the detailed call flow.

FIGURE 1 Combined authentication sequence diagram



This section covers:

- RADIUS Access Request [ID] on page 12
- RADIUS Access Challenge [EAP Request (SIM Start)] on page 16
- RADIUS Access Request [EAP Response (NONCE_MT) on page 18
- RADIUS Access Challenge [EAP Request (RAND, MAC) on page 22
- RADIUS Access Request [EAP Response (SRES)] on page 24
- RADIUS Access Accept [EAP Success (MSK)] on page 26

RADIUS Access Request [ID]

The table lists the attribute details for the first message sent by the controller to the AAA server.

NOTE

When RFC 5580 is enabled for a WLAN and the AAA server supports RFC 5580, location-related information is not conveyed in access requests. Instead, the exchange of location-related information is negotiated between the controller and the AAA server as stipulated in RFC 5580.

TABLE 5 RADIUS access request attributes

| Attribute | Attribute ID | Presence | Туре | Description |
|-----------------|--------------|----------|---------|--|
| User-Name | 1 | М | String | Indicates the name of the user to be authenticated. |
| User-Password | 2 | С | String | This attribute indicates the password of the user to be authenticated. It is mandatory for PAP authentication. |
| CHAP-Password | 3 | С | String | This attribute indicates the value provided by a CHAP user in response to the access- challenge. It is mandatory for CHAP authentication. |
| NAS-IP-Address | 4 | C | Integer | This attribute is the IP address of the AP which is serving the station or controller's control IP address, controller's management IP address and user defined value. |
| NAS-Port | 5 | 0 | Integer | This attribute indicates the physical port number of the NAS which authenticates the user. The controller uses the association ID for the STA in the AP to represent this. |
| Service-Type | 6 | 0 | Integer | Indicates the type of service based on the user request or the type of service to be provided. |
| Framed MTU | 12 | 0 | Integer | Indicates the Maximum Transmission Unit (MTU) to be configured for the user, when it is not negotiated by some other means. |
| Vendor-Specific | 26 | C | Integer | Vendor ID: Ruckus:25053 VSA: Ruckus-SCG-CBLADE-IP (7) VSA Length: 6 Reports the control plane IP address. Ruckus VSAs are received from Ruckus APs only. It is optional for 3rd |

TABLE 5 RADIUS access request attributes (continued)

| Attribute | Attribute ID | Presence | Туре | Description |
|--------------------|--------------|----------|---------|--|
| Vendor-Specific | 26 | c | Integer | Vendor ID:Ruckus:25053 VSA: Ruckus-SCG-DBLADE-IP (8) VSA Length: 6 Reports the control plane IP address. Ruckus VSAs are received from Ruckus APs only. It is optional for 3rd party APs. |
| Vendor-Specific | 26 | C | String | Vendor ID: Ruckus:25053 VSA: Ruckus-SSID (3) VSA Length: Variable Reports the associated WLANs SSID in access request and accounting packet. Ruckus VSAs are received from Ruckus APs only. It is optional for 3rd party APs. |
| Vendor-Specific | 26 | C | String | Vendor ID: Ruckus:25053 VSA: Ruckus-Location (5) VSA Length: Variable Reports the device location for this AP. This is a configurable value in the device location setting. Ruckus VSA is received only from Ruckus AP. It is optional for 3rd party APs. |
| Called Station ID | 30 | 0 | String | This attribute allows NAS to send the ID (BSSID), which is called by the user. It is MAC of the AP. It supports 2 types of values, namely BSSID:SSID, where BSSID is the MAC address of the WLAN on AP. The second value is AP- MAC:SSID, where AP-MAC is the MAC address of the AP. The letters in the MAC address are in uppercase. For example: 11-22-33-AA-BB-CC:SSID. |
| Calling Station ID | 31 | М | String | Allows NAS to send the ID (UE MAC), which indicates as to who is calling this server. |
| NAS-Identifier | 32 | C | Integer | NAS-IP-Address or NAS- Identifier attribute is mandatory in received messages. It supports 3 types of values, namely BSSID (MAC address of the WLAN on AP), AP-MAC (MAC address of AP) and user defined address (maximum length of 62). |

EAP Full Authentication

TABLE 5 RADIUS access request attributes (continued)

| Attribute | Attribute ID | Presence | Туре | Description |
|-----------------------|--------------|----------|---------|--|
| Proxy-State | 33 | 0 | Octets | This attribute is available to be sent by a proxy server (controller) to another server (AAA server) when forwarding an access request, accounting request (start, stop or interim) and must be returned unmodified in the access accept, access reject, access challenge and accounting response. |
| Acct-Session-ID | 44 | М | Integer | This attribute is a unique accounting identity to facilitate easy matching of start, interim and stop records in a log file. The start, interim and stop records for a given session must have the same Acct-Session-ID. |
| NAS-Port-Type | 61 | М | Integer | Indicates the physical port type of NAS, which authenticates the user. |
| Connect-Info | 77 | 0 | String | This attribute is sent from the NAS to indicate the nature of the user's connection. |
| EAP Message | 79 | М | Octets | This attribute encapsulates Extensible Authentication Protocol (EAP) packets, which allows NAS to authenticate dial-in users via EAP, without having to understand the EAP protocol (EAP payload, EAP- SIM or EAP-AKA). |
| Message Authenticator | 80 | M | Octets | This attribute is used in signing access requests for preventing spoofing of access requests using CHAP, ARAP or EAP authentication methods. It authenticates this whole RADIUS packet - HMAC-MD5 (Type Identifier Length Request Authenticator Attributes). |
| Chargeable User ID | 89 | М | String | This attribute sends a null value during authentication. |

TABLE 5 RADIUS access request attributes (continued)

| Attribute | Attribute ID | Presence | Туре | Description |
|-----------------------------|--------------|----------|--------|---|
| Operator-Name | 126 | M | String | The attribute identifies the owner of the access network by the AAA server. It is encoded as per RFC 5580. NOTE This attribute is included only if the location delivery method is Out of Band as specified in RFC 5580 |
| Location-Information | 127 | M | Octets | This is a composite attribute, which provides meta data about the location information. It is encoded as per RFC 5580. NOTE This attribute is included only if the location delivery method is Out of Band as specified in RFC 5580. |
| Location-Data | 128 | М | Octets | This attribute contains the actual location information. It is encoded as per RFC 5580. NOTE This attribute is included only if the location delivery method is Out of Band as specified in RFC 5580. |
| Basic-Location-Policy-Rules | 129 | M | Octets | This attribute provides the basic privacy policy associated to the location information. It is encoded as per RFC 5580. NOTE This attribute is included only if the location delivery method is Out of Band as specified in RFC 5580. |

TABLE 5 RADIUS access request attributes (continued)

| Attribute | Attribute ID | Presence | Туре | Description |
|------------------------------------|--------------|----------|---------|---|
| Extended-Location-Policy- Rules | 130 | м | Octets | This attribute provides the extended privacy policy for the target whose location is specified.This attribute is sent with the above attribute (basic location policy). It is encoded as per RFC 5580. NOTE This attribute is included only if the location delivery method is Out of Band as specified in RFC 5580. |
| Location-Capable | 131 | Μ | Integer | This attribute is sent in RADIUS access request during the authentication phase to indicate the AP's capability for providing the location. Encoded as per RFC 5580. NOTE This attribute is included only if location delivery method is not Out of Band. |

RADIUS Access Challenge [EAP Request (SIM Start)]

The table lists the attribute details of the first message sent by the AAA to the controller, which is forwarded to the RADIUS client (access point).

TABLE 6 RADIUS access challenge attributes

| Attribute | Attribute ID | Presence | Туре | Description |
|-------------|--------------|----------|---------|---|
| State | 24 | 0 | Integer | This attribute is sent by the server to the client in an access-challenge message and must be sent unmodified from the client to the server in the new access request message - a reply to that challenge, if any. |
| Proxy-State | 33 | C | Integer | This attribute is available to be sent by a proxy server (controller) to another server (AAA server) when forwarding an access request, accounting request (start, stop or interim) and must be returned unmodified in the access accept, access reject, access-challenge and accounting response. |

TABLE 6 RADIUS access challenge attributes (continued)

| Attribute | Attribute ID | Presence | Туре | Description |
|--------------------------------|--------------|----------|---------|--|
| EAP Message | 79 | M | Integer | This attribute encapsulates Extensible Authentication Protocol (EAP) packets, which allows NAS to authenticate dial-in users via EAP, without having to understand the EAP protocol (EAP payload, EAP-SIM or EAP-AKA). |
| Message Authenticator | 80 | М | Integer | This attribute is used in signing access requests for preventing spoofing of access requests using CHAP, ARAP or EAP authentication methods. It authenticates this whole RADIUS packet - HMAC-MD5 (Type Identifier Length Request Authenticator Attributes). |
| Chargeable User ID | 89 | 0 | Integer | This attribute sends a null value during authentication. |
| Basic-Location-Policy-Rules | 129 | M | String | This attribute provides the basic privacy policy associated to the location information. It is encoded as per RFC 5580. NOTE This attribute is expected from the AAA server in the initial request location delivery method mentioned in RFC 5580. |
| Extended-Location-Policy-Rules | 130 | Μ | String | This attribute provides the extended privacy policy for the target whose location is specified.This attribute is sent with the above attribute (basic location policy). It is encoded as per RFC 5580. NOTE This attribute is expected from the AAA server in the initial request location delivery method mentioned in RFC 5580. |
| Requested-Location-Info | 132 | M | Integer | This attribute is only used in messages sent by the AAA server towards the AP. Using this attribute the AAA server indicates its request for location information. Encoded as per RFC 5580. NOTE This attribute is expected from the AAA server in the initial request location delivery method mentioned in RFC 5580. |

RADIUS Access Request [EAP Response (NONCE_MT)

The table lists the attribute details of messages sent by the controller to the AAA server and responses received from the UEs.

TABLE 7 RADIUS access request attributes

| Attribute | Attribute ID | Presence | Туре | Description |
|-----------------|--------------|----------|---------|--|
| User-Name | 1 | М | String | Indicates the name of the user to be authenticated. |
| User-Password | 2 | С | String | This attribute indicates the password of the user to be authenticated. It is mandatory for PAP authentication. |
| CHAP-Password | 3 | C | String | This attribute indicates the value provided by a CHAP user in response to the access- challenge. It is mandatory for CHAP authentication. |
| NAS-IP-Address | 4 | C | Integer | This attribute is the IP address of the AP which is serving the station or controller's control IP address, controller's management IP address and user defined value. |
| NAS-Port | 5 | 0 | Integer | This attribute indicates the physical port number of the NAS which authenticates the user. The controller uses the association ID for the STA in the AP to represent this. |
| Service-Type | 6 | 0 | Integer | Indicates the type of service based on the user request or the type of service to be provided. |
| Framed MTU | 12 | 0 | Integer | Indicates the Maximum Transmission Unit (MTU) to be configured for the user, when it is not negotiated by some other means. |
| State | 24 | 0 | Integer | This attribute is sent by the server to the client in an access-challenge message and must be sent unmodified from the client to the server in the new access request message - a reply to that challenge, if any. |
| Vendor-Specific | 26 | C | Integer | VSA Length: 6 Reports the associated WLANs ID. Ruckus VSA is received only from Ruckus AP. It is optional for 3rd party APs. |

TABLE 7 RADIUS access request attributes (continued)

| Attribute | Attribute ID | Presence | Туре | Description |
|--------------------|--------------|----------|---------|---|
| Vendor-Specific | 26 | С | Integer | Vendor ID: Ruckus:25053 |
| | | | | VSA: Ruckus-SCG-CBLADE-IP (7) |
| | | | | VSA Length: 6 |
| | | | | Reports the control plane IP address. Ruckus VSAs are received from Ruckus APs only. It is optional for 3rd party APs. |
| Vendor-Specific | 26 | С | Integer | Vendor ID: Ruckus:25053 |
| | | | | VSA: Ruckus-SCG-DBLADE-IP (8) |
| | | | | VSA Length: 6 |
| | | | | Reports the data plane IP address. Ruckus VSAs are received from Ruckus APs only. It is optional for 3rd party APs. |
| Vendor-Specific | 26 | С | String | Vendor ID: Ruckus:25053 |
| | | | | VSA: Ruckus-SSID (3) |
| | | | | VSA Length: Variable |
| | | | | Reports the associated WLANs SSID in access request and accounting packet. Ruckus VSAs are received from Ruckus APs only. It is optional for 3rd party APs. |
| Vendor-Specific | 26 | С | String | Vendor ID: Ruckus:25053 |
| | | | | VSA: Ruckus-Location (5) |
| | | | | VSA Length: Variable |
| | | | | Reports the device location for this AP. This is a configurable value in the device location setting. Ruckus VSA is received only from Ruckus AP. It is optional for 3rd party APs. |
| Called Station ID | 30 | 0 | Integer | This attribute allows NAS to send the ID (BSSID), which is called by the user. It is MAC of the AP. It supports 2 types of values, namely BSSID:SSID, where BSSID is the MAC address of the WLAN on AP. The second value is AP- MAC:SSID, where AP-MAC is the MAC address of the AP. The letters in the MAC address are in uppercase.For example: 11-22-33-AA-BB-CC:SSID. |
| Calling Station ID | 31 | М | Integer | Allows NAS to send the ID (UE MAC), which indicates as to who is calling this server. |

TABLE 7 RADIUS access request attributes (continued)

| Attribute | Attribute ID | Presence | Туре | Description |
|-----------------------|--------------|----------|---------|--|
| NAS-Identifier | 32 | C | Integer | NAS-IP-Address or NAS- Identifier attribute is mandatory in received messages. It supports 3 types of values, namely BSSID (MAC address of the WLAN on AP), AP-MAC (MAC address of AP) and user defined address (maximum length of 62). |
| Proxy-State | 33 | 0 | Integer | This attribute is available to be sent by a proxy server (controller) to another server (AAA server) when forwarding an access request, accounting request (start, stop or interim) and must be returned unmodified in the access accept, access reject, access challenge and accounting response. |
| Acct-Session-ID | 44 | М | Integer | This attribute is a unique accounting identity to facilitate easy matching of start, interim and stop records in a log file. The start, interim and stop records for a given session must have the same Acct- Session-ID. |
| NAS-Port-Type | 61 | М | Integer | Indicates the physical port type of NAS, which authenticates the user. |
| Connect-Info | 77 | 0 | Integer | This attribute is sent from the NAS to indicate the nature of the user's connection. |
| EAP Message | 79 | М | Integer | This attribute encapsulates Extensible Authentication Protocol (EAP) packets, which allows NAS to authenticate dial-in users via EAP, without having to understand the EAP protocol (EAP payload, EAP- SIM or EAP-AKA). |
| Message Authenticator | 80 | M | Integer | This attribute is used in signing access requests for preventing spoofing of access requests using CHAP, ARAP or EAP authentication methods. It authenticates this whole RADIUS packet - HMAC-MD5 (Type Identifier Length Request Authenticator Attributes). |
| Chargeable User ID | 89 | М | Integer | This attribute sends a null value during authentication. |

TABLE 7 RADIUS access request attributes (continued)

| Attribute | Attribute ID | Presence | Туре | Description |
|-----------------------------|--------------|----------|--------|--|
| Operator-Name | 126 | M | String | The attribute identifies the owner of the access network by the AAA server. It is encoded as per RFC 5580. NOTE This attribute is included only if the location delivery method is the initial request as specified in RFC 5580. |
| Location-Information | 127 | М | String | This is a composite attribute, which provides meta data about the location information. It is encoded as per RFC 5580. NOTE This attribute is included only if the location delivery method is the initial request as specified in RFC 5580. |
| Location-Data | 128 | М | String | This attribute contains the actual location information. It is encoded as per RFC 5580. NOTE This attribute is included only if the location delivery method is the initial request as specified in RFC 5580. |
| Basic-Location-Policy-Rules | 129 | М | String | This attribute provides the basic privacy policy associated to the location information. It is encoded as per RFC 5580. NOTE This attribute is included only if this attribute is in the initial request as specified in RFC 5580. |

TABLE 7 RADIUS access request attributes (continued)

| Attribute | Attribute ID | Presence | Туре | Description |
|--------------------------------|--------------|----------|---------|---|
| Extended-Location-Policy-Rules | 130 | M | String | This attribute provides the extended privacy policy for the target whose location is specified.This attribute is sent with the above attribute (basic location policy). It is encoded as per RFC 5580. NOTE This attribute is included only if this attribute is in the initial request as specified in RFC 5580. |
| Location-Capable | 131 | М | Integer | This attribute is sent in RADIUS access request during the authentication phase to indicate the AP's capability for providing the location. Encoded as per RFC 5580. NOTE This attribute is included only if this attribute is in the initial request as specified in RFC 5580. |

RADIUS Access Challenge [EAP Request (RAND, MAC)

The table lists the attribute details of messages sent by the AAA to the controller, which are forwarded to the RADIUS client (access point).

TABLE 8 RADIUS access challenge attributes

| Attribute | Attribute ID | Presence | Туре | Description |
|-------------|--------------|----------|---------|--|
| State | 24 | 0 | Integer | This attribute is sent by the server to the client in an access-challenge message and must be sent unmodified from the client to the server in the new access request message - a reply to that challenge, if any. |
| Proxy-State | 33 | c | Integer | This attribute is available to be sent by a proxy server (controller) to another server (AAA server) when forwarding an access request, accounting request (start, stop or interim) and must be returned unmodified in the access accept, access reject, access challenge and accounting response. |

TABLE 8 RADIUS access challenge attributes (continued)

| Attribute | Attribute ID | Presence | Туре | Description |
|-----------------------------|--------------|----------|---------|--|
| EAP Message | 79 | м | Integer | This attribute encapsulates Extensible Authentication Protocol (EAP) packets, which allows NAS to authenticate dial-in users via EAP, without having to understand the EAP protocol (EAP payload, EAP-SIM or EAP-AKA). |
| Message Authenticator | 80 | М | Integer | This attribute is used in signing access requests for preventing spoofing of access requests using CHAP, ARAP or EAP authentication methods. It authenticates this whole RADIUS packet - HMAC-MD5 (Type Identifier Length Request Authenticator Attributes). |
| Chargeable User ID | 89 | М | Integer | This attribute sends a null value during authentication. |
| Location-Information | 127 | C | Octets | This is a composite attribute, which provides meta data about the location information. It is encoded as per RFC 5580. NOTE This attribute is included only if the location information is the initial request, as specified in RFC 5580. |
| Location-Data | 128 | С | Octets | This attribute contains the actual location information. It is encoded as per RFC 5580. NOTE This attribute is included only if it is in the initial request as specified in RFC 5580. |
| Basic-Location-Policy-Rules | 129 | C | Octets | This attribute provides the basic privacy policy associated to the location information. It is encoded as per RFC 5580. NOTE This attribute is included only if it is in the initial request as specified in RFC 5580. |

TABLE 8 RADIUS access challenge attributes (continued)

| Attribute | Attribute ID | Presence | Туре | Description |
|--------------------------------|--------------|----------|--------|--|
| Extended-Location-Policy-Rules | 130 | C | Octets | This attribute provides the extended privacy policy for the target whose location is specified.This attribute is sent with the above attribute (basic location policy). It is encoded as per RFC 5580. NOTE This attribute is included only if it is in the initial request as specified in RFC 5580. |

RADIUS Access Request [EAP Response (SRES)]

The table lists the attribute details of messages sent by the controller to the AAA server.

TABLE 9 RADIUS access request attributes

| Attribute | Attribute ID | Presence | Туре | Description |
|----------------|--------------|----------|---------|--|
| User-Name | 1 | Μ | String | Indicates the name of the user to be authenticated. |
| User-Password | 2 | C | String | This attribute indicates the password of the user to be authenticated. It is mandatory for PAP authentication. |
| CHAP-Password | 3 | С | String | This attribute indicates the value provided by a CHAP user in response to the access- challenge. It is mandatory for CHAP authentication. |
| NAS-IP-Address | 4 | С | Integer | This attribute is the IP address of the AP which is serving the station or controller's control IP address, controller's management IP address and user defined value. |
| NAS-Port | 5 | 0 | Integer | This attribute indicates the physical port number of the NAS which authenticates the user. The controller uses the association ID for the STA in the AP to represent this. |
| Service-Type | 6 | 0 | Integer | Indicates the type of service based on the user request or the type of service to be provided. |
| Framed MTU | 12 | 0 | Integer | Indicates the Maximum Transmission Unit (MTU) to be configured for the user, when it is not negotiated by some other means. |
| State | 24 | 0 | Integer | This attribute is sent by the server to the client in an access-challenge message and must be sent unmodified from the client to the server in the new access request message - a reply to that challenge, if any. |

TABLE 9 RADIUS access request attributes (continued)

| Attribute | Attribute ID | Presence | Туре | Description |
|--------------------|--------------|----------|---------|---|
| Vendor-Specific | 26 | С | Integer | Vendor ID: Ruckus:25053 |
| | | | | VSA: Ruckus-WLan-ID (4) |
| | | | | VSA Length: 6 |
| | | | | Reports the associated WLANs ID. Ruckus VSA is received only from Ruckus AP. It is optional for 3rd party APs. |
| Vendor-Specific | 26 | C | Integer | Reports the control plane IP address. Ruckus VSAs are received from Ruckus APs only. It is optional for 3rd party APs. |
| Vendor-Specific | 26 | С | Integer | Vendor ID: Ruckus:25053 VSA: Ruckus-SCG-DBLADE-IP (8) |
| | | | | VSA Length: 6 Reports the data plane IP address. Ruckus VSAs are received from Ruckus APs only. It is optional for 3rd party APs. |
| Vendor-Specific | 26 | C | String | Vendor ID: Ruckus:25053VSA: Ruckus-SSID (3) VSA Length: Variable Reports the associated WLANs SSID in access request and accounting packet. Ruckus VSAs are received from Ruckus APs only. It is optional for 3rd party APs. |
| Vendor-Specific | 26 | C | String | Vendor ID: Ruckus:25053 VSA: Ruckus- Location (5) VSA Length: Variable Reports the device location for this AP. This is a configurable value in the device location setting. Ruckus VSA is received only from Ruckus AP. It is optional for 3rd party APs. |
| Called Station ID | 30 | 0 | Integer | This attribute allows NAS to send the ID (BSSID), which is called by the user. It is MAC of the AP. It supports 2 types of values, namely BSSID:SSID, where BSSID is the MAC address of the WLAN on AP. The second value is AP-MAC:SSID, where AP-MAC is the MAC address of the AP. The letters in the MAC address are in uppercase. For example: 11-22-33-AA-BB-CC:SSID. |
| Calling Station ID | 31 | М | Integer | This attribute allows NAS to send the ID (UE MAC), which indicates as to who is calling this server. The value supported is STA's MAC address where the letters in the MAC address are in uppercase. For example: 11-22-33-AA-BB-CC. |
| NAS-Identifier | 32 | C | Integer | NAS-IP-Address or NAS-Identifier attribute is mandatory in received messages. It supports 3 types of values, namely BSSID (MAC address of the WLAN on AP), AP-MAC (MAC address f AP) and user defined address (maximum length of 62). |

EAP Full Authentication

TABLE 9 RADIUS access request attributes (continued)

| Attribute | Attribute ID | Presence | Туре | Description |
|-----------------------|--------------|----------|---------|--|
| Proxy-State | 33 | 0 | Integer | This attribute is available to be sent by a proxy server (controller) to another server (AAA server) when forwarding an access request, accounting request (start, stop or interim) and must be returned unmodified in the access accept, access reject, access challenge and accounting response. |
| Acct-Session-ID | 44 | М | Integer | This attribute is a unique accounting identity to facilitate easy matching of start, interim and stop records in a log file. The start, interim and stop records for a given session must have the same Acct-Session-ID. |
| NAS-Port-Type | 61 | М | Integer | Indicates the physical port type of NAS, which authenticates the user. |
| Connect-Info | 77 | 0 | Integer | This attribute is sent from the NAS to indicate the nature of the user's connection. |
| EAP Message | 79 | M | Integer | This attribute encapsulates Extensible Authentication Protocol (EAP) packets, which allows NAS to authenticate dial-in users via EAP, without having to understand the EAP protocol (EAP payload, EAP-SIM or EAP-AKA). |
| Message Authenticator | 80 | M | Integer | This attribute is used in signing access requests for preventing spoofing of access requests using CHAP, ARAP or EAP authentication methods. It authenticates this whole RADIUS packet - HMAC-MD5 (Type Identifier Length Request Authenticator Attributes). |
| Chargeable User ID | 89 | M | Integer | This attribute sends a null value during authentication. |

RADIUS Access Accept [EAP Success (MSK)]

The table lists the attribute details of messages sent by AAA to the controller, which is forwarded to the RADIUS client (access point) upon successful service authorization (see the next two messages).

TABLE 10 RADIUS access accept attributes

| Attribute | Attribute ID | Presence | Туре | Description |
|-----------|--------------|----------|---------|--|
| User-Name | 1 | 0 | String | Indicates the name of the user to be authenticated |
| Class | 25 | 0 | Integer | This attribute is sent by the server in access accept and client should include this attribute in accounting request without modification. NOTE Ruckus products acting as clients support up to three RADIUS Class attributes. |

TABLE 10 RADIUS access accept attributes (continued)

| Attribute | Attribute ID | Presence | Туре | Description |
|-------------------|--------------|----------|--------------------------|--|
| ChargeableUser ID | 89 | С | Integer | This attribute is MSISDN or any chargeable user identity returned by the AAA server. This attribute is mandatory for TTG sessions only. |
| Vendor-Specific | 26 | 0 | String | Vendor ID: 3GPP: 10415 |
| | | | | VSA: 3GPP-GPRS-Negotiated-QoS- Profile (5) |
| | | | | VSA Length: Variable |
| | | | | This attribute carries the QoS value from AAA server. QoS from AAA is received from Ruckus defined VSA or from 3GPP defined VSA (3GPP- GPRS-Negotiated-QoS Profile). |
| Vendor-Specific | 26 | 0 | Integer | Vendor ID: WISPr: 14122 |
| | | | | VSA: WISPr-Bandwidth-Max-UP (7) VSA Length: Variable |
| | | | | The attribute contains the maximum uplink value in bits per second. |
| Vendor-Specific | 26 | 0 | Integer | Vendor ID: WISPr: 14122 |
| | | | | VSA: WISPr-Bandwidth-Max-DOWN (8) |
| | | | | VSA Length: Variable |
| | | | | The attribute contains the maximum downlink value in bits per second. |
| Vendor-Specific | 26 | С | Charging characteristics | Vendor ID:Ruckus:25053 |
| | | | | VSA: Ruckus-Charging-Charac (118) |
| | | | | VSA Length: 4 |
| | | | | Charging characteristics value, Octets are encoded according to TS 3GPP 32.215. This attribute carries the charging characteristics value, which is received from the AAA server. |
| Vendor-Specific | 26 | С | String | Vendor ID:Ruckus:25053 |
| | | | | VSA: Ruckus-IMSI (102) |
| | | | | VSA Length: Variable |
| | | | | BCD encoded IMSI of the subscriber. |
| Session-Timeout | 27 | 0 | Integer | This attribute sets the maximum number of seconds of service to be provided to the user before session termination. |
| Idle-Timeout | 28 | 0 | Integer | It sets the maximum number of consecutive seconds of idle connection allowed to the user, before the session gets terminated. |

TABLE 10 RADIUS access accept attributes (continued)

| Attribute | Attribute ID | Presence | Туре | Description |
|-----------------------------|--------------|----------|---------|--|
| Termination-Action | 29 | 0 | Integer | This attribute indicates the action that NAS will take when the specified service completes. |
| Proxy-State | 33 | Μ | Integer | This attribute is available to be sent by a proxy server (controller) to another server (AAA server) when forwarding an access request, accounting request (start, stop or interim) and must be returned unmodified in the access accept, access reject, access challenge and accounting response. |
| Tunnel-Type | 64 | C | Integer | This attribute indicates the tunnel type for the access point. For example, tunnel type 13 is for VLAN. |
| Tunnel-Medium-Type | 65 | C | Integer | This attribute indicates the tunnel medium type for the access point. For example, tunnel type 06 is for IEEE_802. |
| EAP Message | 79 | Μ | Integer | This attribute encapsulates Extensible Authentication Protocol (EAP) packets, which allows NAS to authenticate dial-in users via EAP, without having to understand the EAP protocol (EAP payload, EAP- SIM or EAP-AKA). |
| Message Authenticator | 80 | M | Integer | This attribute is used in signing access requests for preventing spoofing of access requests using CHAP, ARAP or EAP authentication methods. It authenticates this whole RADIUS packet - HMAC-MD5 (Type Identifier Length Request Authenticator Attributes). |
| Tunnel-Private-Group-ID | 81 | С | String | This attribute contains the dynamic VLAN ID as configured in the authentication profile. |
| Accounting-Interim-Interval | 85 | 0 | Integer | Indicates the number of seconds between each interim update for this specific session. If the value is blank, the configured default value is used as the accounting interim interval. |
| Chargeable User ID | 89 | M | Integer | This attribute sends a null value during authentication. |

TABLE 10 RADIUS access accept attributes (continued)

| Attribute | Attribute ID | Presence | Туре | Description |
|-----------------|--------------|----------|-------------------------------|--|
| Vendor-Specific | 26 | С | Integer | Vendor ID:Ruckus:25053 |
| | | | VSA: Ruckus-Acct-Status (126) | |
| | | | | VSA Length: 4 |
| | | | | Acct Stat is true(1) or false(0). The controller sever uses this attribute on the access accept to indicate if the authenticator needs to send the accounting start for the current/specified client. |
| Vendor-Specific | 26 | 0 | Integer | Vendor ID: Microsoft: 311 |
| | | | | VSA: MS-MPPE-Send-Key (16) |
| | | | | VSA Length: Variable |
| | | | | This attribute contains a session key used by Microsoft Point-to- Point Encryption Protocol (MPPE). |
| Vendor-Specific | 26 | 0 | Integer | Vendor ID: Microsoft: 311 |
| | | | | VSA: MS-MPPE-Recv-Key (17) |
| | | | | VSA Length: Variable |
| | | | | This attribute contains a session key used by the Microsoft Point-to Point Encryption Protocol (MPPE). |
| Vendor-Specific | 26 | С | APN-NI | Vendor ID: Ruckus:25053 |
| | | | | VSA: Ruckus-APN-NI (104) |
| | | | | VSA Length: Variable |
| | | | | This attribute carries the APN subscribed by the user. It contains only the network identifier (NI), which is part of the APN. The operator identifier part is stored separately in Ruckus-APN-OI. |
| Vendor-Specific | 26 | С | Integer | Vendor ID: Ruckus:25053 |
| | | | | VSA: Ruckus-Session-Type(125) |
| | | | | VSA Length: 6 |
| | | | | Session type - TTG (2), Local- Breakout(3), Local-Breakout-AP(4) L3GRE (5), L2GRE (6), QinQL3 (7), PMIP (8). The controller server uses this attribute on the access - accept to indicate the forward policy of the specific UE. |

EAP Full Authentication Overview

TABLE 10 RADIUS access accept attributes (continued)

| Attribute | Attribute ID | Presence | Туре | Description |
|------------------------------------|--------------|----------|---------|---|
| Basic-Location-Policy-Rules | 129 | M | String | This attribute provides the basic privacy policy associated to the location information. It is encoded as per RFC 5580. NOTE This attribute is expected from the AAA server in the initial request location delivery method as mentioned in RFC 5580. |
| Extended-Location-Policy- Rules | 130 | M | String | This attribute provides the extended privacy policy for the target whose location is specified.This attribute is sent with the above attribute (basic location policy). It is encoded as per RFC 5580. NOTE This attribute is expected from the AAA server in the initial request location delivery method as mentioned in RFC 5580. |
| Requested-Location-Info | 132 | M | Integer | This attribute is only used in messages sent by the AAA server towards the AP. Using this attribute the AAA server indicates its request for location information. Encoded as per RFC 5580. NOTE This attribute is expected from the AAA server in the initial request location delivery method as mentioned in RFC 5580. |

EAP Full Authentication Overview

This reference guide describes the interface between the controller and the AAA (Authentication, Authorization and Accounting) server. The RADIUS protocol is used for interfacing between Access Points (AP) and controller as well as between the controller and a third party AAA server. The controller acts as a RADIUS proxy for authentication and authorization. This guide also describes the message flow between the controller and AAA for EAP based full authentication, authorization and accounting in the following sections. EAP-SIM is used as EAP message payload type but can be replaced with EAP-AKA without affecting call flows and RADIUS attributes except EAP-Message (79).

The controller supports two different call flows for authentication and authorization:

- A 3GPP standard based solution, where authentication and service authorization are performed separately.
- A proprietary solution where authentication and authorization are combined. This guide lists all the interface messages and RADIUS VSAs
 used between the controller and AAA.

NOTE

This guide does not provide design details of either the AAA server or the controller to handle interface requirements.

NOTE

Refer to AP Roaming Scenarios Overview on page 125 appendix for various scenario cases.

NOTE

Refer to the appendix Use Case Scenarios on page 129 for flow details on NAS IP, accounting session identifier and filter identifier.

EAP - Full Authentication – 3GPP Solution

In this call flow, EAP-SIM authentication is performed first. When the controller (acting as an AAA proxy) receives access accept from the AAA server, a separate access request is sent back to the AAA server to process a service authorization. The figure shows the detailed call flow.

| UE | AP SCG | |
|-----------------------------------|---|-------------------------------------|
| Association request | Ţ | |
| Association Response | | |
| EAP request[ID] | I | |
| EAP response[ID] | Rad Access Reg [EAP response(ID)] | Access Reg [EAP response(ID)] |
| 802.1x EAP Req[SIM-Start,ID Req] | Rad Access Challenge[EAP reg (SIM Start) | Access Challenge[EAP req (SIM Start |
| 802.1x EAP Resp[ID,NONCE] | Rad Access Req [EAP response(Nonce)] Rad | Access Reg [EAP response(Nonce)], |
| 802.1x EAP Req[SIM-Chal, RAND, MA | C] Rad Access Challenge[EAP req (RAND)] | Access Challenge[EAP req (RAND)] |
| 802.1x EAP Resp[ID,NONCE] | | |
| 1 | Rad Access Reg [EAP response(SRES)] Rad | Access Req [EAP response(SRES)] |

FIGURE 2 3GPP based solution sequence diagram

This section covers:

- RADIUS Access Request [ID] on page 32
- RADIUS Access Challenge [EAP Request (SIM Start)] on page 35
- RADIUS Access Request [EAP Response (NONCE_MT) on page 36
- RADIUS Access Challenge [EAP Request (RAND, MAC)] on page 41
- RADIUS Access Request [EAP Response (SRES)] on page 43
- RADIUS Access Accept [EAP Success (MSK)] on page 46
- Authorization Access Request on page 52

• Authorization Access Accept on page 53

RADIUS Access Request [ID]

The table lists the attribute details of the first message sent by the controller to AAA.

TABLE 11 RADIUS access request attributes

| Attribute | Attribute ID | Presence | Туре | Description | |
|-----------------|--------------|----------|---------|---|--|
| User-Name | 1 | М | String | Indicates the name of the user for authentication. | |
| NAS-IP-Address | 4 | C | Integer | This attribute is the IP address of the AP which is serving the station or controller's control IP address, controller's management IP address and user defined value. | |
| NAS-Port | 5 | 0 | Integer | This attribute indicates the physical port number of the NAS which authenticates the user. The controller uses the association ID for the STA in the AP to represent this. | |
| Service-Type | 6 | 0 | Integer | Indicates the type of service, which is based on the user request or the type of service to be provided. | |
| Framed MTU | 12 | 0 | Integer | Indicates the Maximum Transmission Unit (MTU) to be configured for the user, when it is not negotiated by some other means. | |
| Vendor-Specific | 26 | C | Integer | Vendor ID: Ruckus:25053 VSA: Ruckus- WLan-ID (4) VSA Length: 6 Reports the associated WLANs ID. Ruckus VSAs are received from Ruckus APs only. It is optional for 3rd party APs. | |
| Vendor-Specific | 26 | C | Integer | Vendor ID: Ruckus:25053 VSA: Ruckus- SCG-CBLADE-IP (7) VSA Length: 6 Reports the control plane IP address. Ruckus VSAs are received from Ruckus APs only. It is optional for 3rd party APs. | |
| Vendor-Specific | 26 | C | Integer | Vendor ID: Ruckus:25053 VSA: Ruckus- SCG-DBLADE-IP (8) VSA Length: 6 Reports the data plane IP address. Ruckus VSAs are received from Ruckus APs only. It is optional for 3rd party APs. | |
| Vendor-Specific | 26 | C | String | Vendor ID: Ruckus:25053 VSA: Ruckus- SSID (3) VSA Length: Variable Reports the associated WLANs SSID in access request and accounting packet. Ruckus VSAs are received from Ruckus APs only. It is optional for 3rd party APs. � | |
| Vendor-Specific | 26 | C | String | Vendor ID: Ruckus:25053 VSA: Ruckus- Location (5) VSA Length: Variable Reports the device location for this AP. This is a configurable value in the device location setting. Ruckus VSA is received only from Ruckus AP. It is optional for 3rd party APs. | |

TABLE 11 RADIUS access request attributes (continued)

| Attribute | Attribute ID | Presence | Туре | Description | |
|-----------------------|--------------|----------|---------|--|--|
| Called Station ID | 30 | 0 | String | This attribute allows NAS to send the ID (BSSID), which is called by the user. It is MAC of the AP. It supports 2 types of values, namely BSSID:SSID, where BSSID i the MAC address of the WLAN on AP. The second value is AP-MAC:SSID, where AP- MAC is the MAC address of the AP. The letters in the MAC address are in uppercase.For example: 11-22-33-AA-BB- CC:SSID. | |
| Calling Station ID | 31 | Μ | String | Allows NAS to send the ID (UE MAC), which indicates as to who is calling this server. | |
| NAS-Identifier | 32 | С | String | NAS-IP-Address or NAS-Identifier attribute is mandatory in received messages. It supports 3 types of values, namely BSSID (MAC address of the WLAN on AP), AP-MAC (MAC address of AP) and user defined address (maximum length of 62). | |
| Proxy-State | 33 | 0 | Octets | This attribute is available to be sent by a proxy server (controller) to another server (AAA server) when forwarding an access request, accounting request (start, stop or interim) and must be returned unmodified in the access accept, access- reject, access-challenge and accounting response. | |
| Acct-Session-ID | 44 | М | String | This attribute is a unique accounting identity to facilitate easy matching of start, interim and stop records in a log file. The start, interim and stop records for a given session must have the same Acct-Session-ID. | |
| NAS-Port-Type | 61 | М | Integer | Indicates the physical port type of NAS, which authenticates the user. | |
| Connect-Info | 77 | 0 | String | This attribute is sent from the NAS to indicate the nature of the user's connection. | |
| EAP Message | 79 | М | Octets | This attribute encapsulates Extensible Authentication Protocol (EAP) packets, which allows NAS to authenticate dial-in users via EAP, without having to understand the EAP protocol (EAP payload, EAP-SIM or EAP-AKA) | |
| Message Authenticator | 80 | M | Octets | This attribute is used in signing access requests for preventing spoofing of access requests using CHAP, ARAP or EAP authentication methods. It authenticates this whole RADIUS packet - HMAC-MD5 (Type Identifier Length Request Authenticator Attributes). | |
| Chargeable User ID | 89 | М | String | This attribute sends a null value during authentication. | |

EAP - Full Authentication – 3GPP Solution

TABLE 11 RADIUS access request attributes (continued)

| Attribute | Attribute ID | Presence | Туре | Description |
|--------------------------------|--------------|----------|--------|--|
| Operator-Name | 126 | C | String | The attribute identifies the owner of the access network by the AAA server. It is encoded as per RFC 5580. NOTE This attribute is included only if the location delivery method is Out of Band as specified in RFC 5580. |
| Location-Information | 127 | C | Octets | This is a composite attribute, which provides meta data about the location information. It is encoded as per RFC 5580. NOTE This attribute is included only if the location delivery method is Out of Band as specified in RFC 5580. |
| Location-Data | 128 | C | Octets | This attribute contains the actual location information. It is encoded as per RFC 5580. NOTE This attribute is included only if the location delivery method is Out of Band as specified in RFC 5580. |
| Basic-Location-Policy-Rules | 129 | C | Octets | This attribute provides the basic privacy policy associated to the location information. It is encoded as per RFC 5580. NOTE This attribute is included only if the location delivery method is Out of Band as specified in RFC 5580. |
| Extended-Location-Policy-Rules | 130 | c | Octets | This attribute provides the extended privacy policy for the target whose location is specified.This attribute is sent with the above attribute (basic location policy). It is encoded as per RFC 5580. NOTE This attribute is included only if the location delivery method is Out of Band as specified in RFC 5580. |

TABLE 11 RADIUS access request attributes (continued)

| Attribute | Attribute ID | Presence | Туре | Description |
|------------------|--------------|----------|---------|--|
| Location-Capable | 131 | C | Integer | This attribute is sent in RADIUS access request during the authentication phase to indicate the AP's capability for providing the location. Encoded as per RFC 5580. NOTE This attribute is included only if the location delivery method is not Out of Band as specified in RFC 5580. |

RADIUS Access Challenge [EAP Request (SIM Start)]

The table lists the attribute details of the messages sent by the AAA server to the controller and forwarded to the RADIUS client (NAS).

TABLE 12 RADIUS access challenge attributes

| Attribute | Attribute ID | Presence | Туре | Description |
|-----------------------|--------------|----------|--------|--|
| State | 24 | 0 | String | This attribute is sent by the server to the client in an access-challenge message and must be sent unmodified from the client to the server in the new access request message - a reply to that challenge, if any. |
| Proxy-State | 33 | 0 | Octets | This attribute is available to be sent by a proxy server (controller) to another server (AAA server) when forwarding an access request, accounting request (start, stop or interim) and must be returned unmodified in the access accept, access-reject, access-challenge and accounting response. |
| EAP Message | 79 | M | Octets | This attribute encapsulates Extensible Authentication Protocol (EAP) packets, which allows NAS to authenticate dial-in users via EAP, without having to understand the EAP protocol (EAP payload, EAP- SIM or EAP-AKA). |
| Message Authenticator | 80 | M | String | This attribute is used for signing access request for preventing spoofing of access request using CHAP, ARAP or EAP authentication methods. It authenticates this whole RADIUS packet - HMAC-MD5 (Type Identifier Length Request Authenticator Attributes). |
| Chargeable User ID | 89 | 0 | Octets | This attribute sends a null value during authentication. |

EAP - Full Authentication – 3GPP Solution

TABLE 12 RADIUS access challenge attributes (continued)

| Attribute | Attribute ID | Presence | Туре | Description |
|------------------------------------|--------------|----------|---------|--|
| Basic-Location-Policy-Rules | 129 | C | Octets | This attribute provides the basic privacy policy associated to the location information. It is encoded as per RFC 5580. NOTE This attribute is expected from the AAA server in the initial request location delivery method as mentioned in RFC 5580. |
| Extended-Location-Policy- Rules | 130 | C | Octets | This attribute provides the extended privacy policy for the target whose location is specified.This attribute is sent with the above attribute (basic location policy). It is encoded as per RFC 5580. NOTE This attribute is expected from the AAA server in the initial request location delivery method as mentioned in RFC 5580. |
| Requested-Location-Info | 132 | M | Integer | This attribute is only used in messages sent by the AAA server towards the AP. Using this attribute the AAA server indicates its request for location information. Encoded as per RFC 5580. NOTE This attribute is expected from the AAA server in the initial request location delivery method mentioned in RFC 5580. |

RADIUS Access Request [EAP Response (NONCE_MT)

The table lists the attribute details for messages sent by the controller to the AAA server (response received from UE).

TABLE 13 RADIUS access request attributes

| Attribute | Attribute ID | Presence | Туре | Description |
|-----------|--------------|----------|--------|--|
| User-Name | 1 | Μ | String | Indicates the name of the user for authentication. |

| Attribute | Attribute ID | Presence | Туре | Description |
|-----------------|--------------|----------|---------|--|
| User-Password | 2 | C | String | This attribute indicates the password of the user to be authenticated. It is mandatory for PAP authentication. |
| CHAP-Password | 3 | C | String | This attribute indicates the value provided by a CHAP user in response to the access-challenge. It is mandatory for CHAP authentication. |
| NAS-IP-Address | 4 | C | Integer | This attribute is the IP address of the AP which is serving the station or controller's control IP address, controller's management IP address and user defined value. |
| NAS-Port | 5 | 0 | Integer | This attribute indicates the physical port number of the NAS which authenticates the user. The controller uses the association ID for the STA in the AP to represent this. |
| Service-Type | 6 | 0 | Integer | Indicates the type of service based on the user request or the type of service to be provided. |
| Framed MTU | 12 | 0 | Integer | Indicates the Maximum Transmission Unit (MTU) to be configured for the user, when it is not negotiated by some other means. |
| State | 24 | 0 | String | This attribute is sent by the server to the client in an access-challenge message and must be sent unmodified from the client to the server in the new access request message - a reply to that challenge, if any. |
| Vendor-Specific | 26 | C | Integer | Vendor ID: Ruckus:25053 VSA: Ruckus-SCG-CBLADE- IP (7) VSA Length: 6 Reports the control plane IP address. Ruckus VSAs are received from Ruckus APs only. It is optional for 3rd party APs. |

EAP Full Authentication

EAP - Full Authentication – 3GPP Solution

| Attribute | Attribute ID | Presence | Туре | Description |
|--------------------|--------------|----------|---------|---|
| Vendor-Specific | 26 | C | Integer | Vendor ID: Ruckus:25053 VSA: Ruckus-SCG-DBLADE- IP (8) VSA Length: 6 Reports the data plane IP address. Ruckus VSAs are received from Ruckus APs only. It is optional for 3rd party APs. |
| Vendor-Specific | 26 | c | Integer | Vendor ID: Ruckus:25053 VSA: Ruckus-Location(5) VSA Length: Variable Reports the device location for this AP. This is a configurable value in the device location setting. Ruckus VSA is received only from Ruckus AP. It is optional for 3rd party APs. |
| Vendor-Specific | 26 | C | String | Vendor ID: Ruckus:25053 VSA: Ruckus-SSID (3) VSA Length: Variable Reports the associated WLANs SSID in access request and accounting packet. Ruckus VSAs are received from Ruckus APs only. It is optional for 3rd party APs. |
| Called Station ID | 30 | 0 | String | This attribute allows NAS to send the ID (BSSID), which is called by the user. It is MAC of the AP. It supports 2 types of values, namely BSSID:SSID, where BSSID is the MAC address of the WLAN on AP. The second value is AP- MAC:SSID, where AP-MAC is the MAC address of the AP. The letters in the MAC address are in uppercase.For example: 11-22-33-AA-BB-CC:SSID. |
| Calling Station ID | 31 | М | String | Allows NAS to send the ID (UE MAC), which indicates as to who is calling this server. |
| NAS-Identifier | 32 | C | String | NAS-IP-Address or NAS- Identifier attribute is mandatory in received messages. It supports 3 types of values, namely BSSID (MAC address of the WLAN on AP), AP-MAC (MAC address of AP) and user defined address (maximum length of 62). |

| Attribute | Attribute ID | Presence | Туре | Description |
|-----------------------|--------------|----------|---------|--|
| Proxy-State | 33 | 0 | Octets | This attribute is available to be sent by a proxy server (controller) to another server (AAA server) when forwarding an access request, accounting request (start, stop or interim) and must be returned unmodified in the access accept, access- reject, access-challenge and accounting response. |
| Acct-Session-ID | 44 | М | String | This attribute is a unique accounting identity to facilitate easy matching of start, interim and stop records in a log file. The start, interim and stop records for a given session must have the same Acct- Session-ID. |
| NAS-Port-Type | 61 | Μ | Integer | Indicates the physical port type of NAS, which authenticates the user. |
| Connect-Info | 77 | 0 | String | This attribute is sent from the NAS to indicate the nature of the user's connection. |
| EAP Message | 79 | м | Octets | This attribute encapsulates Extensible Authentication Protocol (EAP) packets, which allows NAS to authenticate dial-in users via EAP, without having to understand the EAP protocol (EAP payload, EAP-SIM or EAP-AKA). |
| Message Authenticator | 80 | М | Octets | This attribute is used in signing access requests for preventing spoofing of access requests using CHAP, ARAP or EAP authentication methods. It authenticates this whole RADIUS packet - HMAC- MD5 (Type Identifier Length Request Authenticator Attributes). |
| Chargeable User ID | 89 | М | String | This attribute sends a null value during authentication. |

EAP Full Authentication

EAP - Full Authentication – 3GPP Solution

| Attribute | Attribute ID | Presence | Туре | Description |
|----------------------|--------------|----------|--------|--|
| Operator-Name | 126 | C | String | The attribute identifies the owner of the access network by the AAA server. It is encoded as per RFC 5580. NOTE This attribute is included only if the operator name is in the initial request, as specified in RFC 5580. |
| Location-Information | 127 | C | Octets | This is a composite attribute, which provides meta data about the location information. It is encoded as per RFC 5580. NOTE This attribute is included only if the location information is the initial request, as specified in RFC 5580. |
| Location-Data | 128 | C | Octets | This attribute contains the actual location information. It is encoded as per RFC 5580. NOTE This attribute is included only if it is in the initial request as specified in RFC 5580. |

TABLE 13 RADIUS access request attributes (continued)

| Attribute | Attribute ID | Presence | Туре | Description |
|--------------------------------|--------------|----------|--------|---|
| Basic-Location-Policy-Rules | 129 | C | Octets | This attribute provides the basic privacy policy associated to the location information. It is encoded as per RFC 5580. NOTE This attribute is included only if it is in the initial request as specified in RFC 5580. |
| Extended-Location-Policy-Rules | 130 | C | Octets | This attribute provides the extended privacy policy for the target whose location is specified.This attribute is sent with the above attribute (basic location policy). It is encoded as per RFC 5580. NOTE This attribute is included only if it is in the initial request as specified in RFC 5580. |

RADIUS Access Challenge [EAP Request (RAND, MAC)]

The table lists the attribute details for messages sent by the AAA server to the controller and forwarded to the RADIUS client NAS.

TABLE 14 RADIUS access challenge attributes

| Attribute | Attribute ID | Presence | Туре | Description |
|-------------|--------------|----------|--------|---|
| State | 24 | 0 | String | This attribute is sent by the server to the client in an access-challenge message and must be sent unmodified from the client to the server in the new access request message - a reply to that challenge, if any. |
| Proxy-State | 33 | 0 | Octets | This attribute is available to be sent by a proxy server (controller) to another server (AAA server) when forwarding an access request, accounting request (start, stop or interim) and <u>must</u> be returned unmodified in the access accept, access-reject, access-challenge and accounting response. |

EAP Full Authentication

EAP - Full Authentication – 3GPP Solution

TABLE 14 RADIUS access challenge attributes (continued)

| Attribute | Attribute ID | Presence | Туре | Description |
|--------------------------------|--------------|----------|--------|--|
| EAP Message | 79 | M | Octets | This attribute encapsulates Extensible Authentication Protocol (EAP) packets, which allows NAS to authenticate dial-in users via EAP, without having to understand the EAP protocol (EAP payload EAP-SIM or EAP-AKA). |
| Message Authenticator | 80 | Μ | Octets | This attribute is used in signing access requests for preventing spoofing of access requests using CHAP, ARAP or EAP authentication methods. It authenticates this whole RADIUS packet - HMAC-MD5 (Type Identifier Length Request Authenticator Attributes). |
| Location-Information | 127 | C | Octets | This is a composite attribute, which provides meta data about the location information. It is encoded as per RFC 5580. NOTE This attribute is included only if the location information is the initial request, as specified in RFC 5580. |
| Location-Data | 128 | C | Octets | This attribute contains the actual location information. It is encoded as per RFC 5580. NOTE This attribute is included only if it is in the initial request as specified in RFC 5580. |
| Basic-Location-Policy-Rules | 129 | C | Octets | This attribute provides the basic privacy policy associated to the location information. It is encoded as per RFC 5580. NOTE This attribute is included only if it is in the initial request as specified in RFC 5580. |
| Extended-Location-Policy-Rules | 130 | C | Octets | This attribute provides the extended privacy policy for the target whose location is specified.This attribute is sent with the above attribute (basic location policy). It is encoded as per RFC 5580. NOTE This attribute is included only if it is in the initial request as specified in RFC 5580. |

RADIUS Access Request [EAP Response (SRES)]

The table lists the attribute details for messages sent by controller to AAA.

TABLE 15 RADIUS access accept messages

| Attribute | Attribute ID | Presence | Туре | Description |
|-----------------|--------------|----------|---------|---|
| User-Name | 1 | М | String | Indicates the name of the user for authentication. |
| User-Password | 2 | С | String | This attribute indicates the password of the user to be authenticated. It is mandatory for PAP authentication. |
| CHAP-Password | 3 | C | String | This attribute indicates the value provided by a CHAP user in response to the access- challenge. It is mandatory for CHAP authentication. |
| NAS-IP-Address | 4 | C | Integer | This attribute is the IP address of the AP which is serving the station or controller's control IP address, controller's management IP address and user defined value. |
| NAS-Port | 5 | 0 | Integer | This attribute indicates the physical port number of the NAS which authenticates the user. The controller uses the association ID for the STA in the AP to represent this. |
| Service-Type | 6 | 0 | Integer | Indicates the type of service based on the user request or the type of service to be provided. |
| Framed MTU | 12 | 0 | Integer | Indicates the Maximum Transmission Unit (MTU) to be configured for the user, when it is not negotiated by some other means. |
| State | 24 | 0 | String | This attribute is sent by the server to the client in an access- challenge message and must be sent unmodified from the client to the server in the new access request message - a reply to that challenge, if any. |
| Vendor-Specific | 26 | C | Integer | Vendor ID: Ruckus:25053. VSA: Ruckus-SCG-CBLADE-IP (7) VSA Length: 6 Reports the control plane IP address. Ruckus VSAs are received from Ruckus APs only. It is optional for 3rd party APs. |

EAP Full Authentication

EAP - Full Authentication – 3GPP Solution

TABLE 15 RADIUS access accept messages (continued)

| Attribute | Attribute ID | Presence | Туре | Description |
|--------------------|--------------|----------|---------|---|
| Vendor-Specific | 26 | c | Integer | Vendor ID: Ruckus:25053. VSA: Ruckus-SCG-DBLADE-IP (8) VSA Length. Reports the data plane IP address. Note: Ruckus VSAs are received from Ruckus APs only. It is optional for 3rd party APs. |
| Vendor-Specific | 26 | C | String | Vendor ID: Ruckus:25053. VSA: Ruckus-Location (5) VSA Length: Variable. Reports the device location for this AP. This is a configurable value in the device location setting. Ruckus VSA is received only from Ruckus AP. It is optional for 3rd party APs. |
| Vendor-Specific | 26 | C | String | Vendor ID: Ruckus:25053. VSA: Ruckus-SSID (3) VSA Length: Variable. Reports the associated WLANs SSID in access request and accounting packet. Note: Ruckus VSAs are received from Ruckus APs only. It is optional for 3rd party APs. |
| Calling Station ID | 30 | O | String | Allows NAS to send the ID (BSSID), which is called by the user. It is MAC of the AP. |
| Calling Station ID | 31 | Μ | String | Allows NAS to send the ID (UE MAC), which indicates as to who is calling this server. |
| NAS-Identifier | 32 | c | String | NAS-IP-Address or NAS- Identifier attribute is mandatory in received messages. It supports 3 types of values, namely BSSID (MAC address of the WLAN on AP), AP-MAC (MAC address of AP) and user defined address (maximum length of 62). |
| Proxy-State | 33 | 0 | Octets | This attribute is available to be sent by a proxy server (controller) to another server (AAA server) when forwarding an access request, accounting request (start, stop or interim) and must be returned unmodified in the access accept, access-reject, access- challenge and accounting response. |
| Acct-Session-ID | 44 | М | String | This attribute is a unique accounting identity to facilitate easy matching of start, interim and stop records in a log file. The start, interim and stop records for a given session must have the same Acct-Session-ID. |

TABLE 15 RADIUS access accept messages (continued)

| Attribute | Attribute ID | Presence | Туре | Description |
|-----------------------|--------------|----------|---------|--|
| NAS-Port-Type | 61 | М | Integer | Indicates the physical port type of NAS, which authenticates the user. |
| Connect-Info | 77 | 0 | String | This attribute is sent from the NAS to indicate the nature of the user's connection. |
| EAP Message | 79 | Μ | Octets | This attribute encapsulates Extensible Authentication Protocol (EAP) packets, which allows NAS to authenticate dial- in users via EAP, without having to understand the EAP protocol (EAP payload, EAP-SIM or EAP- AKA). |
| Message Authenticator | 80 | Μ | Octets | This attribute is used in signing access requests for preventing spoofing of access requests using CHAP, ARAP or EAP authentication methods. It authenticates this whole RADIUS packet - HMAC-MD5 (Type Identifier Length Request Authenticator Attributes). |
| Chargeable User ID | 89 | Μ | String | This attribute sends a null value during authentication. |
| Location-Information | 127 | C | Octets | This is a composite attribute, which provides meta data about the location information. It is encoded as per RFC 5580. NOTE This attribute is included only if the location information is in the initial request, as specified in RFC 5580. |
| Location-Data | 128 | C | Octets | This attribute contains the actual location information. It is encoded as per RFC 5580. NOTE This attribute is included only if the location data is in the initial request as specified in RFC 5580. |

EAP Full Authentication

EAP - Full Authentication – 3GPP Solution

TABLE 15 RADIUS access accept messages (continued)

| Attribute | Attribute ID | Presence | Туре | Description |
|--------------------------------|--------------|----------|--------|---|
| Basic-Location-Policy-Rules | 129 | C | Octets | This attribute provides the basic privacy policy associated to the location information. It is encoded as per RFC 5580. NOTE This attribute is included only if this attribute is in the initial request as specified in RFC 5580. |
| Extended-Location-Policy-Rules | 130 | C | Octets | This attribute provides the extended privacy policy for the target whose location is specified.This attribute is sent with the above attribute (basic location policy). It is encoded as per RFC 5580. NOTE This attribute is included only if this attribute is in the initial request as specified in RFC 5580. |

RADIUS Access Accept [EAP Success (MSK)]

The table lists the attribute details for message sent by the AAA to the controller, which are forwarded to the RADIUS client (access point) upon successful service authorization (see the next two messages).

TABLE 16 RADIUS access request messages

| Attribute | Attribute ID | Presence | Туре | Description |
|-----------|--------------|----------|--------|---|
| User-Name | 1 | Μ | String | Indicates the name of the user for authentication. |
| Class | 25 | 0 | String | This attribute is sent by the server in access accept and the client should include this attribute in the accounting request without modification. It includes all the accounting packets (start/interim/stop) without any changes. |

| Attribute | Attribute ID | Presence | Туре | Description |
|-----------------|--------------|----------|---------|---|
| Vendor-Specific | 26 | 0 | Integer | Vendor ID: WISPr: 14122. VSA: WISPr-Bandwidth Max-UP (7) VSA Length Variable. The attribute contains the maximum uplink value in bits per second |
| Vendor-Specific | 26 | 0 | Integer | Vendor ID: WISPr: 14122. VSA: WISPr-Bandwidth- Max-DOWN (8). VSA Length: Variable. The attribute contains the maximum downlink value in bits per second |
| Vendor-Specific | 26 | M | Integer | Vendor ID: Microsoft 311. VSA: MS-MPPE-Send- Key (16). VSA Length: Variable. This attribute contains a session key used by Microsoft Point-to-Poin Encryption Protocol (MPPE). |
| Vendor-Specific | 26 | M | Integer | Vendor ID: Microsoft 311. VSA: MS-MPPE-Recv- Key (17). VSA Length: Variable. This attribute contains session key used by the Microsoft Point-to-Poin Encryption Protocol (MPPE). |
| Vendor-Specific | 26 | C | String | Vendor ID: Ruckus: 25053. VSA: Ruckus-IMSI (102) VSA Length: Variable. BCD encoded IMSI of the subscriber. |

EAP - Full Authentication – 3GPP Solution

| Attribute | Attribute ID | Presence | Туре | Description |
|--------------------|--------------|----------|---------|--|
| Vendor-Specific | 26 | C | Integer | Vendor ID: Ruckus: 25053. VSA: Ruckus-Session- Type (125). VSA Length: 6. Session Type - TTG (2), Local-Breakout(3), Local-Breakout-AP(4), L3oGRE (5), L2oGRE (6), QinQL3 (7), PMIP (8). The controller server uses this attribute on the access -accept to indicate the forward policy of the specific UE. |
| Vendor-Specific | 26 | C | Integer | Vendor ID: Ruckus: 25053. VSA: Ruckus-Acct-Status (126). VSA Length: 6. Acct Stat is true(1) or false(0). The controller server uses this attribute on the access accept to indicate if the authenticator needs to send the accounting start for the current/ specified client. |
| Session-Timeout | 27 | 0 | Integer | This attribute sets the maximum number of seconds of service to be provided to the user before termination of the session. |
| Idle-Timeout | 28 | 0 | Integer | It sets the maximum number of consecutive seconds of idle connection allowed to the user before termination of the session. |
| Termination-Action | 29 | 0 | Integer | Indicates the action that NAS will take when the specified service is completed. |

| Attribute | Attribute ID | Presence | Туре | Description |
|-------------------------|--------------|----------|---------|---|
| Proxy-State | 33 | 0 | Octets | This attribute is available to be sent by a proxy server (controller) to another server (AAA server) when forwarding an access request, accounting request (start, stop or interim) and must be returned unmodified in the access accept, access reject, access challenge and accounting response. |
| Tunnel-Type | 64 | С | Integer | This attribute indicates the tunnel type for the access point. For example, tunnel type 13 is for VLAN. |
| Tunnel-Medium-Type | 65 | С | Integer | This attribute indicates the tunnel medium type for the access point. For example, tunnel type 06 is for IEEE_802. |
| EAP Message | 79 | М | Octets | This attribute encapsulates Extensible Authentication Protocol (EAP) packets, which allows NAS to authenticate dial-in users via EAP, without having to understand the EAP protocol (EAP payload, EAP-SIM or EAP-AKA). |
| Message Authenticator | 80 | M | Octets | This attribute is used in signing access requests for preventing spoofing of access requests using CHAP, ARAP or EAP authentication methods. It authenticates this whole RADIUS packet - HMAC-MD5 (Type Identifier Length Request Authenticator Attributes). |
| Tunnel-Private-Group-ID | 81 | C | String | This attribute contains the dynamic VLAN ID as configured in the authentication profile. |

EAP Full Authentication

EAP - Full Authentication – 3GPP Solution

| Attribute | Attribute ID | Presence | Туре | Description |
|-----------------------------|--------------|----------|---------|--|
| Accounting-Interim-Interval | 85 | 0 | Integer | Indicates the number of seconds between each interim update for this specific session. If the value is blank, the configured default value is used as the accounting interim interval. |
| Chargeable User ID | 89 | C | Integer | This attribute is MSISDN or any chargeable user identity returned by the AAA server. This attribute is mandatory for TTG sessions only. |
| Basic-Location-Policy-Rules | 129 | С | Octets | This attribute provides the basic privacy policy associated to the location information. It is encoded as per RFC 5580. |
| | | | | NOTE This attribute is expected from the AAA server if the location delivery method is accounting request as specified in RFC 5580. |

| Attribute | Attribute ID | Presence | Туре | Description |
|--------------------------------|--------------|----------|---------|---|
| Extended-Location-Policy-Rules | 130 | M | String | This attribute provides the extended privacy policy for the target whose location is specified and is sent with the above attribute (basic location policy). It is encoded as per RFC 5580. |
| | | | | NOTE This attribute is expected from the AAA server if the location delivery method is accounting request as specified in RFC 5580. |
| Requested-Location-Info | 132 | M | Integer | This attribute is only used in messages sent by the AAA server towards the AP. Using this attribute the AAA server indicates its request for location information. Encoded as per RFC 5580. |
| | | | | NOTE This attribute is expected from the AAA server if the location delivery method is accounting request as specified in RFC 5580. |

Authorization Access Request

The authorization procedure starts after successful authentication only. Messages are initiated from the controller. The table lists the attribute details for messages sent by the controller to the AAA server.

TABLE 17 Authorisation Access request attributes

| Attribute | Attribute ID | Presence | Туре | Description |
|--------------------|--------------|----------|---------|--|
| User-Name | 1 | М | String | Indicates the name of the user to be authenticated. |
| Vendor-Specific | 26 | C | Integer | Vendor ID: Ruckus VSA: 25053 VSA: Ruckus-SGSN-Number(124) VSA Length: Variable. AAA uses this attribute to populate the MAP update GPRS location. E.164 address of SGSN (controller). Ruckus VSAs are received from Ruckus APs only. It is optional for 3rd party APs. |
| Vendor-Specific | 26 | c | String | Vendor ID: Ruckus:25053 VSA: Ruckus-SSID (3) VSA Length: Variable. Reports the associated WLANS SSID in access request and accounting packet. Ruckus VSAs are received from Ruckus APs only. It is optional for 3rd party APs. |
| Vendor-Specific | 26 | C | String | Vendor ID: Ruckus:25053 VSA: Ruckus-Location (5) VSA Length: Variable. Reports the device location for this AP. This is a configurable value in the device location setting. Ruckus VSA is received only from Ruckus AP. It is optional for 3rd party APs. |
| NAS-Identifier | 32 | C | Integer | NAS-IP-Address or NAS-Identifier attribute is mandatory in received messages. It supports 3 types of values, namely BSSID (MAC address of the WLAN on AP), AP-MAC (MAC address of AP) and user defined address (maximum length of 62). |
| Proxy-State | 33 | 0 | Octets | This attribute is available to be sent by a proxy server (controller) to another server (AAA server) when forwarding an access request, accounting request (start, stop or interim) and must be returned unmodified in the access accept, access reject, access challenge and accounting response. |
| Chargeable User ID | 89 | М | String | This attribute sends a null value during authentication. |

Authorization Access Accept

The authorization procedure starts only after successful authorization, where messages are sent by AAA to the controller. Information received from AAA is used in setting the GTP tunnel towards the GGSN (APN, QoS and Charging Characteristics).

The table lists the attribute details for messages sent by the AAA server to the controller.

TABLE 18 Authorization access accept attributes

| Attribute | Attribute ID | Presence | Туре | Description |
|-----------------|--------------|----------|--------------------------|--|
| User-Name | 1 | 0 | String | Indicates the name of the user for authentication. |
| Vendor-Specific | 26 | O | Integer | Vendor ID: WISPr: 14122 VSA: WISPr-Bandwidth-Max-UP (7) VSA Length: Variable. The attribute contains the maximum uplink value in bits per second. |
| Vendor-Specific | 26 | 0 | Integer | Vendor ID: WISPr: 14122 VSA: WISPr-Bandwidth-Max-DOWN (8) VSA Length: Variable. The attribute contains the maximum downlink value in bits per second. |
| Vendor-Specific | 26 | 0 | APN-NI | Vendor ID: Ruckus: 25053 VSA: Ruckus-APN-NI(104) VSA Length: Variable. This attribute carries the APN subscribed by the user. It contains only the network identifier (NI), which is part of the APN. The operator identifier part is stored separately in Ruckus-APN-OI. |
| Vendor-Specific | 26 | 0 | String | Vendor ID: 3GPP: 10415 VSA:3GPP- GPRS-Negotiated-QoS-Profile (5) VSA Length: Variable. This attribute carries the QoS value from AAA server. QoS from AAA is received from Ruckus defined VSA or from 3GPP defined VSA (3GPP-GPRS- Negotiated-QoS Profile). |
| Vendor-Specific | 26 | 0 | Charging characteristics | Vendor ID: Ruckus: 25053 VSA: Ruckus-Charging-Charac (118) VSA Length: 4 Charging characteristics value, octets are encoded according to TS 3GPP 32.215. This attribute carries the charging characteristics value, which is received from the AAA server. |
| Session-Timeout | 27 | 0 | Integer | This attribute de-authenticates the UE when the session time expires. |
| Proxy-State | 33 | 0 | Octets | This attribute is available to be sent by a proxy server (controller) to another server (AAA server) when forwarding an access request, accounting request (start, stop or interim) and must be returned unmodified in the access accept, access reject, access challenge and accounting response. |

TABLE 18 Authorization access accept attributes (continued)

| Attribute | Attribute ID | Presence | Туре | Description |
|-----------------------------|--------------|----------|---------|---|
| Accounting-Interim-Interval | 85 | 0 | Integer | Indicates the number of seconds between each interim update for this specific session. If the value is blank, the configured default value is used as the accounting interim interval. |
| Chargeable User ID | 89 | C | String | This attribute is MSISDN or any chargeable user identity returned by the AAA server. This attribute is mandatory for TTG sessions only. |

RADIUS Access Reject

The table lists the attribute details of access reject messages (failure scenarios) sent by the AAA in case of unsuccessful authentication or authorization. The controller can also initiate access reject towards NAS, based on certain use cases.

TABLE 19 RADIUS access reject attributes

| Attribute | Attribute ID | Presence | Туре | Description |
|-----------------------|--------------|----------|---------|---|
| Reply-Message | 18 | 0 | Integer | Indicates the text, which could be displayed to the user. |
| EAP Message | 79 | C | Octets | This attribute encapsulates Extensible Authentication Protocol (EAP) packets, which allows NAS to authenticate dial-in users via EAP, without having to understand the EAP protocol (EAP payload, EAP-SIM or EAP-AKA). |
| Message Authenticator | 80 | C | Octets | This attribute is used for signing access requests for preventing spoofing of access requests using CHAP, ARAP or EAP authentication methods. It authenticates this whole RADIUS packet - HMAC-MD5 (Type Identifier Length Request Authenticator Attributes). This attribute is available only for EAP failures. |

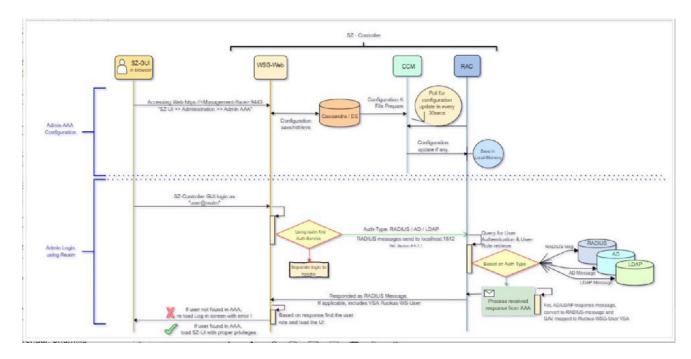
Configuring Controller with AAA Servers

| • | Configuring SZ Admin with AAA Server Overview | . 55 |
|---|--|------|
| • | Configuring SZ Admin with AAA Servers | 56 |
| • | Configuring SZ Admin with AAA Server Authentication Response | . 56 |

Configuring SZ Admin with AAA Server Overview

SZ Admin Login is authenticated over non secure RADIUS interface accessing external AAA; With this feature, by proposed Radsec usage, RADIUS interface will be secured; As SZ-Controller already has capability to provide secure interface where Radius process use TLS to communicate AAA, and this feature will be extending the use-case to have SZ Admin authenticated via Radsec.

FIGURE 3 Call Flow



This section covers:

- Configuring SZ Admin with AAA Servers on page 56
- Configuring SZ Admin with AAA Server Authentication Response on page 56

Configuring SZ Admin with AAA Servers

The table lists the attribute details of messages sent by the controller to the AAA Servers.

TABLE 20 AAA Server access request attributes

| Attribute | Attribute ID | Presence | Туре | Description |
|--------------------------|--------------|----------|---------|---|
| User-Name | 1 | М | String | Indicates the name of the user for authentication. |
| User-Password | 2 | C | String | This attribute indicates the password of the user to be authenticated. It is mandatory for PAP authentication. |
| Ruckus-Wlan-ID | | | | This attribute reports the associated WLANS ID. Ruckus VSA is received only from Ruckus AP. |
| | | | | NOTE It is optional for 3rd party APs. |
| NAS-IP-Address | 4 | C | Integer | This attribute is the IP address of the AP which is serving the station or controller' control IP address, controller's management IP address and user defined value. |
| NAS-Port | 5 | 0 | Integer | This attribute indicates the physical port number of the NAS which authenticates the user. The controller uses the association ID for the STA in the AP to represent this. |
| | 30 | 0 | String | |
| Calling Station ID | 31 | М | String | Allows NAS to send the ID (Controller MAC), which indicates as to who is calling this server. |
| NAS-Port-Type | 61 | М | Integer | Indicates the physical port type of NAS, which authenticates the user. |
| Ruckus-WSG-Authorization | 15 | 0 | Integer | The VSA differentiates whether the Access-Request is for 2FA authentication or full authentication .In-case of 2FA, this attribute value will be 1; For Full Authentication, Access-Request will not carry this VSA. |

Configuring SZ Admin with AAA Server Authentication Response

The table lists the attribute details of messages sent by the controller to the AAA Servers.

TABLE 21 AAA Server access request attributes

| Attribute | Attribute ID | Presence | Туре | Description |
|-----------------|--------------|----------|---------|---|
| Session-Timeout | 27 | 0 | Integer | This attribute de-authenticates the UE when the session time expires. |

Configuring Controller with AAA Servers

Configuring SZ Admin with AAA Server Authentication Response

TABLE 21 AAA Server access request attributes (continued)

| Attribute | Attribute ID | Presence | Туре | Description |
|-----------------|--------------|----------|---------|--|
| Idle-Timeout | 28 | 0 | Integer | This attribute sets the maximum number of consecutive seconds of idle connection allowed to the user before termination of the session. |
| Vendor-Specific | 26 | 0 | Integer | Vendor ID: Ruckus: 25053 Vendor Type: 7 VSA: Ruckus-WSG-User VSA Length: Variable This attribute carries the configured User- Group for Admin Authentication/ Authorization. |

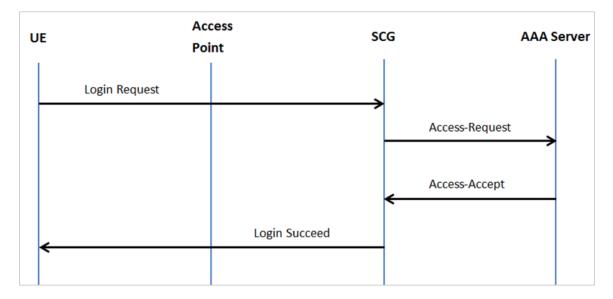
| • | Hotspot (WISPr) Authentication and Accounting Overview | 59 |
|---|--|------|
| • | Hotspot (WISPr) Authentication Request | |
| • | Hotspot (WISPr) Authentication Response | |
| • | Hotspot (WISPr) Accounting Request [Start] | |
| • | Hotspot (WISPr) Accounting Request [Stop/Interim] | 70 |
| • | Hotspot (WISPr) Accounting Response | . 75 |

Hotspot (WISPr) Authentication and Accounting Overview

Hotspot (WISPr) authentication starts after a user has entered his or her logon credentials (user name and password) on the subscriber portal logon page. After this, the northbound portal interface initiates an access request message to process a service authorization.

Additional parameters can be provided by the AAA server in the access accept message. These parameters define the limitations and behavior of a specific user, such as session timeout, grace period and idle timeout. The figure below shows the detailed call flow.

FIGURE 4 Hotspot (WISPr) call flow



This section covers:

- Hotspot (WISPr) Authentication Request on page 60
- Hotspot (WISPr) Authentication Response on page 65
- Hotspot (WISPr) Accounting Request [Start] on page 67

Hotspot (WISPr) Authentication Request

The table lists the attribute details of messages sent by the controller to Hotspot (WISPr).

| Attribute | Attribute ID | Presence | Туре | Description |
|-------------------|--------------|----------|------------|---|
| User-Name | 1 | М | String | This attribute is the logon user name. |
| User-Password | 2 | C | String | This attribute indicates the password of the user to be authenticated. This attribute is mandatory for PAP authentication |
| CHAP-Password | 3 | C | String | Indicates the value provided by a CHAP user in response to the access-challenge. It is mandatory for CHAP authentication. |
| NAS-IP-Address | 4 | C | IP Address | This attribute contains the controller management IP address. |
| Service-Type | 6 | 0 | Integer | This attribute has the value 1 (login). |
| Framed-IP-Address | 8 | 0 | IP Address | This attribute is STA's IP address. |
| Framed MTU | 12 | 0 | Integer | Indicates the Maximum Transmission Unit (MTU) to be configured for the user, when it is not negotiated by some other means. NOTE The attribute will not be available if the MTU size is set to auto in the WLAN configuration page of the controller Web interface. |
| Vendor-Specific | 26 | 0 | Integer | Vendor: WISPr Vendor ID: 14122 VSA ID: 1 VSA: WISPr-Location-ID VSA Length: Variable This attribute is a configurable value in the hotspot (WISPr) user interface. |

Hotspot (WISPr) Authentication Request

| Attribute | Attribute ID | Presence | Туре | Description |
|-----------------|--------------|----------|---------|---|
| Vendor-Specific | 26 | 0 | Integer | Vendor: WISPr |
| | | | | Vendor ID: 14122 |
| | | | | VSA ID: 2 |
| | | | | VSA: WISPr-Location-Name |
| | | | | VSA Length: Variable |
| | | | | This attribute is a configurable value in the hotspot (WISPr) user interface. |
| Vendor-Specific | 26 | 0 | Integer | Vendor: WISPr |
| | | | | Vendor ID: 14122 |
| | | | | VSA ID: 3 |
| | | | | VSA: WISPr-Logoff-URL |
| | | | | VSA Length: Variable |
| | | | | This attribute indicates the hotspot (WISPr) service logout URL. |
| Vendor-Specific | 26 | 0 | String | Vendor ID: Ruckus |
| | | | | Vendor Type: 3 |
| | | | | VSA: Ruckus-Client-Host-name |
| | | | | VSA Length: 138 |
| | | | | This attribute reports the configured client host name |
| Vendor-Specific | 26 | 0 | String | Vendor ID: Ruckus |
| | | | | Vendor Type: 3 |
| | | | | VSA: Ruckus-Client-Os-Type |
| | | | | VSA ID: 139 |
| | | | | This attribute reports the Client OS Type. |
| Vendor-Specific | 26 | 0 | String | Vendor ID: Ruckus |
| | | | | Vendor Type: 3 |
| | | | | VSA:Ruckus-Client-Os-Class |
| | | | | VSA Length: Variable |
| | | | | This attribute reports the client OS class. |
| Vendor-Specific | 26 | 0 | String | Vendor ID: WISPr: 25053 |
| | | | | Vendor Type: 3 |
| | | | | VSA: Ruckus-SSID (3) |
| | | | | VSA Length: Variable |
| | | | | Reports the associated WLANs SSID in the access request and accounting packet, Ruckus VSA is received only from Ruckus AP. |

Hotspot (WISPr) Authentication Request

| Attribute | Attribute ID | Presence | Туре | Description |
|--------------------|--------------|----------|---------|--|
| Vendor-Specific | 26 | С | Integer | Vendor ID: Ruckus:25053 |
| | | | | VSA: Ruckus-Zone-ID (127) |
| | | | | VSA Length: 6 |
| | | | | Reports the zone ID to which the 3rd party AP is associated. This VSA is received only for 3rd party APs. |
| Called Station ID | 30 | Μ | String | This attribute allows NAS to send the ID (BSSID), which is called by the user. It is MAC of the AP. It supports 2 types of values, namely BSSID:SSID, where BSSID is the MAC address of the WLAN on AP. The second value is AP-MAC:SSID, where AP-MAC is the MAC address of the AP. The letters in the MAC address are in uppercase.For example: 11-22-33-AA-BB-CC:SSID. |
| Calling Station ID | 31 | М | String | STA's MAC address where the letters in the MAC address are in uppercase. For example, 11-22-33- AA-BB-CC. |
| NAS-Identifier | 32 | C | Integer | This attribute contains a string identifying the NAS originating the access request. It supports 3 types of values for BSSID (MAC address of the WLAN on AP). AP-MAC (MAC address of AP) is a user defined attribute where the maximum length is 62. This attribute can also be configured as per the configuration specified on the WLAN configuration page of the controller web interface. This attribute can also be configured as per the configuration specified on the WLAN configuration page of the controller web interface. This attribute can also be configured as per the configuration specified on the WLAN configuration page of the controller web interface. |
| Chap-Challenge | 60 | М | String | This attribute contains the chap challenge sent by NAS to a PPP CHAP user. |
| NAS-Port-Type | 61 | 0 | Integer | This attribute indicates the physical port type of the NAS, which authenticates the user. |
| Vendor-Specific | 26 | С | Integer | Vendor ID: Ruckus: 2503 |
| | | | | Vendor Type: 9 |
| | | | | VSA: VLAN-ID |
| | | | | VSA Length: Variable |
| | | | | This attribute value is as per the configuration specified on the WLAN configuration page of the controller web interface. |

Hotspot (WISPr) Authentication Request

| Attribute | Attribute ID | Presence | Туре | Description |
|----------------------|--------------|----------|--------|--|
| Operator-Name | 126 | C | String | The attribute identifies the owner of the access network by the AAA server. It is encoded as per RFC 5580. NOTE This attribute is included in the first access request when the location delivery method is Out of Band. If the location delivery method is the initial request then the subsequent access request is included in this parameter - as specified in RFC 5580. |
| Location-Information | 127 | C | Octets | This is a composite attribute, which provides meta data about the location information. It is encoded as per RFC 5580. NOTE This attribute is included in the first access request when the location delivery method is Out of Band. If the location delivery method is the initial request then the subsequent access request is included in this parameter - as specified in RFC 5580. |
| Location-Data | 128 | C | Octets | This attribute contains the actual location information. It is encoded as per RFC 5580. NOTE This attribute is included in the first access request when the location delivery method is Out of Band. If the location delivery method is the initial request then the subsequent access request is included in this parameter - as specified in RFC 5580. |

Hotspot (WISPr) Authentication Request

| Attribute | Attribute ID | Presence | Туре | Description |
|--------------------------------|--------------|----------|---------|---|
| Basic-Location-Policy-Rules | 129 | М | String | This attribute provides the basic privacy policy associated to the location information. It is encoded as per RFC 5580. NOTE This attribute is included in the first access request when the location delivery method is Out of Band. If the location delivery method is the initial request then the subsequent access request is included in this parameter - as specified in RFC 5580. |
| Extended-Location-Policy-Rules | 130 | C | Octets | This attribute provides the extended privacy policy for the target whose location is specified.This attribute is sent with the above attribute (<i>basic location</i> <i>policy</i>). It is encoded as per RFC 5580. NOTE This attribute is included in the first access request when the location delivery method is Out of Band. If the location delivery method is the initial request then the subsequent access request is included in this parameter - as specified in RFC 5580. |
| Location-Capable | 131 | C | Integer | This attribute is sent in RADIUS access request during the authentication phase to indicate the AP's capability for providing the location. Encoded as per RFC 5580. NOTE This attribute is included only if the location delivery method is the initial request or accounting request as specified in RFC 5580. |

Hotspot (WISPr) Authentication Response

The table lists the attribute details of messages sent by the Hotspot (WISPr) module to the controller.

TABLE 23 Hotspot (WISPr) authentication request attributes

| Attribute | Attribute ID | Presence | Туре | Description |
|-----------------------------|--------------|----------|---------|--|
| Class | 25 | 0 | Integer | This attribute is sent by the server in access accept and the client should include this attribute in the accounting request without any modification. |
| Vendor-Specific | 26 | 0 | Integer | Vendor ID: WISPr: 14122 |
| | | | | VSA: WISPr-Bandwidth-Max- UP (7) |
| | | | | VSA Length: Variable |
| | | | | The attribute contains the maximum uplink value in bits per second. |
| Vendor-Specific | 26 | 0 | Integer | Vendor ID: WISPr: 14122 |
| | | | | VSA: WISPr-Bandwidth-Max- DOWN (8) |
| | | | | VSA Length: Variable |
| | | | | The attribute contains the maximum downlink value in bits per second. |
| Vendor-Specific | 26 | 0 | Integer | Vendor ID: Ruckus: 25053 |
| | | | | Vendor Type: 7 |
| | | | | VSA: Ruckus-Grace-Period |
| | | | | VSA Length: Variable |
| | | | | This attribute is the grace period in hotspot (WISPr) WLANs. |
| Session-Timeout | 27 | 0 | Integer | This attribute de- authenticates the UE when the session time expires. |
| Idle-Timeout | 28 | 0 | Integer | This attribute sets the maximum number of consecutive seconds of idle connection allowed to the user before termination of the session. |
| Accounting-Interim-Interval | 85 | 0 | Integer | Indicates the number of seconds between each interim update for this specific session. If the value is blank, the configured default value is used as the accounting interim interval. |

Hotspot (WISPr) Authentication Response

| Attribute | Attribute ID | Presence | Туре | Description |
|------------------------------------|--------------|----------|---------|--|
| Basic-Location-Policy-Rules | 129 | м | String | This attribute provides the basic privacy policy associated to the location information. It is encoded as per RFC 5580. NOTE This attribute is expected from the AAA server in the initial request location delivery method as mentioned in RFC 5580. |
| Extended-Location-Policy- Rules | 130 | C | Octets | This attribute provides the extended privacy policy for the target whose location is specified.This attribute is sent with the above attribute (<i>basic</i> <i>location policy</i>). It is encoded as per RFC 5580. NOTE This attribute is expected from the AAA server in the initial request location delivery method as mentioned in RFC 5580. |
| Requested-Location-Info | 132 | Μ | Integer | This attribute is only used in messages sent by the AAA server towards the AP. Using this attribute the AAA server indicates its request for location information. Encoded as per RFC 5580. NOTE This attribute is expected from the AAA server in the initial request location delivery method as mentioned in RFC 5580. |

Hotspot (WISPr) Accounting Request [Start]

The table lists the attribute details of messages sent by the controller to the Hotspot (WISPr) module.

TABLE 24 Hotspot (WISPr) accounting request (start) attributes

| Attribute | Attribute ID | Presence | Туре | Description |
|-------------------|--------------|----------|------------|--|
| User-Name | 1 | Μ | String | This attribute is the logon user name. |
| NAS-IP-Address | 4 | C | IP Address | This attribute is the IP address of the AP which is serving the station or controller's control IP address, controller's management IP address and user defined value. |
| NAS-Port | 5 | 0 | Integer | This attribute is the AID value. |
| Framed-IP-Address | 8 | 0 | IP Address | This attribute is STA's IP address. |
| Class | 25 | 0 | Integer | This attribute is sent by the server in access accept and the client should include this attribute in the accounting request without modification. |
| Vendor-Specific | 26 | 0 | Integer | Vendor ID: WISPr: 14122 |
| | | | | Vendor Type: 1 |
| | | | | VSA: WISPr-Location-ID |
| | | | | VSA Length: Variable |
| | | | | This attribute is a configurable value in the hotspot (WISPr) user interface. |
| Vendor-Specific | 26 | 0 | Integer | Vendor ID: WISPr: 14122 |
| | | | | Vendor Type: 2 |
| | | | | VSA: WISPr-Location-Name |
| | | | | VSA Length: Variable |
| | | | | This attribute is a configurable value in the hotspot (WISPr) user interface. |
| Vendor-Specific | 26 | 0 | Integer | Vendor ID: Ruckus: 25053 |
| | | | | Vendor Type: 2 |
| | | | | VSA: Ruckus-STA-RSSI (2) |
| | | | | VSA Length: Variable |
| | | | | This attribute can only be present with Acct-Status-Type = Interim or Stop. |
| Vendor-Specific | 26 | 0 | String | Vendor ID: Ruckus: 25053 |
| | | | | Vendor Type: 3 |
| | | | | VSA: Ruckus-SSID (3) |
| | | | | VSA Length: Variable |
| | | | | Reports the associated WLANs SSID in the access request and accounting packet, Ruckus VSA is received only from Ruckus AP. |

Hotspot (WISPr) Accounting Request [Start]

TABLE 24 Hotspot (WISPr) accounting request (start) attributes (continued)

| Attribute | Attribute ID | Presence | Туре | Description |
|--------------------|--------------|----------|---------|---|
| Vendor-Specific | 26 | 0 | String | Vendor ID: Ruckus: 25053 |
| | | | | Vendor Type: 5 |
| | | | | VSA: Ruckus-Location |
| | | | | VSA Length: Variable |
| | | | | Reports the device location for this AP. This is a configurable value in the device location setting. Ruckus VSA is received only from Ruckus AP. It is optional for 3rd party APs. |
| Vendor-Specific | 26 | 0 | Integer | Vendor ID: Ruckus: 25053 |
| | | | | Vendor Type: 7 |
| | | | | VSA: Ruckus-SCG-CBLADE-IP VSA |
| | | | | VSA Length: Variable |
| | | | | This attribute indicate the control plane IP address that is being used. |
| Vendor-Specific | 26 | 0 | Integer | Vendor ID: Ruckus: 25053 |
| | | | | Vendor Type: 8 |
| | | | | VSA: Ruckus-SCG-DBLADE-IP VSA |
| | | | | VSA Length: Variable |
| | | | | This attribute value is observed by NBI, when the GRE tunnel is set up. |
| Called Station ID | 30 | M | String | This attribute allows NAS to send the ID (BSSID), which is called by the user. It is MAC of the AP. It supports 2 types of values, namely BSSID:SSID, where BSSID is the MAC address of the WLAN on AP. The second value is AP-MAC:SSID, where AP-MAC is the MAC address of the AP. The letters in the MAC address are in uppercase.For example: 11-22-33-AA-BB-CC:SSID |
| Calling Station ID | 31 | Μ | String | STA's MAC address the letters in the MAC address are in uppercase. For example, 11-22-33-AA-BB-CC. |
| NAS-Identifier | 32 | C | Integer | This attribute contains a string identifying the NAS originating the access request. It supports 3 types of values for BSSID (MAC address of the WLAN on AP). AP-MAC (MAC address of AP) is a user defined attribute where the maximum length is 62. This attribute can also be configured as per the configuration specified on the WLAN configuration page of the controller web interface. |

Hotspot (WISPr) Accounting Request [Start]

TABLE 24 Hotspot (WISPr) accounting request (start) attributes (continued)

| Attribute | Attribute ID | Presence | Туре | Description |
|-----------------------|--------------|----------|---------|---|
| Proxy-State | 33 | 0 | Octets | This attribute is available to be sent by a proxy server (controller) to another server (AAA server) when forwarding an access request, accounting request (start, stop or interim) and <u>must</u> be returned unmodified in the access accept, access reject, access challenge and accounting response. |
| Acct-Status-Type | 40 | М | Integer | This attribute has the following values where 1 is Start, 2 is Stop, 3 is Interim, 7 are On and 8 are Off. |
| Acct-Delay-Time | 41 | C | Integer | This attribute can only be seen in accounting retry packets. This is a configurable option and by default this attribute is disabled. |
| Acct-Session-ID | 44 | М | Integer | This attribute is a unique accounting identity to facilitate easy matching of start, interim and stop records in a log file. The start, interim and stop records for a given session must have the same <i>Acct-Session-ID</i> . |
| Acct-Authentic | 45 | M | Integer | This attribute value in EAP 802.1X- Auth and hotspot (WISPr) is: 1 for RADIUS-Auth and 2 for MAC-Auth local. |
| Acct-Terminate-Cause | 49 | М | Integer | This attribute can only be present with <i>Acct-Status-Type = Stop</i> . |
| Acct-Multi-Session-ID | 50 | 0 | Integer | This attribute is hand-off between APs, which triggers new accounting session (stop followed by start) with different session identifiers. Acct-Multi-Session-ID retains the same ID to tie multiple sessions. |
| Acct-Link-Count | 51 | 0 | Integer | Count of links in a multi-link session, when an accounting record is generated. |
| Event-Timestamp | 55 | 0 | Integer | This attribute is included in the Accounting-Request packet to record the time that this event occurred on NAS. For example, in seconds since January 1, 2013 00:00 UTC. |
| NAS-Port-Type | 61 | 0 | Integer | This attribute indicates the physical port type of the NAS, which authenticates the user. |
| Connect-Info | 77 | 0 | String | This attribute is sent from the NAS to indicate the nature of the user's connection. |
| Location-Information | 127 | C | Octets | This is a composite attribute, which provides meta data about the location information. It is encoded as per RFC 5580. |

Hotspot (WISPr) Accounting Request [Stop/Interim]

TABLE 24 Hotspot (WISPr) accounting request (start) attributes (continued)

| Attribute | Attribute ID | Presence | Туре | Description |
|--------------------------------|--------------|----------|--------|---|
| Location-Data | 128 | C | Octets | This attribute contains the actual location information. It is encoded as per RFC 5580. NOTE This attribute is included only if the location delivery method is the accounting request as specified in RFC 5580. |
| Basic-Location-Policy-Rules | 129 | M | String | This attribute provides the basic privacy policy associated to the location information. It is encoded as per RFC 5580. NOTE This attribute is included only if the location delivery method is the accounting request as specified in RFC 5580. |
| Extended-Location-Policy-Rules | 130 | M | String | This attribute provides the extended privacy policy for the target whose location is specified.This attribute is sent with the above attribute (<i>basic</i> <i>location policy</i>). It is encoded as per RFC 5580. NOTE This attribute is included only if the location delivery method is the accounting request as specified in RFC 5580. |

Hotspot (WISPr) Accounting Request [Stop/Interim]

The table lists the attribute details of messages sent by the controller to the Hotspot (WISPr) module.

| Attribute | Attribute ID | Presence | Туре | Description |
|-------------------|--------------|----------|------------|---|
| User-Name | 1 | М | String | This attribute is the logon user name. |
| NAS-IP-Address | 4 | C | IP Address | This attribute is the IP address of the AP which is serving the station or controller's control IP address, controller's management IP address and user defined value. |
| NAS-Port | 5 | 0 | Integer | This attribute is the AID value. |
| Framed-IP-Address | 8 | 0 | IP Address | This attribute is STA's IP address. |

TABLE 25 Hotspot (WISPr) accounting request (stop/interim) attributes

Hotspot (WISPr) Accounting Request [Stop/Interim]

TABLE 25 Hotspot (WISPr) accounting request (stop/interim) attributes (continued)

| Attribute | Attribute ID | Presence | Туре | Description |
|-----------------|--------------|----------|---------|--|
| Class | 25 | 0 | Integer | This attribute is sent by the server in access accept and the client should include this attribute in the accounting request without modification. |
| Vendor-Specific | 26 | 0 | Integer | Vendor ID: WISPr: 14122 |
| | | | | Vendor Type: 1 |
| | | | | VSA: WISPr-Location-ID |
| | | | | VSA Length: Variable |
| | | | | This attribute is a configurable value in the hotspot (WISPr) user interface. |
| Vendor-Specific | 26 | 0 | Integer | Vendor ID: WISPr: 14122 |
| | | | | Vendor Type: 2 |
| | | | | VSA: WISPr-Location-Name |
| | | | | VSA Length: Variable |
| | | | | This attribute is a configurable value in the hotspot (WISPr) user interface. |
| Vendor-Specific | 26 | 0 | Integer | Vendor ID: Ruckus: 25053 |
| | | | | Vendor Type: 2 |
| | | | | VSA: Ruckus-STA-RSSI (2) |
| | | | | VSA Length: Variable |
| | | | | This attribute can only be present with Acct-Status-Type = Interim or Stop. |
| Vendor-Specific | 26 | 0 | String | Vendor ID: Ruckus: 25053 |
| | | | | Vendor Type: 3 |
| | | | | VSA: Ruckus-SSID (3) |
| | | | | VSA Length: Variable |
| | | | | Reports the associated WLANs SSID in the access request and accounting packet, Ruckus VSA is received only from Ruckus AP. |
| Vendor-Specific | 26 | 0 | String | Vendor ID: Ruckus: 25053 |
| | | | | Vendor Type: 5 |
| | | | | VSA: Ruckus-Location |
| | | | | VSA Length: Variable |
| | | | | Reports the device location for this AP. This is a configurable value in the device location setting. Ruckus VSA is received only from Ruckus AP. It is optional for 3rd party APs. |

Hotspot (WISPr) Accounting Request [Stop/Interim]

TABLE 25 Hotspot (WISPr) accounting request (stop/interim) attributes (continued)

| Attribute | Attribute ID | Presence | Туре | Description |
|--------------------|--------------|----------|---------|--|
| Vendor-Specific | 26 | 0 | Integer | Vendor ID: Ruckus: 25053 |
| | | | | Vendor Type: 7 |
| | | | | VSA: Ruckus-SCG-CBLADE-IP VSA VSA Length: Variable |
| | | | | This attribute indicate the control plane IP address that is being used. |
| Vendor-Specific | 26 | 0 | Integer | Vendor ID: Ruckus: 25053 |
| | | | | Vendor Type: 8 |
| | | | | VSA: Ruckus-SCG-DBLADE-IP VSA VSA Length: Variable |
| | | | | This attribute value is observed by NBI, when the GRE tunnel is set up. |
| Called Station ID | 30 | M | String | This attribute allows NAS to send the ID (BSSID), which is called by the user. It is MAC of the AP. It supports 2 types of values, namely BSSID:SSID, where BSSID is the MAC address of the WLAN on AP. The second value is AP-MAC:SSID, where AP- MAC is the MAC address of the AP. The letters in the MAC address are in uppercase.For example: 11-22-33-AA-BB- CC:SSID |
| Calling Station ID | 31 | М | Integer | STA's MAC address the letters in the MAC address are in uppercase. For example, 11-22-33-AA-BB-CC. |
| NAS-Identifier | 32 | C | Integer | This attribute contains a string identifying the NAS originating the access request. It supports 3 types of values for BSSID (MAC address of the WLAN on AP). AP- MAC (MAC address of AP) is a user defined attribute where the maximum length is 62. This attribute can also be configured as per the configuration specified on the WLAN configuration page of the controller web interface. |
| Proxy-State | 33 | 0 | Octets | This attribute is available to be sent by a proxy server (controller) to another server (AAA server) when forwarding an access request, accounting request (start, stop or interim) and <u>must</u> be returned unmodified in the access accept, access reject, access challenge and accounting response. |

Hotspot (WISPr) Authentication and Accounting

Hotspot (WISPr) Accounting Request [Stop/Interim]

TABLE 25 Hotspot (WISPr) accounting request (stop/interim) attributes (continued)

| Attribute | Attribute ID | Presence | Туре | Description |
|-----------------------|--------------|----------|---------|--|
| Acct-Status-Type | 40 | М | Integer | This attribute has the following values where 1 is Start, 2 is Stop, 3 is Interim, 7 are On and 8 are Off. |
| Acct-Delay-Time | 41 | C | Integer | This attribute can only be seen in accounting retry packets. This is a configurable option and by default this attribute is disabled. |
| Acct-Input-Octets | 42 | М | Integer | This attribute indicates the number of octets received from the port over the course of this service provided. |
| Acct-Output-Octets | 43 | М | Integer | This attribute indicates the number of octets sent to the port in the course of delivering this service. |
| Acct-Session-ID | 44 | Μ | Integer | This attribute is a unique accounting identity to facilitate easy matching of start, interim and stop records in a log file. The start, interim and stop records for a given session must have the same <i>Acct-Session-ID</i> . |
| Acct-Authentic | 45 | М | Integer | This attribute value in EAP 802.1X-Auth and hotspot (WISPr) is: 1 for RADIUS-Auth and 2 for MAC-Auth local. |
| Acct-Session-Time | 46 | М | Integer | This attribute can only be present with Acct-Status-Type = Interim, Stop. |
| Acct-Terminate-Cause | 49 | М | Integer | This attribute can only be present with <i>Acct-Status-Type</i> = <i>Stop</i> . |
| Acct-Multi-Session-ID | 50 | 0 | Integer | This attribute is hand-off between APs, which triggers new accounting session (stop followed by start) with different session identifiers. |
| | | | | Acct-Multi-Session-ID retains the same ID to tie multiple sessions. |
| Acct-Link-Count | 51 | 0 | Integer | Count of links in a multi-link session, when an accounting record is generated. |
| Acct-Input-Gigawords | 52 | M | Integer | This attribute can only be present with Acct-Status-Type = Interim, Stop. |
| Acct-Output-Gigawords | 53 | Μ | Integer | This attribute can only be present with Acct-Status-Type = Interim, Stop. |

Hotspot (WISPr) Authentication and Accounting

Hotspot (WISPr) Accounting Request [Stop/Interim]

TABLE 25 Hotspot (WISPr) accounting request (stop/interim) attributes (continued)

| Attribute | Attribute ID | Presence | Туре | Description |
|-----------------------------|--------------|----------|---------|--|
| Event-Timestamp | 55 | 0 | Integer | This attribute is included in the Accounting-Request packet to record the time that this event occurred on NAS. For example, in seconds since January 1, 2013 00:00 UTC. |
| NAS-Port-Type | 61 | 0 | Integer | This attribute indicates the physical port type of the NAS, which authenticates the user. |
| Connect-Info | 77 | 0 | Integer | This attribute is sent from the NAS to indicate the nature of the user's connection. |
| Location-Information | 127 | М | String | This is a composite attribute, which provides meta data about the location information. It is encoded as per RFC 5580. NOTE This attribute is included only if the location delivery method is accounting request as specified in RFC 5580. |
| Location-Data | 128 | C | Octets | This attribute contains the actual location information. It is encoded as per RFC 5580. NOTE This attribute is included only if the location delivery method is accounting request as specified in RFC 5580. |
| Basic-Location-Policy-Rules | 129 | М | String | This attribute provides the basic privacy policy associated to the location information. It is encoded as per RFC 5580. NOTE This attribute is included only if the location delivery method is accounting request as specified in RFC 5580. |

Hotspot (WISPr) Authentication and Accounting

Hotspot (WISPr) Accounting Response

TABLE 25 Hotspot (WISPr) accounting request (stop/interim) attributes (continued)

| Attribute | Attribute ID | Presence | Туре | Description |
|--------------------------------|--------------|----------|--------|--|
| Extended-Location-Policy-Rules | 130 | C | Octets | This attribute provides the extended privacy policy for the target whose location is specified.This attribute is sent with the above attribute (<i>basic</i> <i>location policy</i>). It is encoded as per RFC 5580. NOTE This attribute is included only if the location delivery method is accounting request as specified in RFC 5580. |

Hotspot (WISPr) Accounting Response

The table lists the attribute details of messages received by the controller to the Hotspot (WISPr) module.

TABLE 26 Hotspot (WISPr) accounting response attributes

| Attribute | Presence | Туре | Description |
|------------------------|----------|---------|---|
| Response Authenticator | Μ | Integer | MD5(Code ID Length RequestAuth RequestAuth RequestAuth Attributes Secret) |

Hotspot 2.0 Authentication

| • | Hotspot 2.0 Authentication Overview | .77 |
|---|---|------|
| • | SIM Based Authentication - Access Request | . 77 |
| • | R2 Device Authentication | . 78 |
| • | Hotspot 2.0 VSAs | . 81 |

Hotspot 2.0 Authentication Overview

Hotspot 2.0 WLAN supports 802.1x authentication and passpoint technology. Passpoint enabled devices (R2 devices) connect to the network automatically based on their PPS-MO and facilitates seamless roaming for users on Wi-Fi network.

WLAN supports Hotspot 2.0 passpoint enabled devices, which connect to the network and are provisioned with PPS-MO. R2 users can onboard PPS-MO through authentication procedure using RADIUS credentials. Non SIM based authentication (EAP-TTLS) is supported as per the WFA RFC mandate for Hotspot 2.0 R2 devices. SIM based authentication (EAP SIM and EAP AKA) is supported as per the WFA RFC mandate for Hotspot 2.0 R1 devices.

SIM based authentication is similar to EAP - Full Authentication – 3GPP Solution on page 31 except that RADIUS message include Hotspot 2.0 specific attributes. SIM based authentication is also applicable for R1 devices associated with Hotspot 2.0 WLAN and RADIUS messages are proxied to the external AAA server.

R2 devices are associated with Hotspot 2.0 WLAN on receiving the PPS-MO from the controller.

NOTE

For this release, TTLS RADIUS authentication is supported. There is no support for EAP-SIM.

SIM Based Authentication - Access Request

SIM based authentication for Hotspot 2.0 devices is similar to EAP - Full Authentication – 3GPP Solution. In addition to the parameters mentioned in each of the following RADIUS access-accept. The table lists the attributes specific to Hotspot 2.0.

- RADIUS Access Request [ID] on page 32
- RADIUS Access Request [EAP Response (NONCE_MT) on page 36
- RADIUS Access Request [EAP Response (SRES)] on page 43

TABLE 27 Hotspot 2.0 RADIUS access request attributes

| Attribute | Attribute ID | Presence | Туре | Description |
|-----------------|--------------|----------|--------|--|
| Vendor-Specific | 26 | С | String | Vendor ID: 40808 |
| | | | | Vendor Type: 2 |
| | | | | VSA: AP Version |
| | | | | VSA Length: Variable |
| | | | | This attribute indicates version 0 as R1 compliant AP and version 1as R2 compliant AP. |

TABLE 27 Hotspot 2.0 RADIUS access request attributes (continued)

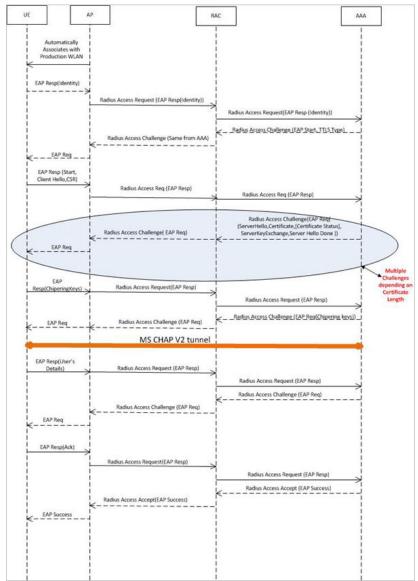
| Attribute | Attribute ID | Presence | Туре | Description |
|-----------------|--------------|----------|--------|--|
| Vendor-Specific | 26 | С | String | Vendor ID: 40808 |
| | | | | Vendor Type: 3 |
| | | | | VSA: Mobile Device Version |
| | | | | VSA Length: Variable |
| | | | | This attribute indicates version 0 as R1 compliant AP and version 1 as R2 compliant AP. Version 1 also includes the update identifier details. |

R2 Device Authentication

In the R2 device authentication where PPS-MO is provisioned by an external OSU, RADIUS access request is always proxied to the remote AAA server when the device connects to the Hotspot 2.0 WLAN. RAC proxies the request to the AAA server based on the realm configuration defined in **Services&Profiles > Hotspot 2.0** of the controller web interface.

The figure shows the call flow for R2 devices when PPS-MO is received from external OSU. RAC does not decode the EAP payload and certificate details. It merely proxy's the request based on the RADIUS username attribute used in the request.

FIGURE 5 R2 device authentication



Access Request

The table lists the attributes specific to Hotspot 2.0.

R2 Device Authentication

TABLE 28 Hotspot 2.0 RADIUS access request attributes

| Attribute | Attribute ID | Presence | Туре | Description |
|-----------------|--------------|----------|--------|--|
| Vendor-Specific | 26 | С | String | Vendor ID: 40808 |
| | | | | Vendor Type: 2 |
| | | | | VSA: AP Version |
| | | | | VSA Length: Variable |
| | | | | This attribute indicates version 0 as R1 compliant AP and version 1as R2 compliant AP. |
| Vendor-Specific | 26 | С | String | Vendor ID: 40808 |
| | | | | Vendor Type: 3 |
| | | | | VSA: Mobile Device Version |
| | | | | VSA Length: Variable |
| | | | | This attribute indicates version |
| | | | | 0 as R1 compliant AP and version 1 as R2 compliant AP. |
| | | | | Version 1 also includes the update identifier details. |

Access Response

The table lists the attributes specific to Hotspot 2.0.

TABLE 29 Hotspot 2.0 RADIUS access response attributes

| Attribute | Attribute ID | Presence | Туре | Description |
|-----------------|--------------|----------|--------|---|
| Vendor-Specific | 26 | С | String | Vendor ID: 40808 |
| | | | | Vendor Type: 1 |
| | | | | VSA: Subscription Remediation Needed VSA Length: Variable |
| | | | | This attribute provides the remediation URL. |
| Vendor-Specific | 26 | C | String | Vendor ID: 40808 Vendor Type: 4 VSA: De-authentication Request VSA Length: Variable This attribute is applicable only for R2 devices. It gives the de-authenticated URL and the reauthentication delay. |

TABLE 29 Hotspot 2.0 RADIUS access response attributes (continued)

| Attribute | Attribute ID | Presence | Туре | Description |
|-----------------|--------------|----------|--------|--|
| Vendor-Specific | 26 | C | String | Vendor ID: 40808 |
| | | | | Vendor Type: 5 |
| | | | | VSA: Session Information URL |
| | | | | VSA Length: Variable |
| | | | | This attribute provides the URL details seen before session termination. |

NOTE

Attributes such as Client Hello, Server Hello are standard TLS 1.0 specific attributes and are embedded within EAP. For details refer to RFC 2246.

Hotspot 2.0 VSAs

There are vendor specific attributes for Hotspot 2.0 as mandated by WFA Hotspot 2.0 specifications along with the regular RADIUS message attributes (as per RFC 2865).

The figure indicates the VSA fields in a Hotspot 2.0 subscription remediation flow.

FIGURE 6 Hotspot 2.0 VSA fields

| 0 1 | 2 | 3 |
|--|--|--|
| 0 1 2 3 4 5 6 7 8 9 0 1 2 3 | 4 5 6 7 8 9 0 1 2 3 4 | 5678901 |
| +- | +- | -+-+-+-+-+-+ |
| Type (26) Length | Vendor | -Id |
| +- | +- | -+-+-+-+-+-+ |
| Vendor-Id (cont) | Sub-type (1) | Sub-length |
| +- | +- | -+-+-+-+-+-+ |
| Server Method URL of the | Subscription Remediatio | n Server |
| +- | +- | -+ |

| • | Accounting - Controller Initiated Accounting Messages (TTG Sessions) | 83 |
|---|--|----|
| • | RADIUS Accounting Request [Start] | |
| • | RADIUS Accounting Request [Stop/Interim Update] | |
| • | RADIUS Accounting Response | |
| • | AP Initiated Accounting Messages (PDG/LBO Sessions) | |

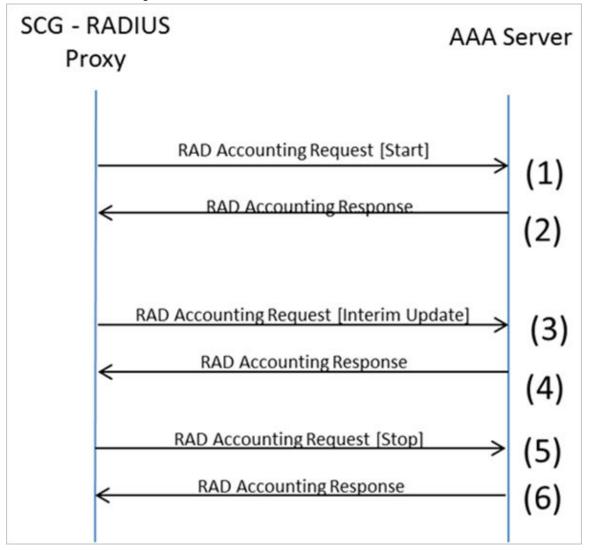
Accounting - Controller Initiated Accounting Messages (TTG Sessions)

In this call flow, the controller initiates RADIUS accounting messages towards accounting AAA server after EAP-SIM authentication and when the data session is established. The figure shows the detailed call flow.

NOTE

The Accounting Interface between SZ or vSZ and the AAA server is IPv4 as well as IPv6. If SCG is configured with an IPv6 address and AAA is also configured with an IPv6 address and reachable from SZ/vSZ, then Accounting messages with IPv6 can be exchanged. This includes Account-Start/Interim/Stop/On/Off. For details on how to configure IPv6 Accounting AAA, refer the SCG vSZ-H Administrator guide.

FIGURE 7 RADIUS Accounting call flow



This section covers:

- RADIUS Accounting Request [Start] on page 84
- RADIUS Accounting Request [Stop/Interim Update] on page 93
- RADIUS Accounting Response on page 98

RADIUS Accounting Request [Start]

The table lists the attribute details of messages sent by the controller to the AAA server.

TABLE 30 RADIUS accounting attributes

| Attribute | Attribute ID | Presence | Туре | Description |
|-----------|--------------|----------|--------|---|
| User-Name | 1 | Μ | String | The username of the given accounting session. |

RADIUS Accounting Request [Start]

| Attribute | Attribute ID | Presence | Туре | Description |
|-------------------|--------------|----------|------------|--|
| NAS-IP-Address | 4 | c | Integer | This attribute is the IP address of the AP which is serving the station or controller's control IP address, controller's management IP address and user defined value. |
| Service-Type | 6 | 0 | Integer | Indicates the type of service based on the user request or the type of service to be provided. |
| Framed-IP-Address | 8 | 0 | IP Address | This attribute indicates the address to be configured for the user. |
| Login-IP-Host | 14 | M | Integer | Variable IP address. |
| Class | 25 | 0 | Integer | This attribute is sent by the server in access accept. The client should include this attribute in the accounting request without modifying it. |
| Vendor-Specific | 26 | C | Integer | Vendor ID:Ruckus:25053 VSA: Ruckus-APN-NI (104) |
| | | | | VSA Length: Variable |
| | | | | This attribute carries the APN subscribed by the user. It contains only the network identifier (NI), which is part of the APN. The operator identifier part is stored separately in Ruckus-APN-OI. |
| Vendor-Specific | 26 | С | Integer | Vendor ID:Ruckus:25053 |
| | | | | VSA: Ruckus-APN-OI (111) |
| | | | | VSA Length: Variable |
| | | | | It contains the <i>Operator ID,</i> which is part of the APN name. |
| Vendor-Specific | 26 | С | String | Vendor ID: Ruckus:25053 |
| | | | | VSA: Ruckus-IMSI (102) |
| | | | | VSA Length: Variable |
| | | | | This Ruckus VSA contains values to be used by the controller's CDR generating module. |
| Vendor-Specific | 26 | С | Integer | Vendor ID: Ruckus:25053 |
| | | | | VSA: Ruckus-NAS-Type (109) |
| | | | | VSA Length: 6 |
| | | | | This Ruckus VSA contains the value to be used by the controller's CDR generating module. |

RADIUS Accounting Request [Start]

| Attribute | Attribute ID | Presence | Туре | Description |
|-----------------|--------------|----------|---------|---|
| Vendor-Specific | 26 | М | Integer | Vendor ID: 3GPP: 10415 |
| | | | | VSA: 3GPP-RAT-Type (21) |
| | | | | VSA Length: 3 |
| | | | | This Ruckus VSA contains the value to be used by controller's CDR generating module. |
| Vendor-Specific | 26 | 0 | String | Vendor ID: 3GPP: 10415 |
| | | | | VSA: 3GPP-GPRS-Negotiated- QoS-Profile (5) |
| | | | | VSA Length: Variable |
| | | | | QoS bytes (octets). This attribute contains QoS received from AAA or negotiated by GGSN, if it is not received from the core network, The controller will use the default QoS. GPP- GPRS-Negotiated-QoS-Profile will be present in this message. |
| Vendor-Specific | 26 | C | Integer | Vendor ID: Ruckus:25053 |
| | | | | VSA: Ruckus-Charging-Charac (118) VSA Length: Variable This attribute carries the charging characteristics value, which is received from the AAA server. This attribute carries the charging characteristics value, which is received from the AAA server. |
| Vendor-Specific | 26 | C | Integer | Vendor ID: Ruckus:25053 |
| | | | | VSA: Ruckus-PDP-Type (119) |
| | | | | VSA Length: 4 This Ruckus VSA contains the |
| | | | | value to be used by the controller's CDR generating module. |
| Vendor-Specific | 26 | С | Integer | Vendor ID: Ruckus:25053 |
| | | | | VSA: Ruckus-ChCh-Selection- Mode (121) |
| | | | | VSA Length: 3 |
| | | | | This Ruckus VSA contains the value to be used by the controller's CDR generating module. |

RADIUS Accounting Request [Start]

| Attribute | Attribute ID | Presence | Туре | Description |
|-----------------|--------------|----------|---------|---|
| Vendor-Specific | 26 | С | Integer | Vendor ID: 25053 |
| | | | | VSA: Ruckus-AAA-IP (122) |
| | | | | VSA Length: 6 |
| | | | | This Ruckus VSA contains the value to be used by the controller's CDR generating module. |
| Vendor-Specific | 26 | С | Integer | Vendor ID: Ruckus:25053 |
| | | | | VSA: Ruckus-SCG-CBLADE-IP (7) |
| | | | | VSA Length: 6 |
| | | | | Reports the control plane IP address. Ruckus VSAs are received from Ruckus APs only. It is optional for 3rd party APs. |
| Vendor-Specific | 26 | С | Integer | Vendor ID: Ruckus:25053 |
| | | | | VSA: Ruckus-SCG-DBLADE-IP (8) |
| | | | | VSA Length: 6 |
| | | | | Reports the data plane IP address. Ruckus VSAs are received from Ruckus APs only. It is optional for 3rd party APs. |
| Vendor-Specific | 26 | С | Integer | Vendor ID: Ruckus:25053 |
| | | | | VSA: Ruckus-Dynamic- Address-Flag (120) |
| | | | | VSA Length: 3 |
| | | | | The flag value of this Ruckus VSA is either 0 or 1. This attribute contains the value to be used by the controller's CDR generating module. |
| Vendor-Specific | 26 | M | Integer | Vendor ID: 25053 |
| | | | | VSA: Ruckus-SGSN-IP (117) |
| | | | | VSA Length: 4 |
| | | | | This Ruckus VSA contains the value to be used by the controller's CDR generating module. |

RADIUS Accounting Request [Start]

| Attribute | Attribute ID | Presence | Туре | Description |
|--------------------|--------------|----------|---------|---|
| Called Station ID | 30 | 0 | Integer | This attribute supports two kinds of formats, namely, BSSID:SSID, which is the MAC address of the WLAN on AP and AP-MAC:SSID which is the MAC address of AP. The letters in the MAC address are in uppercase.For example: 11-22-33-AA-BB-CC:SSID. |
| Calling Station ID | 31 | М | String | Allows NAS to send the ID (UE MAC), which indicates as to who is calling this server. |
| NAS-Identifier | 32 | C | Integer | NAS-IP-Address or NAS- Identifier attribute is mandatory in received messages. It supports 3 types of values, namely BSSID (MAC address of the WLAN on AP), AP-MAC (MAC address of AP) and user defined address (maximum length of 62). |
| Proxy-State | 33 | C | Octets | This attribute is available to be sent by a proxy server (controller) to another server (AAA server) when forwarding an access request, accounting request (start, stop or interim) and <u>must</u> be returned unmodified in the access accept, access reject, access challenge and accounting response. |
| Acct-Status-Type | 40 | М | Integer | This attribute indicates whether the <i>Accounting-</i> <i>Request</i> attribute marks the beginning of the user service (Start) with the value of 1 as (Start). |
| Acct-Delay-Time | 41 | C | Integer | In case the accounting message gets retransmitted this attribute will contain the time stamp of the consecutive retransmitted message. |
| Acct-Session-ID | 44 | M | Integer | This attribute is a unique accounting identity to facilitate easy matching of start, interim and stop records in a log file. The start, interim and stop records for a given session must have the same Acct-Session-ID. |

RADIUS Accounting Request [Start]

| Attribute | Attribute ID | Presence | Туре | Description |
|------------------------------------|--------------|----------|---------|--|
| Event-Timestamp | 55 | 0 | Integer | This attribute is included in the Accounting-Request packet to record the time that this event occurred on NAS. For example, in seconds since January 1, 2013 00:00 UTC. |
| NAS-Port-Type | 61 | 0 | Integer | Indicates the physical port type of NAS, which authenticates the user. |
| Chargeable User ID | 89 | C | String | This attribute is MSISDN or any chargeable user identity returned by the AAA server. This attribute is unchanged when it is received in the RADIUS Access Accept message. |
| Location-Information | 127 | М | Octets | Note: This attribute is included only when the expected location delivery method is accounting request as specified in RFC 5580. |
| Location-Data | 128 | C | Octets | This attribute contains the actual location information. It is encoded as per RFC 5580. Note: This attribute is included only when the expected location delivery method is accounting request as specified in RFC 5580. |
| Basic-Location-Policy-Rules | 129 | Μ | String | This attribute provides the basic privacy policy associated to the location information. It is encoded as per RFC 5580. Note: This attribute is included only when the expected location delivery method is accounting request as specified in RFC 5580. |
| Extended-Location-Policy- Rules | 130 | C | Octets | This attribute provides the extended privacy policy for the target whose location is specified.This attribute is sent with the above attribute (<i>basic</i> <i>location policy</i>). It is encoded as per RFC 5580. Note: This attribute is included only when the expected location delivery method is accounting request as specified in RFC 5580. |

RADIUS Accounting Request [Start]

TABLE 31 RADIUS accounting attributes

| Attribute | Attribute ID | Presence | Туре | Description |
|-------------------|--------------|----------|------------|--|
| User-Name | 1 | М | String | The username of the given accounting session. |
| NAS-IP-Address | 4 | С | Integer | This attribute is the IP address of the AP which is serving the station/UE. |
| Service-Type | 6 | 0 | Integer | Indicates the type of service based on the user request or the type of service to be provided. |
| Framed-IP-Address | 8 | 0 | IP Address | This attribute indicates the address to be configured for the user. |
| Login-IP-Host | 14 | м | Integer | Variable IP address. |
| Class | 25 | 0 | Integer | This attribute is sent by the server in access accept. The client should include this attribute in the accounting request without modifying it. |
| Vendor-Specific | 26 | С | Integer | Vendor ID:Ruckus:25053 |
| | | | | VSA: Ruckus-APN-NI (104) |
| | | | | VSA Length: Variable |
| | | | | This attribute carries the APN subscribed by the user. It contains only the network identifier (NI), which is part of the APN. The operator identifier part is stored separately in Ruckus-APN-OI. |
| Vendor-Specific | 26 | С | Integer | Vendor ID:Ruckus:25053 |
| | | | | VSA: Ruckus-APN-OI (111) |
| | | | | VSA Length: Variable |
| | | | | It contains the <i>Operator ID</i> , which is part of the APN name. |
| Vendor-Specific | 26 | С | String | Vendor ID: Ruckus:25053 |
| | | | | VSA: Ruckus-IMSI (102) |
| | | | | VSA Length: Variable |
| | | | | This Ruckus VSA contains values to be used by the controller's CDR generating module. |
| Vendor-Specific | 26 | С | Integer | Vendor ID: Ruckus:25053 |
| | | | | VSA: Ruckus-NAS-Type (109) |
| | | | | VSA Length: 6 |
| | | | | This Ruckus VSA contains the value to be used by the controller's CDR generating module. |
| Vendor-Specific | 26 | M | Integer | Vendor ID: 3GPP: 10415 |
| | | | | VSA: 3GPP-RAT-Type (21) |
| | | | | VSA Length: 3 |
| | | | | This Ruckus VSA contains the value to be used by controller's CDR generating module. |
| Vendor-Specific | 26 | 0 | String | Vendor ID: 3GPP: 10415 |
| - | | | | VSA: 3GPP-GPRS-Negotiated-QoS-Profile (5) |
| | | | | VSA Length: Variable |
| | | | | |
| | | | | QoS bytes (octets). This attribute contains QoS received from AAA or negotiated by GGSN, if it is not received from the core network, The controller will use the default QoS. GPP-GPRS-Negotiated-QoS-Profile will be present in this message. |

RADIUS Accounting Request [Start]

| Attribute | Attribute ID | Presence | Туре | Description |
|-----------------|--------------|----------|---------|---|
| Vendor-Specific | 26 | С | Integer | Vendor ID: Ruckus:25053 |
| | | | | VSA: Ruckus-Charging-Charac (118) |
| | | | | VSA Length: Variable |
| | | | | This attribute carries the charging characteristics value, which is received from the AAA server. This attribute carries the charging characteristics value, which is received from the AAA server. |
| Vendor-Specific | 26 | С | Integer | Vendor ID: Ruckus:25053 |
| | | | | VSA: Ruckus-PDP-Type (119) |
| | | | | VSA Length: 4 |
| | | | | This Ruckus VSA contains the value to be used by the controller's CDR generating module. |
| Vendor-Specific | 26 | С | Integer | Vendor ID: Ruckus:25053 |
| | | | | VSA: Ruckus-ChCh-Selection-Mode (121) |
| | | | | VSA Length: 3 |
| | | | | This Ruckus VSA contains the value to be used by the controller's CDR generating module. |
| Vendor-Specific | 26 | С | Integer | Vendor ID: 25053 |
| | | | | VSA: Ruckus-AAA-IP (122) |
| | | | | VSA Length: 6 |
| | | | | This Ruckus VSA contains the value to be used by the controller's CDR generating module. |
| Vendor-Specific | 26 | С | Integer | Vendor ID: Ruckus:25053 |
| | | | | VSA: Ruckus-SCG-CBLADE-IP (7) |
| | | | | VSA Length: 6 |
| | | | | Reports the control plane IP address. Ruckus VSAs are received from Ruckus APs only. It is optional for 3rd party APs. |
| Vendor-Specific | 26 | С | Integer | Vendor ID: Ruckus:25053 |
| | | | | VSA: Ruckus-SCG-DBLADE-IP (8) |
| | | | | VSA Length: 6 |
| | | | | Reports the data plane IP address. Ruckus VSAs are received from Ruckus APs only. It is optional for 3rd party APs. |
| Vendor-Specific | 26 | С | Integer | Vendor ID: Ruckus:25053 |
| | | | | VSA: Ruckus-Dynamic-Address-Flag (120) |
| | | | | VSA Length: 3 |
| | | | | The flag value of this Ruckus VSA is either 0 or 1. This attribute contains the value to be used by the controller's CDR generating module. |
| Vendor-Specific | 26 | М | Integer | Vendor ID: 25053 |
| | | | | VSA: Ruckus-SGSN-IP (117) |
| | | | | VSA Length: 4 |
| | | | | This Ruckus VSA contains the value to be used by the controller's CDR generating module. |

RADIUS Accounting Request [Start]

| Attribute | Attribute ID | Presence | Туре | Description |
|--------------------------------|--------------|----------|---------|---|
| Called Station ID | 30 | 0 | Integer | This attribute supports two kinds of formats, namely, BSSID:SSID, which is the MAC address of the WLAN on AP and AP-MAC:SSID which is the MAC address of AP. The letters in the MAC address are in uppercase.For example: 11-22-33-AA-BB-CC:SSID. |
| Calling Station ID | 31 | М | String | Allows NAS to send the ID (UE MAC), which indicates as to who is calling this server. |
| NAS-Identifier | 32 | C | Integer | NAS-IP-Address or NAS-Identifier attribute is mandatory in received messages. It supports 3 types of values, namely BSSID (MAC address of the WLAN on AP), AP-MAC (MAC address of AP) and user defined address (maximum length of 62). |
| Proxy-State | 33 | С | Octets | This attribute is available to be sent by a proxy server (controller) to another server (AAA server) when forwarding an access request, accounting request (start, stop or interim) and <u>must</u> be returned unmodified in the access accept, access reject, access challenge and accounting response. |
| Acct-Status-Type | 40 | М | Integer | This attribute indicates whether the <i>Accounting-Request</i> attribute marks the beginning of the user service (Start) with the value of 1 as (Start). |
| Acct-Delay-Time | 41 | С | Integer | In case the accounting message gets retransmitted this attribute will contain the time stamp of the consecutive retransmitted message. |
| Acct-Session-ID | 44 | м | Integer | This attribute is a unique accounting identity to facilitate easy matching of start, interim and stop records in a log file. The start, interim and stop records for a given session must have the same <i>Acct-Session-ID</i> . |
| Event-Timestamp | 55 | 0 | Integer | This attribute is included in the Accounting-Request packet to record the time that this event occurred on NAS. For example, in seconds since January 1, 2013 00:00 UTC. |
| NAS-Port-Type | 61 | 0 | Integer | Indicates the physical port type of NAS, which authenticates the user. |
| Chargeable User ID | 89 | С | String | This attribute is MSISDN or any chargeable user identity returned by the AAA server. This attribute is unchanged when it is received in the RADIUS Access Accept message. |
| Location-Information | 127 | М | Octets | Note: This attribute is included only when the expected location delivery method is accounting request as specified in RFC 5580. |
| Location-Data | 128 | C | Octets | This attribute contains the actual location information. It is encoded as per RFC 5580. |
| | | | | Note: This attribute is included only when the expected location delivery method is accounting request as specified in RFC 5580. |
| Basic-Location-Policy-Rules | 129 | М | String | This attribute provides the basic privacy policy associated to the location information. It is encoded as per RFC 5580. |
| | | | | Note: This attribute is included only when the expected location delivery method is accounting request as specified in RFC 5580. |
| Extended-Location-Policy-Rules | 130 | C | Octets | This attribute provides the extended privacy policy for the target whose location is specified. This attribute is sent with the above attribute (<i>basic location policy</i>). It is encoded as per RFC 5580. |
| | | | | Note: This attribute is included only when the expected location delivery method is accounting request as specified in RFC 5580. |

RADIUS Accounting Request [Stop/Interim Update]

The table lists the attribute details of messages sent by the controller to the AAA server.

| Attribute | Attribute ID | Presence | Туре | Description |
|-------------------|--------------|----------|------------|--|
| User-Name | 1 | М | String | The username of the given accounting session. |
| NAS-IP-Address | 4 | C | Integer | This attribute is the IP address of the AP which is serving the station or controller's control IP address, controller's management IP address and user defined value. |
| Service-Type | 6 | 0 | Integer | Indicates the type of service based on the user request or the type of service to be provided. |
| Framed-IP-Address | 8 | 0 | IP Address | This attribute indicates the address to be configured for the user. |
| Login-IP-Host | 14 | 0 | Integer | Variable IP address. |
| Vendor-Specific | 26 | С | Integer | Vendor ID: Ruckus:25053 |
| | | | | VSA: Ruckus-APN-NI(104) |
| | | | | VSA Length: Variable |
| | | | | This attribute carries the APN subscribed by the user. It contains only the network identifier (NI), which is part of the APN. The operator identifier part is stored separately in Ruckus-APN-OI. |
| Vendor-Specific | 26 | С | Integer | Vendor ID: Ruckus:25053 |
| | | | | VSA: Ruckus-Selection-Mode (106) |
| | | | | VSA Length: 6 |
| | | | | This Ruckus VSA contains the value to be used by the controller's CDR generating module. |
| Vendor-Specific | 26 | С | Octets | Vendor ID: Ruckus:25053 |
| | | | | VSA: Ruckus-APN-OI (111) |
| | | | | VSA Length: Variable |
| | | | | This Ruckus VSA contains the value to be used by the controller's CDR generating module. |

RADIUS Accounting Request [Stop/Interim Update]

| Attribute | Attribute ID | Presence | Туре | Description |
|-----------------|--------------|----------|---------|---|
| Vendor-Specific | 26 | C | String | Vendor ID: Ruckus:25053 |
| | | | | VSA: Ruckus-IMSI (102) |
| | | | | VSA Length: Variable |
| | | | | This Ruckus VSA contains the value to be used by the controller's CDR generating module. |
| Vendor-Specific | 26 | М | Integer | Vendor ID: 25053 |
| | | | | VSA: Ruckus-SGSN-IP (117) |
| | | | | VSA Length: 4 |
| | | | | This Ruckus VSA contains the value to be used by the controller's CDR generating module. |
| Vendor-Specific | 26 | С | Integer | Vendor ID: Ruckus:25053 |
| | | | | VSA: Ruckus-NAS-Type (109) |
| | | | | VSA Length: 6 |
| | | | | This Ruckus VSA contains the value to be used by the controller's CDR generating module. |
| Vendor-Specific | 26 | 0 | Integer | Vendor ID: 3GPP: 10415 |
| | | | | VSA: 3GPP-RAT-Type (21) |
| | | | | VSA Length: 3 |
| | | | | This Ruckus VSA contains the value to be used by the controller's CDR generating module. |
| Vendor-Specific | 26 | 0 | String | Vendor ID: 3GPP: 10415 |
| | | | | VSA: 3GPP-GPRS-Negotiated- QoS-Profile(5) |
| | | | | VSA Length: Variable |
| | | | | QoS bytes (octets). This attribute contains QoS received from AAA or negotiated by GGSN, if it is not received from the core network, The controller will use the default QoS. GPP- GPRS-Negotiated-QoS-Profile will be present in this message. |

RADIUS Accounting Request [Stop/Interim Update]

| Attribute | Attribute ID | Presence | Туре | Description |
|--------------------|--------------|----------|---------|---|
| Vendor-Specific | 26 | С | Integer | Vendor ID: Ruckus:25053 |
| | | | | VSA: Ruckus-SCG-CBLADE-IP (7) |
| | | | | VSA Length: 6 |
| | | | | Reports the control plane IP address. Ruckus VSAs are received from Ruckus APs only. It is optional for 3rd party APs. |
| Vendor-Specific | 26 | С | Integer | Vendor ID: Ruckus:25053 |
| | | | | VSA: Ruckus-SCG-DBLADE-IP (8) |
| | | | | VSA Length: 6 |
| | | | | Reports the control plane IP address. Ruckus VSAs are received from Ruckus APs only. It is optional for 3rd party APs. |
| Called Station ID | 30 | 0 | String | This attribute allows NAS to send the ID (BSSID), which is called by the user. It is MAC of the AP. It supports 2 types of values, namely BSSID:SSID, where BSSID is the MAC address of the WLAN on AP. The second value is AP- MAC:SSID, where AP-MAC is the MAC address of the AP. The letters in the MAC address are in uppercase.For example: 11-22-33-AA-BB-CC:SSID. |
| Calling Station ID | 31 | M | String | This attribute allows NAS to send the ID (UE MAC), which indicates as to who is calling this server. The value supported is STA's MAC address, where the letters in the MAC address are in uppercase.For example: 11-22-33-AA-BB-CC. |
| NAS-Identifier | 32 | C | Integer | NAS-IP-Address or NAS- Identifier attribute is mandatory in received messages. It supports 3 types of values, namely BSSID (MAC address of the WLAN on AP), AP-MAC (MAC address of AP) and user defined address (maximum length of 62). |
| Acct-Status-Type | 40 | M | Integer | This attribute indicates the <i>Accounting-Request</i> type. Possible values are Stop(2), interim update (3). |

RADIUS Accounting Request [Stop/Interim Update]

| Attribute | Attribute ID | Presence | Туре | Description |
|-----------------------|--------------|----------|---------|---|
| Acct-Delay-Time | 41 | C | Integer | In case the accounting message gets retransmitted, this attribute will contain the time stamp of the consecutive retransmitted message. |
| Acct-Input-Octets | 42 | Μ | Integer | This attribute indicates the number of octets received from the port over the course of this service provided. |
| Acct-Output-Octets | 43 | Μ | Integer | This attribute indicates the number of octets sent to the port in the course of delivering this service. |
| Acct-Session-ID | 44 | Μ | Integer | This attribute is a unique accounting identity to facilitate easy matching of start, interim and stop records in a log file. The start, interim and stop records for a given session must have the same Acct-Session-ID. |
| Acct-Session-Time | 46 | М | Integer | This attribute indicates the number of seconds the user receives the service for. |
| Acct-Input-Packets | 47 | Μ | Integer | This attribute indicates the number of packets received from the port over the course of this service provided. |
| Acct-Output-Packets | 48 | М | Integer | This attribute indicates the number of packets sent to the port in the course of delivering this service. |
| Acct-Terminate-Cause | 49 | M | Integer | This attribute indicates how the session was terminated. This attribute can only be present in accounting requestrecords where the <i>Acct-Status-Type</i> is set to Stop. |
| Acct-Input-Gigawords | 52 | М | Integer | This attribute indicates the number of times that the acct- input-octets counter wraps around 2^32 over the course of this provided service. |
| Acct-Output-Gigawords | 53 | Μ | Integer | This attribute indicates the number of times the acct- input-octets counter is wrapped around 2^32 in the course of delivering this service. |

RADIUS Accounting Request [Stop/Interim Update]

| Attribute | Attribute ID | Presence | Туре | Description |
|----------------------|--------------|----------|---------|--|
| Event-Timestamp | 55 | 0 | Integer | This attribute is included in the accounting-request packet for recording the time in seconds that the event occurred on NAS. For example, January 1, 2013 00:00 UTC. |
| NAS-Port-Type | 61 | 0 | Integer | Indicates the physical port type of NAS, which authenticates the user. |
| Chargeable User ID | 89 | C | String | This attribute is MSISDN or any chargeable user identity returned by the AAA server. This attribute is unchanged when it is received in the RADIUS Access Accept message. |
| Location-Information | 127 | M | Octets | This is a composite attribute, which provides meta data about the location information. It is encoded as per RFC 5580. |
| | | | | NOTE This attribute is included only when the expected location delivery method is accounting request as specified in RFC 5580. |
| Location-Data | 128 | C | Octets | This attribute contains the actual location information. It is encoded as per RFC 5580. NOTE This attribute is included only when the expected location delivery method is accounting request as specified in RFC 5580. |

RADIUS Accounting Response

TABLE 32 RADIUS accounting request (stop/interim update) attributes (continued)

| Attribute | Attribute ID | Presence | Туре | Description |
|------------------------------------|--------------|----------|--------|---|
| Basic-Location-Policy-Rules | 129 | M | String | This attribute provides the basic privacy policy associated to the location information. It is encoded as per RFC 5580. NOTE This attribute is included only when the expected location delivery method is accounting request as specified in RFC 5580. |
| Extended-Location-Policy- Rules | 130 | C | Octets | This attribute provides the extended privacy policy for the target whose location is specified.This attribute is sent with the above attribute (<i>basic</i> <i>location policy</i>). It is encoded as per RFC 5580. NOTE This attribute is included only when the expected location delivery method is Accounting Request as specified in RFC 5580. |

RADIUS Accounting Response

The table lists the attribute details of messages sent by the AAA to the controller.

TABLE 33 RADIUS accounting response attributes

| Attribute | Presence | Туре | Description |
|------------------------|----------|---------|---|
| Response Authenticator | М | Integer | MD5(Code ID Length RequestAuth RequestAuth RequestAuth Attributes Secret) |

AP Initiated Accounting Messages (PDG/LBO Sessions)

The controller honors RADIUS accounting messages received from AP, for both Ruckus AP and 3rd Party AP. For accounting messages from AP, controller generates W-AN-CDR/S-CDR/W-CDR as configured in the controller UI (non-proxy mode), or proxy accounting messages received from AP to configured external AAA server (proxy mode).

The figure shows the controller proxy accounting messages from NAS to external AAA server.

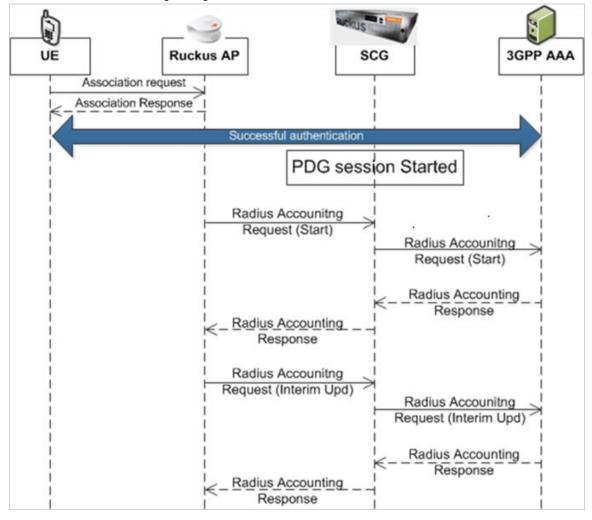


FIGURE 8 AP initiated accounting messages

This section covers:

- Accounting Start Messages on page 99
- Accounting Interim Update and Stop Messages on page 104
- Accounting On Messages on page 108
- Accounting Off Messages on page 110

Accounting Start Messages

The table lists the attribute details of messages sent by the controller to the AAA server.

TABLE 34 Accounting start message attributes

| Attribute | Attribute ID | Presence | Туре | Description |
|-----------|--------------|----------|--------|---|
| User-Name | 1 | Μ | String | The username of the given accounting session. |

AP Initiated Accounting Messages (PDG/LBO Sessions)

| Attribute | Attribute ID | Presence | Туре | Description |
|-------------------|--------------|----------|------------|---|
| NAS-IP-Address | 4 | c | Integer | This attribute is the IP address of the AP which is serving the station or controller's control IP address, controller's management IP address and user defined value. |
| NAS-Port | 5 | 0 | Integer | This attribute indicates the physical port number of the NAS which authenticates the user. The controller uses the association ID for the STA in the AP to represent this. |
| Framed-IP-Address | 8 | 0 | IP Address | This attribute indicates the address to be configured for the user. |
| Vendor-Specific | 26 | C | String | Vendor ID: Ruckus:25053 VSA: Ruckus-SSID (3) VSA Length: Variable Reports the associated WLANs SSID in access request and accounting packet. Ruckus VSAs are received from Ruckus APs only. It is optional for 3rd party APs. |
| Vendor-Specific | 26 | C | String | Vendor ID: Ruckus:25053 VSA: Ruckus-Location (5) VSA Length: Variable Reports the device location for this AP. This is a configurable value in the device location setting. Ruckus VSA is received only from Ruckus AP. It is optional for 3rd party APs. |
| Vendor-Specific | 26 | C | Integer | Vendor ID: Ruckus:25053 VSA: Ruckus-SCG-CBLADE-IP (7) VSA Length: 6 Reports the control plane IP address. Ruckus VSAs are received from Ruckus APs only. It is optional for 3rd party APs. |
| Vendor-Specific | 26 | C | Integer | Vendor ID: Ruckus:25053 VSA: Ruckus-SCG-DBLADE-IP (8) VSA Length: 6 Reports the data plane IP address. Ruckus VSA is received only from Ruckus AP. It is optional for 3rd party APs. |

AP Initiated Accounting Messages (PDG/LBO Sessions)

| Attribute | Attribute ID | Presence | Туре | Description |
|--------------------|--------------|----------|---------|---|
| Called Station ID | 30 | 0 | String | This attribute supports two kinds of formats, namely, BSSID:SSID, which is the MAC address of the WLAN on AP and AP-MAC:SSID which is the MAC address of AP. The letters in the MAC address are in uppercase. For example: 11-22-33-AA-BB-CC:SSID. |
| Calling Station ID | 31 | 0 | String | Allows NAS to send the ID (UE MAC), which indicates as to who is calling the STA's MAC address. The letters in the MAC address are in uppercase. For example: 11-22-33-AA-BB-CC. |
| NAS-Identifier | 32 | C | Integer | NAS-IP-Address or NAS- Identifier attribute is mandatory in received messages. It supports 3 types of values, namely BSSID (MAC address of the WLAN on AP), AP-MAC (MAC address of AP) and user defined address (maximum length of 62). |
| Proxy-State | 33 | c | Octets | This attribute is available to be sent by a proxy server (controller) to another server (AAA server) when forwarding an access request, accounting request (start, stop or interim) and <u>must</u> be returned unmodified in the access accept, access reject, access challenge and accounting response. |
| Acct-Status-Type | 40 | M | Integer | This attribute indicates whether the <i>Accounting-</i> <i>Request</i> attribute marks the beginning of the user service (Start). Start value is 1. |
| Acct-Delay-Time | 41 | C | Integer | This is a configurable option and by default this attribute is disabled.In case the accounting message gets retransmitted, this attribute contains the time stamp of the consecutive retransmitted message. |
| Acct-Session-ID | 44 | M | Integer | This attribute is a unique accounting identity to facilitate easy matching of start, interim and stop records in a log file. The start, interim and stop records for a given session must have the same Acct-Session-ID. |

AP Initiated Accounting Messages (PDG/LBO Sessions)

| Attribute | Attribute ID | Presence | Туре | Description |
|-----------------------|--------------|----------|---------|---|
| Acct-Authentic | 45 | м | Integer | This attribute indicates whether the user was authenticated through RADIUS server or NAS or remote authentication protocol. |
| Acct-Multi-Session-ID | 50 | 0 | Integer | This attribute is a unique Accounting ID, to link multiple related sessions in a log file |
| Acct-Link-Count | 51 | 0 | Integer | Count of links in a multi-link session, when an accounting record is generated. |
| Event-Timestamp | 55 | 0 | Integer | This attribute is included in the accounting-request packet for recording the time in seconds that the event occurred on NAS. For example, January 1, 2013 00:00 UTC. |
| NAS-Port-Type | 61 | 0 | Integer | Indicates the physical port type of NAS, which authenticates the user. |
| Connect-Info | 77 | 0 | String | This attribute is sent from the NAS to indicate the nature of the user's connection. |
| Chargeable User ID | 89 | C | String | This attribute is MSISDN or any chargeable user identity returned by the AAA server. This attribute is unchanged when it is received in the RADIUS Access Accept message. |
| Framed-Interface-Id | 96 | 0 | Integer | The IPv6 interface identifier associated with a session, which is always sent with framed-IPv6 prefix. If present should match the session context. Note: This attribute is included in the Accounting message from AP only if the client is assigned with IPv6 address. If the address is IPv4, this attribute will not be part of the accounting message. |
| Framed-IPv6-Prefix | 97 | 0 | Integer | The IPv6 prefix associated with a session, which is always sent with framed interface identifier. If present should match the session context. Note: This attribute is included in the Accounting message from AP only if the client is assigned with IPv6 address. If the address is IPv4, this attribute will not be part of the accounting message. |

AP Initiated Accounting Messages (PDG/LBO Sessions)

| Attribute | Attribute ID | Presence | Туре | Description |
|-----------------------------|--------------|----------|--------|--|
| Location-Information | 127 | м | Octets | This is a composite attribute, which provides meta data about the location information. It is encoded as per RFC 5580. NOTE |
| | | | | This attribute is included only when the expected location delivery method is accounting request as specified in RFC 5580. |
| Location-Data | 128 | c | Octets | This attribute contains the actual location information. It is encoded as per RFC 5580. |
| | | | | NOTE This attribute is included only when the expected location delivery method is accounting request as specified in RFC 5580. |
| Basic-Location-Policy-Rules | 129 | М | String | This attribute provides the basic privacy policy associated to the location information. It is encoded as per RFC 5580. |
| | | | | NOTE This attribute is included only when the expected location delivery method is accounting request as specified in RFC 5580. |

AP Initiated Accounting Messages (PDG/LBO Sessions)

TABLE 34 Accounting start message attributes (continued)

| Attribute | Attribute ID | Presence | Туре | Description |
|------------------------------------|--------------|----------|--------|---|
| Extended-Location-Policy- Rules | 130 | C | Octets | This attribute provides the extended privacy policy for the target whose location is specified.This attribute is sent with the above attribute (<i>basic</i> <i>location policy</i>). It is encoded as per RFC 5580. NOTE This attribute is included only when the expected location delivery method is accounting request as specified in RFC 5580. |

Accounting Interim Update and Stop Messages

The table lists the attribute details of messages sent by the controller to AAA.

TABLE 35 Accounting interim update and stop message attributes

| Attribute | Attribute ID | Presence | Туре | Description |
|-------------------|--------------|----------|------------|--|
| User-Name | 1 | M | String | The username of the given accounting session. |
| NAS-IP-Address | 4 | C | Integer | This attribute is the IP address of the AP which is serving the station or controller's control IP address, controller's management IP address and user defined value. |
| NAS-Port | 5 | 0 | Integer | This attribute indicates the physical port number of the NAS which authenticates the user. The controller uses the association ID for the STA in the AP to represent this. |
| Framed-IP-Address | 8 | 0 | IP Address | This attribute indicates the address to be configured for the user. |
| Vendor-Specific | 26 | C | Integer | Vendor ID: Ruckus:25053 VSA: Ruckus-STA-RSSI (2) VSA Length: 6 UE reports the current RSSI value in the accounting packet. Ruckus VSA is received only from Ruckus AP. |

AP Initiated Accounting Messages (PDG/LBO Sessions)

TABLE 35 Accounting interim update and stop message attributes (continued)

| Attribute | Attribute ID | Presence | Туре | Description |
|--------------------|--------------|----------|---------|---|
| Vendor-Specific | 26 | С | String | Vendor ID: Ruckus:25053 |
| | | | | VSA: Ruckus-SSID (3) |
| | | | | VSA Length: Variable |
| | | | | Reports the associated WLANs SSID in the access request and accounting packet. Ruckus VSA is received only from Ruckus AP. It is optional for 3rd party APs. |
| Vendor-Specific | 26 | С | String | Vendor ID: Ruckus:25053 |
| | | | | VSA: Ruckus-Location (5) |
| | | | | VSA Length: Variable |
| | | | | Reports the device location for this AP. This is a configurable value in the device location setting. Ruckus VSA is received only from Ruckus AP. It is optional for 3rd party APs. |
| Vendor-Specific | 26 | С | Integer | Vendor D: Ruckus:25053 |
| | | | | VSA: Ruckus-SCG-CBLADE-IP (7) |
| | | | | VSA Length: 6 |
| | | | | Reports the control plane IP address Ruckus VSA is received only from Ruckus AP. It is optional for 3rd party APs. |
| Vendor-Specific | 26 | С | Integer | Vendor ID: Ruckus:25053 |
| | | | | VSA: Ruckus-SCG-DBLADE-IP (8) |
| | | | | VSA Length: 6 |
| | | | | Reports the data plane address. Ruckus VSA is received only from Ruckus AP. It is optional for 3rd party APs. |
| Called Station ID | 30 | 0 | String | This attribute allows NAS to send the ID (BSSID), which is called by the user. It is MAC of the AP. It supports 2 types of values, namely BSSID:SSID where BSSID is the MAC address of the WLAN on AP. The second value is AP-MAC:SSID, where AP-MAC is the MAC address of the AP. The letters in the MAC address are in uppercase.For example: 11-22-33- AA-BB-CC:SSID |
| Calling Station ID | 31 | 0 | String | Allows NAS to send the ID (UE MAC), which indicates as to who is calling this server. |

AP Initiated Accounting Messages (PDG/LBO Sessions)

TABLE 35 Accounting interim update and stop message attributes (continued)

| Attribute | Attribute ID | Presence | Туре | Description |
|---------------------|--------------|----------|---------|---|
| NAS-Identifier | 32 | С | Integer | NAS-IP-Address or NAS-Identifier attribute is mandatory in received messages. It supports 3 types of values, namely BSSID (MAC address of the WLAN on AP), AP-MAC (MAC address of AP) and user defined address (maximum length of 62). |
| Proxy-State | 33 | O | Octets | This attribute is available to be sent by a proxy server (controller) to another server (AAA server) when forwarding an access request, accounting request (start, stop or interim) and <u>must</u> be returned unmodified in the access accept, access reject, access challenge and accounting response. |
| Acct-Status-Type | 40 | М | Integer | Value differs based on message type. Attribute <i>interim update</i> has the value 3 and <i>stop</i> has the value 2. |
| Acct-Delay-Time | 41 | С | Integer | This is a configurable option and by default this attribute is disabled.In case the accounting message gets retransmitted, this attribute contains the time stamp of the consecutive retransmitted message. |
| Acct-Input-Octets | 42 | M | Integer | This attribute indicates the number of octets received from the port over the course of the service provided. This attribute is present in Acct- Status-Type = Interim, Stop. |
| Acct-Output-Octets | 43 | М | Integer | This attribute indicates the number of octets sent to the port in the course of delivering this service. |
| Acct-Session-ID | 44 | M | Integer | This attribute is a unique accounting identity to facilitate easy matching of start, interim and stop records in a log file. The start, interim and stop records for a given session must have the same <i>Acct-Session-ID</i> . |
| Acct-Authentic | 45 | М | Integer | This attribute indicates whether the user was authenticated through RADIUS server or NAS or remote authentication protocol. |
| Acct-Session-Time | 46 | M | Integer | This attribute indicates the number of seconds for receiving the service. |
| Acct-Input-Packets | 47 | М | Integer | This attribute indicates the number of packets received from the port over the course of the service provided to a framed user. |
| Acct-Output-Packets | 48 | М | Integer | This attribute indicates the number of packets sent from the port over the course of the service provided to a framed user. |

AP Initiated Accounting Messages (PDG/LBO Sessions)

TABLE 35 Accounting interim update and stop message attributes (continued)

| Attribute | Attribute ID | Presence | Туре | Description |
|-----------------------|--------------|----------|---------|--|
| Acct-Terminate-Cause | 49 | M | Integer | This attribute indicates how the session was terminated. This attribute can only be present in accounting request records where the Acct-Status-Type is set to Stop. |
| Acct-Multi-Session-ID | 50 | 0 | Integer | This attribute is a unique Accounting ID, linking multiple related sessions in a log file. |
| Acct-Link-Count | 51 | 0 | Integer | Count of links in a multi-link session, when an accounting record is generated. |
| Acct-Input-Gigawords | 52 | м | Integer | This attribute indicates the number of times that the <i>Acct-Input-Octets</i> counter wraps around 2^32 over the course of this provided service. |
| Acct-Output-Gigawords | 53 | м | Integer | This attribute indicates the number of times the <i>Acct-Output-Octets</i> counter is wrapped around 2^32 in the course of delivering this service. |
| Event-Timestamp | 55 | 0 | Integer | This attribute is included in the accounting request packet to record the time (in seconds) that this event occurred on NAS. For example, January 1, 2013 00:00 UTC. |
| NAS-Port-Type | 61 | 0 | Integer | Indicates the physical port type of NAS, which authenticates the user. |
| Connect-Info | 77 | 0 | String | This attribute is sent from the NAS to indicate the nature of the user's connection. |
| Chargeable User ID | 89 | C | String | AP includes Chargeable User ID attribute along with the values received from the AAA server. This attribute is unchanged when it is received in the RADIUS Access Accept message. |
| Location-Information | 127 | м | Octets | This is a composite attribute, which provides meta data about the location information. It is encoded as per RFC 5580. |
| | | | | NOTE This attribute is included only when the expected location delivery method is accounting request as specified in RFC 5580. |

AP Initiated Accounting Messages (PDG/LBO Sessions)

TABLE 35 Accounting interim update and stop message attributes (continued)

| Attribute | Attribute ID | Presence | Туре | Description |
|--------------------------------|--------------|----------|--------|---|
| Location-Data | 128 | C | Octets | This attribute contains the actual location information. It is encoded as per RFC 5580. NOTE This attribute is included only when the expected location delivery method is accounting request as specified in RFC 5580. |
| Basic-Location-Policy-Rules | 129 | M | String | This attribute provides the basic privacy policy associated to the location information. It is encoded as per RFC 5580. NOTE This attribute is included only when the expected location delivery method is accounting request as specified in RFC 5580. |
| Extended-Location-Policy-Rules | 130 | C | Octets | This attribute provides the extended privacy policy for the target whose location is specified.This attribute is sent with the above attribute (<i>basic</i> <i>location policy</i>). It is encoded as per RFC 5580. NOTE This attribute is included only when the expected location delivery method is accounting request as specified in RFC 5580. |

Accounting On Messages

The table lists the attribute details of messages sent by the controller to the AAA server.

TABLE 36 Accounting on message attributes

| Attribute | Attribute ID | Presence | Туре | Description |
|----------------|--------------|----------|---------|--|
| User-Name | 1 | М | String | The username of the given accounting session. |
| NAS-IP-Address | 4 | C | Integer | This attribute is the IP address of the AP which is serving the station or controller's control IP address, controller's management IP address and user defined value. |

AP Initiated Accounting Messages (PDG/LBO Sessions)

TABLE 36 Accounting on message attributes (continued)

| Attribute | Attribute ID | Presence | Туре | Description |
|-------------------|--------------|----------|---------|---|
| Vendor-Specific | 26 | С | String | Vendor ID: Ruckus:25053 |
| | | | | VSA: Ruckus-SSID (3) |
| | | | | VSA Length: - Variable |
| | | | | Reports the associated WLANs SSID in the access request and accounting packet, Ruckus VSA is received only from Ruckus AP. It is optional for 3rd party APs. |
| Vendor-Specific | 26 | С | String | Vendor ID: Ruckus:25053 |
| | | | | VSA: Ruckus-Location (5) |
| | | | | VSA Length: Variable |
| | | | | Reports the device location for this AP. This is a configurable value in the device location setting. Ruckus VSA is received only from Ruckus AP. It is optional for 3rd party APs. |
| Vendor-Specific | 26 | С | Integer | Vendor ID: Ruckus:25053 |
| | | | | VSA: Ruckus-SCG-CBLADE-IP (7) |
| | | | | VSA Length: 6 |
| | | | | Reports the control plane IP address. Ruckus VSA is received only from Ruckus AP. It is optional for 3rd party APs. |
| Vendor-Specific | 26 | С | Integer | Vendor ID: Ruckus:25053 |
| | | | | VSA: Ruckus-SCG-DBLADE-IP (8) |
| | | | | VSA Length: 6 |
| | | | | Reports the data plane IP address. Ruckus VSA is received only from Ruckus AP. It is optional for 3rd party APs. |
| Called Station ID | 30 | 0 | String | This attribute allows NAS to send the ID (BSSID), which is called by the user. It is MAC of the AP. It supports 2 types of values, namely BSSID:SSID, where BSSID is the MAC address of the WLAN on AP. The second value is AP-MAC:SSID, where AP-MAC is the MAC address of the AP. The letters in the MAC address are in uppercase.For example: 11-22-33-AA-BB- CC:SSID |
| NAS-Identifier | 32 | C | Integer | NAS-IP-Address or NAS-Identifier attribute is mandatory in received messages. It supports 3 types of values, namely BSSID (MAC address of the WLAN on AP), AP-MAC (MAC address of AP) and user defined address (maximum length of 62). |

AP Initiated Accounting Messages (PDG/LBO Sessions)

TABLE 36 Accounting on message attributes (continued)

| Attribute | Attribute ID | Presence | Туре | Description |
|------------------|--------------|----------|---------|---|
| Proxy-State | 33 | 0 | Octets | This attribute is available to be sent by a proxy server (controller) to another server (AAA server) when forwarding an access request, accounting request (start, stop or interim) and <u>must</u> be returned unmodified in the access accept, access reject, access challenge and accounting response. |
| Acct-Status-Type | 40 | м | Integer | This attribute indicates whether the <i>Accounting-Request</i> attribute marks it as <i>Accounting-On (7)</i> and <i>Accounting-Off(8)</i> . |
| Acct-Delay-Time | 41 | C | Integer | In case the accounting message gets retransmitted, this attribute contains the time stamp of the consecutive retransmitted message. |
| Acct-Authentic | 45 | Μ | Integer | This attribute indicates whether the user was authenticated through RADIUS server or NAS or Remote authentication protocol. |

Accounting Off Messages

The table lists the attribute details of messages sent by the controller to the AAA server.

TABLE 37 Accounting off message attributes

| Attribute | Attribute ID | Presence | Туре | Description |
|-----------------|--------------|----------|---------|---|
| User-Name | 1 | Μ | String | The username of the given accounting session. |
| NAS-IP-Address | 4 | C | Integer | This attribute is the IP address of the AP which is serving the station or controller's control IP address, controller's management IP address and user defined value. |
| Vendor-Specific | 26 | C | String | Vendor ID: Ruckus:25053 VSA: Ruckus-SSID (3) VSA Length: Variable Reports the associated WLANs SSID in access request and accounting packet. Ruckus VSAs are received from Ruckus APs only. It is optional for 3rd party APs. |

AP Initiated Accounting Messages (PDG/LBO Sessions)

TABLE 37 Accounting off message attributes (continued)

| Attribute | Attribute ID | Presence | Туре | Description |
|-------------------|--------------|----------|---------|---|
| Vendor-Specific | 26 | С | String | Vendor ID: Ruckus:25053 |
| | | | | VSA: Ruckus-Location (5) |
| | | | | VSA Length: Variable |
| | | | | Reports the device location for this AP. This is a configurable value in the device location setting. Ruckus VSA is received only from Ruckus AP. It is optional for 3rd party APs. |
| Vendor-Specific | 26 | с | Integer | Vendor ID: Ruckus:25053 |
| | | | | VSA: Ruckus-SCG-CBLADE-IP (7) |
| | | | | VSA Length: 6 |
| | | | | Reports the control plane IP address. Ruckus VSAs are received from Ruckus APs only. It is optional for 3rd party APs. |
| Vendor-Specific | 26 | С | Integer | Vendor ID: Ruckus:25053 |
| | | | | VSA: Ruckus-SCG-DBLADE-IP (8) |
| | | | | VSA Length: 6 |
| | | | | Reports the data plane IP address. Ruckus VSA is received only from Ruckus AP. It is optional for 3rd party APs. |
| Called Station ID | 30 | 0 | String | This attribute allows NAS to send the ID (BSSID), which is called by the user. It is MAC of the AP. It supports 2 types of values, namely BSSID:SSID, where BSSID is the MAC address of the WLAN on AP. The second value is AP- MAC:SSID, where AP-MAC is the MAC address of the AP. The letters in the MAC address are in uppercase.For example: 11-22-33-AA-BB-CC:SSID. |
| NAS-Identifier | 32 | C | Integer | NAS-IP-Address or NAS- Identifier attribute is mandatory in received messages. It supports 3 types of values, namely BSSID (MAC address of the WLAN on AP), AP-MAC (MAC address of AP) and user defined address (maximum length of 62). |

AP Initiated Accounting Messages (PDG/LBO Sessions)

TABLE 37 Accounting off message attributes (continued)

| Attribute | Attribute ID | Presence | Туре | Description |
|------------------|--------------|----------|---------|---|
| Proxy-State | 33 | 0 | Octets | This attribute is available to be sent by a proxy server (controller) to another server (AAA server) when forwarding an access request, accounting request (start, stop or interim) and <u>must</u> be returned unmodified in the Access Accept, Access Reject, Access Challenge and Accounting Response. |
| Acct-Status-Type | 40 | М | Integer | This attribute indicates whether the <i>Accounting-</i> <i>Request</i> attribute marks it as <i>Accounting-On (7)</i> and <i>Accounting-Off(8)</i> . |
| Acct-Delay-Time | 41 | C | Integer | In case the accounting message gets retransmitted, this attribute contains the time stamp of the consecutive retransmitted message. |
| Acct-Authentic | 45 | M | Integer | This attribute indicates whether the user was authenticated through RADIUS server or NAS or Remote authentication protocol. |

AAA Server Dynamic Authorization and List of Vendor Specific Attributes

| • | Dynamic Authorization and List of Vendor Specific Attributes - AAA Server | 113 |
|---|---|-----|
| • | Service Authorization | 114 |
| • | WISPr Vendor Specific Attributes | 120 |
| • | Ruckus Vendor Specific Attributes | 120 |

Dynamic Authorization and List of Vendor Specific Attributes - AAA Server

The AAA server initiates messages to the controller signaling an authorization change, as described in *RFC 5176, Dynamic Authorization Extensions* to *RADIUS*. This occurs when modifications are made to the subscriber GPRS profile at the HLR (via OAM). Reference *TS 29.234* describes these procedures on the Wm reference point using the diameter protocol.

The following sections list the message flow attributes utilized for RADIUS Dynamic Authorization Extension. Change of Authorization (CoA) and Disconnect Message (DM) messages can have any of the following attributes as a session identifier. We have key attributes to uniquely identify the session context tables and session identifier attributes, which if present in the CoA/DM message should match with the session context table attributes.

The following section lists the key attributes which are supported for COA/DM.

- User-Name
- Acct-Session-Id
- CUI/MSISDN

NOTE

Refer to the appendix Use Case Scenarios on page 129 for flow details on NAS IP, accounting session identifier and filter identifier.

The following table lists the key attributes with different combinations of Auth type and Auth method.

| AuthType | AuthMethod | Key Attribute |
|-------------------|------------------------------|--|
| Standard | Open/802.1x/MAC/802.1x & MAC | Username or AcctSessId or |
| | | Username + AcctSessId |
| Wispr & Web-Auth | Open/MAC/8021.x | AcctSessId or Username + AcctSessId |
| TTG (vSZ-H + vDP) | 802.1x | Username or AcctSessId or |
| | | CUI/MSISDN or |
| | | Username + AcctSessId or |
| | | Username + CUI/MSISDN or |
| | | AcctSessId + CUI/MSISDN or |
| | | AcctSessId + Username + |
| | | CUI/MSISDN |

AAA Server Dynamic Authorization and List of Vendor Specific Attributes

Service Authorization

The following section lists the Identification attributes including NAS and session identification attributes, which supports both CoA/DM.

NAS identification attributes:

- NAS-IP-Address
- NAS-Identifier
- NAS-IPv6-Address

Session identification attributes:

- User-Name
- NAS-Port
- Framed-IP-Address
- Called-Station-Id
- Calling-Station-Id
- Acct-Session-Id
- Acct-Multi-Session-Id
- NAS-Port-Id
- Chargeable-User-Identity
- Framed-Interface-Id
- Framed-IPv6-Prefix

Service Authorization

A change in service authorization is initiated at the AAA server.

For example, when the AAA server receives a MAP-InsertSubscriberData from the HLR along with the modified GPRS profile information (QoS) or is modified for any other reason the controller AAA proxy intercepts the CoA request. It checks if the CoA message contains a session identification attribute (such as user name) as well as attributes indicating the authorization changes (new QoS). Depending on these attributes the call flows could vary.

If the CoA request contains a session identification and the attribute - service-type(6) is set to authorize-only the controller responds with CoA NAK since the controller does not support CoA with service-type as authorize-only.

If the CoA request does not contain the service-type(6) attribute, the message must contain a session identification attributes as well as authorization attributes (QoS).

The controller supports RADIUS CoA (Change-of-Authorization) in limited form. RADIUS CoA is supported only for modifying QoS profile when subscriber traffic is tunneled to the core network (Gn and S2a) interface. It is also supported when traffic originates from Ruckus Networks or from third Party APs.

This section covers:

- Change of Authorization (CoA) Messages Not Set to Authorize Only on page 115
- Change of Authorization Acknowledge Message (CoA Ack) on page 117
- Change of Authorization Negative Acknowledge Messages (CoA NAK) on page 117
- Disconnect Messages on page 117
- Acknowledgment of Disconnect Messages (DM Ack) on page 119
- Negative Acknowledge of Disconnect Messages (DM NAK) on page 119
- Disconnect Messages Dynamic Authorization Client (AAA server) on page 119

NOTE

Refer to the Authentication and Authorization section for this procedure.

Change of Authorization (CoA) Messages - Not Set to Authorize Only

The table lists the attribute details of CoA messages where the Authorize-Only is not set.

TABLE 38 Change of Authorization (CoA) messages - Authorize-Only is not set

| Attribute | Attribute ID | Presence | Type/Description |
|-----------------------------------|--------------|----------|--|
| Message Code | | М | 43 |
| User-Name | 1 | C | Identifies the username of the UE/subscriber to be disconnected. Username is received from NAS during authentication or accounting session. |
| NAS-IP-Address | 4 | C | This attribute is the IP address of the AP which is serving the station or controller's control IP address, controller's management IP address and user defined value. |
| NAS-Port | 5 | 0 | Indicates the physical NAS port number, which authenticates the user or the port on which a session is terminated. If present should match the session context table. |
| Service-Type | 6 | 0 | This attribute indicates the type of service the user has requested, or the type of service to be provided. CoA request should be processed if present. NOTE Changes do not get applied on the UE session. It ignores the parameter. |
| Framed-IP-Address | 8 | 0 | The IPv4 address associated with a session. This is the IP address, which gets assigned to UE after successful call establishment. If present should match the session context table. |
| Filter-Id | 11 | 0 | Represents the user role name sent by AAA. This is used by the controller to map the received Group Role Name to the UTP profile and forward the corresponding ACL/rate limiting parameters to NAS. NAS enforces the UTP for the given user. |
| 3GPP VSA (Negotiated-QoS-Profile) | 5 | 0 | This attribute carries the new QoS value and can be either be Ruckus defined VSA or 3GPP defined VSA. NOTE The controller uses this attribute for updating the QoS from the AAA server, whichever is present. If both are present priority is for 3GPP-QoS attribute. |
| Vendor-Specific | 26 | 0 | Vendor ID: WISPr: 14122 VSA: WISPr-Bandwidth-Max-UP (7) VSA Length: Variable The attribute contains the maximum uplink value in bits per second. |

TABLE 38 Change of Authorization (CoA) messages - Authorize-Only is not set (continued)

| Attribute | Attribute ID | Presence | Type/Description |
|-----------------------------|--------------|----------|--|
| Vendor-Specific | 26 | 0 | Vendor ID: WISPr: 14122 |
| | | | VSA: WISPr-Bandwidth-Max-DOWN (8) |
| | | | VSA Length: Variable |
| | | | The attribute contains the maximum downlink value in bits per second. |
| Session-Timeout | 27 | 0 | This attribute sets the maximum number of seconds of service to be provided to the user before termination of the session |
| Idle-Timeout | 28 | 0 | It sets the maximum number of consecutive seconds of idle connection allowed to the user before termination of the session. |
| Called Station ID | 30 | 0 | String. This attribute will contain the Called Station ID as received from NAS during authentication or the accounting procedure. |
| Calling Station ID | 31 | 0 | String. This attribute will contain the Calling Station ID as received from NAS during authentication or the accounting procedure |
| NAS-Identifier | 32 | С | If present, it should match with the value in the controller session table. |
| Acct-Session-ID | 44 | С | This attribute should have the same value as sent by NAS during the accounting procedure. |
| State | 45 | 0 | This attribute is copied as is if it is received in a request from the AAA server. NOTE Changes do not get applied on the UE session. It ignores the parameter. |
| Acct-Multi-Session-Id | 50 | 0 | This attribute uniquely identifies related sessions. It should have the same value received in authentication or accounting request. If present should match the session context table. |
| Accounting-Interim-Interval | 85 | 0 | Indicates the number of seconds between each interim update for this specific session. If the value is blank, the configured default value is used as the accounting interim interval. |
| Chargeable User ID | 89 | С | String. This attribute is MSISDN or any chargeable user identity returned by the AAA server. |
| NAS-IPv6-Address | 95 | 0 | This attribute is the IPv6 address of the AP which is serving the station or controller's control IP address, controller's management IP address and user defined value |
| Framed-Interface-Id | 96 | 0 | The IPv6 interface identifier associated with a session, which is always sent with framed-IPv6 prefix. If present should match the session context. |
| Framed-IPv6-Prefix | 97 | 0 | The IPv6 prefix associated with a session, which is always sent with framed interface identifier. If present should match the session context. |

Change of Authorization Acknowledge Message (CoA Ack)

The table lists the attributes of CoA messages being acknowledged by the controller to DAC.

TABLE 39 Change of Authorization (CoA) messages - Acknowledge

| Attribute | Attribute ID | Presence | Type/Description |
|--------------|--------------|----------|---|
| Message Code | | М | 44 |
| State | 24 | C | This attribute is copied without any modification or only if it is sent in the CoA request. |

Change of Authorization Negative Acknowledge Messages (CoA NAK)

The table lists the attributes of CoA messages that are not acknowledged by the controller to the DAC.

TABLE 40 Change of Authorization (CoA) messages - Negative Acknowledge

| Attribute | Attribute ID | Presence | Type/Description |
|--------------|--------------|----------|--|
| Message Code | | М | 45 |
| Service-Type | 6 | C | Indicates the type of service based on the user request or the type of service to be provided. It is included only if the Service-Type attribute is present in CoA request, is set to <i>authorize only</i> . |
| State | 24 | C | This attribute is copied without any modification or only if it is sent in the CoA request. |
| Error-Cause | 101 | C | Included only if the Service-Type attribute present in the CoA request is set to <i>authorize only</i> . It is included only if the Error-Cause attribute is set to <i>request</i> <i>initiated</i> . |
| | | | NOTE For other scenarios, the attribute Error- Cause will have the value as mentioned in TS. |

Disconnect Messages

The table lists the attributes of disconnect messages, which are initiated by the controller.

TABLE 41 Disconnected messages

| Attribute | Attribute ID | Presence | Type/Description |
|----------------|--------------|----------|---|
| Message Code | | М | 40 |
| User-Name | 1 | M | Identifies the user name of the UE/ subscriber to be disconnect. User name received from NAS during authentication or accounting session. |
| NAS-IP-Address | 4 | C | If present, it should match with the value in the controller session table. |
| NAS-Port | 5 | 0 | Indicates the physical NAS port number, which authenticates the user or the port on which a session is terminated. If present should match the session context table. |

AAA Server Dynamic Authorization and List of Vendor Specific Attributes

Service Authorization

TABLE 41 Disconnected messages (continued)

| Attribute | Attribute ID | Presence | Type/Description |
|-----------------------|--------------|----------|---|
| Service-Type | 6 | 0 | This attribute indicates the type of service the user has requested, or the type of service to be provided. DM request should be processed if present. NOTE Changes do not get applied on the UE session. It ignores the parameter. |
| Framed-IP-Address | 8 | 0 | The IPv4 address associated with a session. This is the IP address, which gets assigned to UE after successfull call establishment. If present should match the session context table. |
| Acct-Terminate-Cause | 24 | 0 | This attribute has a value 6 for admin reset. |
| Calling Station ID | 31 | C | This attribute will contain the Calling Station ID as received from NAS during authentication or the accounting procedure. |
| NAS-Identifier | 32 | C | It supports 3 types of values, namely BSSID (MAC address of the WLAN on AP), APMAC (MAC address of AP) and user defined address (maximum length of 62). |
| Acct-Session-ID | 44 | С | This attribute should have the same value as sent by NAS during accounting procedure. |
| State | 45 | 0 | This attribute is copied as is if it is received in a request from the AAA server. |
| Acct-Terminate-Cause | 49 | М | This attribute indicates how the session was terminated. Value 6 is for admin reset. |
| Acct-Multi-Session-Id | 50 | 0 | Thus attribute uniquely identifyies related sessions. It should have the same value received in authentication or accouting request. If present should match the session context table. |
| Message Authenticator | 80 | 0 | This attribute is used to sign access requests to prevent spoofing access requests using CHAP, ARAP or EAP authentication methods. It authenticates this whole RADIUS packet - HMAC-MD5 (Type Identifier Length Request Authenticator Attributes). |
| NAS-Port-Id | 87 | 0 | String identifying the port based on the session and should match the session context if present in request. |

TABLE 41 Disconnected messages (continued)

| Attribute | Attribute ID | Presence | Type/Description |
|---------------------|--------------|----------|---|
| Chargeable User ID | 89 | С | This attribute is MSISDN or any chargeable user identity returned by the AAA server. |
| NAS-IPv6-Address | 95 | 0 | This attribute is the IPv6 address of the AP which is serving the station or controller's control IP address, controller's management IP address and user defined value |
| Framed-Interface-Id | 96 | 0 | The IPv6 interface identifier associated with a session, which is always sent with framed-IPv6 prefix. If present should match the session context. |
| Framed-IPv6-Prefix | 97 | 0 | The IPv6 prefix associated with a session, which is always sent with framed interface identifier. If present should match the session context. |

Acknowledgment of Disconnect Messages (DM Ack)

The table lists the attributes of disconnect messages, which are acknowledged.

TABLE 42 Acknowledgment of disconnect messages

| Attribute | Attribute ID | Presence | Type/Description |
|----------------------|--------------|----------|---|
| Message Code | | М | 41 |
| Acct-Terminate-Cause | 49 | 0 | This attribute indicates how the session was terminated. Value for <i>Admin-Reset</i> is set to 6 |

Negative Acknowledge of Disconnect Messages (DM NAK)

The table lists the attributes of disconnect messages, which are not acknowledged.

TABLE 43 Negative acknowledgment of disconnect messages

| Attribute | Attribute ID | Presence | Type/Description |
|--------------|--------------|----------|---|
| Message Code | | М | 42 |
| Error-Cause | 101 | с | Included only if the <i>Service-Type</i> attribute is present in CoA request is set to <i>authorize only</i> . It is included only if the <i>Error-Cause</i> attribute is set to <i>request initiated</i> . |

Disconnect Messages - Dynamic Authorization Client (AAA server)

A disconnect request packet is sent by the Dynamic Authorization Client for terminating user session(s) on a NAS and to discard all associated session context. The disconnect request packet is sent to UDP port 3799 where it identifies the NAS and user session(s) to be terminated by including the identification attributes.

The table lists the attribute details of the disconnect messages, which are initiated by the dynamic authorization client of the AAA server.

AAA Server Dynamic Authorization and List of Vendor Specific Attributes WISPr Vendor Specific Attributes

| Attribute | Attribute ID | Presence | Type/Description |
|--------------------|--------------|----------|--|
| Message Code | | м | 40 |
| User-Name | 1 | С | Identifies the username of the UE/subscriber to disconnect. Username received from NAS during authentication or accounting session. |
| NAS-IP-Address | 4 | С | This attribute is the IP address of the AP which is serving the station or controller's control IP address, controller's management IP address and user defined value. |
| Calling Station ID | 31 | 0 | String. This attribute will contain the Calling Station ID as received from NAS during authentication or the accounting procedure. |
| NAS-Identifier | 32 | С | If present, it should match with the value in the controller session table. |
| Proxy-State | 33 | 0 | Octets. This attribute is available to be sent by a proxy server to another server. |
| Acct-Session-ID | 44 | С | This attribute should have the same value as sent by NAS during accounting procedure. |
| Chargeable User ID | 89 | C | String. This attribute is MSISDN or any chargeable user identity returned by the AAA server. |

TABLE 44 Disconnected messages initiated by dynamic authorization client (DAC)

WISPr Vendor Specific Attributes

The table lists the WISPr vendor specific attributes. The VSA ID for the following VSAs is 14122 and the type is 26.

 TABLE 45 WISPr vendor specific attributes - 14122

| Attribute Name | Attribute ID | RADIUS Message Type | Purpose |
|--------------------------|--------------|--|---|
| WISPr-Location-ID | 1 | Access-Accept Accounting Start - Stop | This attribute indicates the WISPr location id for the specified WISPr service. |
| WISPr-Location-Name | 2 | Access-Accept Accounting Start - Stop and Interim | This attribute indicates the WISPr location name for the specified WISPr service. |
| WISPr-Bandwidth-Max-UP | 7 | Access-Accept | This attribute specifies the maximum rate at which the corresponding user is allowed to transmit for upstream data. |
| WISPr-Bandwidth-Max-DOWN | 8 | Access-Accept | This attribute specifies the maximum rate at which the corresponding user is allowed to transmit for downstream data. |

Ruckus Vendor Specific Attributes

All Ruckus vendor specific attributes are encoded as sequence of:

- Vendor type
- Vendor length
- Value fields

The figure shows the VSA fields.

FIGURE 9 VSA fields

| 0 | | | | | | | | | | L | | | | | | | | | | 2 | | | | | | | | | | 3 | |
|---|---|---|----|-----|-----|-----|-----|-----|------|-----|-----|----|-----|---|---|---|-----|-------|----|----|-----|-------|-----|----|-------|-----|----|-------|-----|-------|-----|
| 0 | 1 | 2 | 3 | 4 | 5 | 6 | 7 | 8 | 9 (|) | 1 | 2 | 3 | 4 | 5 | 6 | 7 | 8 | 9 | 0 | 1 | 2 | 3 | 4 | 5 | 6 | 7 | 8 | 9 | 0 | 1 |
| + | + | + | + | + | + | + | + | + | +-+- | - + | - + | -+ | | + | + | + | + | + - + | + | + | + | + - + | | + | + | + | + | + - + | + | + - + | +-+ |
| 1 | | | Ty | pe | | | | | Lei | ng | th | | | | 1 | | | | | | | Ve | ene | do | r-1 | Id | | | | | |
| + | + | + | + | + | + | + | + | + | +-+- | -+ | - + | -+ | | + | + | + | + | + - + | + | + | + | + - + | | + | + | + | + | + - + | + | + - + | +-+ |
| | | V | en | do | r-1 | d | (0 | COL | nt) | | | | | | 1 | 1 | Ver | nda | or | ty | ype | е | | 1 | Ver | nda | or | 10 | end | gtł | 1 |
| + | + | + | + | + | + | + | + | + | +-+- | -+ | -+ | -+ | - + | + | + | + | + | + - + | + | + | + | +-+ | | + | + - + | + | + | + - + | + | +-+ | +-+ |
| 1 | | A | tt | ril | but | ce- | -ST | bed | cif: | ic | | | | | | | | | | | | | | | | | | | | | |
| 2 | 2 | | | | + | | 10 | | | | | | | 1 | | | | | | | | | | | | | | | | | |

The table lists the Ruckus vendor specific attributes. The VSA ID for all the following VSAs is 25053 and type is 26.

TABLE 46 Ruckus vendor specific attributes - 25053

| Attribute Name | Attribute ID | RADIUS Message Type | Purpose |
|-------------------------------|--------------|---|---|
| Ruckus-TC-Acct-Ids-With-Quota | 146 | Access-Accept CoA-Request | This attribute reports the messages from AAA to AP via SCG. |
| Ruckus-TC-Acct-Ctrs | 149 | Accounting-Interim-Stop | This attribute reports the messages from AP to SCG. |
| Ruckus-User-Groups | 1 | Access-Accept | RADIUS server uses this attribute to indicate the access point group, specifying the UE group. |
| Ruckus-STA-RSSI | 2 | Accounting - Interim - Stop | This attribute reports the UEs current RSSI value in the accounting packet. |
| Ruckus-SSID | 3 | Access- Request Accounting - Start -Interim- Stop | This attribute reports the associated WLANs SSID in the access request and accounting packet. |
| Ruckus-WLan-ID | 4 | Access- Request Accounting - Start -Interim- Stop | This attribute reports the associated WLANs ID. Ruckus VSA is received only from Ruckus AP. Note: It is optional for 3rd party APs. |
| Ruckus-Location | 5 | Access- Request Accounting - Start -Interim- Stop | This attribute reports the device location for the current/specified access point. This is a configurable value in the device location setting. Ruckus VSA is received only from Ruckus AP. It is optional for 3rd party APs. |
| Ruckus-Grace-Period | 6 | Access- Request Accounting - Start -Interim- Stop | This attribute is the grace period in hotspot WLANs. |
| Ruckus-SCG-CBLADE-IP | 7 | Access- Request Accounting - Start - Interim- Stop | This attribute reports the control plane IP address. |
| Ruckus-SCG-DBLADE-IP | 8 | Access- Request Accounting - Start - Interim- Stop | This attribute reports the data plane IP address. |

AAA Server Dynamic Authorization and List of Vendor Specific Attributes

Ruckus Vendor Specific Attributes

TABLE 46 Ruckus vendor specific attributes - 25053 (continued)

| Attribute Name | Attribute ID | RADIUS Message Type | Purpose |
|----------------------------------|--------------|--|--|
| Ruckus-VLAN-ID | 9 | Access-Accept | This attribute value is as per the configuration specified on the WLAN configuration page of the controller web interface. Refer to Figure 8. |
| Ruckus-Sta-Expiration | 10 | | This attribute indicates the expiration value from the RADIUS server. |
| Ruckus-Sta-UUID | 11 | | This attribute indicates the UUID value from the RADIUS server, when the UUID exists. |
| Ruckus-Accept-Enhancement-Reason | 12 | | This attribute indicates the reason from the RADIUS server, when the reason exists. |
| Ruckus-Sta-Inner-Id | 13 | | This attribute indicates the user name from the RADIUS server, when the user exists. |
| Ruckus-BSSID | 14 | | BSSID for each WLAN in each radio |
| Ruckus-IMSI | 102 | Accounting - Start-Stop | This is sent by AAA to the controller as an authorization accept RADIUS message. M- controller utilizes this information to create the PDP context toward GGSN. |
| | | | Refer to Figure 8 . |
| Ruckus-MSISDN | 103 | | The CUI is generally used, but MSISDN can also be used. � |
| Ruckus-APN | 104 | Access- Request Accounting - Start - Stop | This attribute carries the APN subscribed by the user. It contains only the network identifier (NI), which is part of the APN. The operator identifier part is stored separately in Ruckus-APN-OI. |
| | | | Note: This attribute is always sent and received as a string format, as explained in Figure 8. |
| Ruckus-QoS | 105 | | 3GPP-QoS is now used instead of this VSA. However, this VSA is supported in 2.1.x releases. |
| Ruckus-NAS-Type | 109 | Accounting - Start | The value for this parameter is always 1. Refer to the encoding as explained in Figure 8. |
| Ruckus-Status | 110 | | The Accounting Response does not have a status type. This attribute was added to inform AUT that the Accounting has failed due to the setting of this VSA. |

Ruckus Vendor Specific Attributes

TABLE 46 Ruckus vendor specific attributes - 25053 (continued)

| Attribute Name | Attribute ID | RADIUS Message Type | Purpose |
|------------------------------|--------------|-------------------------------------|---|
| Ruckus-APN-OI | 111 | Access-Accept Accounting - Start | It contains the Operator ID, which is part of the APN name. APN NI part is sent in the Ruckus- APN attribute. |
| | | | Refer to the encoding as explained in Figure 8. |
| Ruckus-Session-Type | 125 | Access- Accept | The controller server uses this attribute on the access-accept to indicate forward policy of the specific UE. |
| Ruckus-Acct-Status | 126 | Access- Accept | The controller server uses this attribute on the Access Accept to indicate if the authenticator needs to send the accounting start for the current/specified client. |
| Ruckus-Zone-ID | 127 | Access- Request | The controller server uses this attribute to report the zone ID to which the 3rd party AP is associated. This VSA is received only for 3rd party APs. |
| Ruckus-Auth-Server-Id | 128 | | RAS (IDM) and SCG-RACC use this attribute to obtain the AAA UUID from RAS (IDM) and SCG- RAC. |
| Ruckus-Utp-Id | 129 | | SCG-RAC and Ruckus-AP use this attribute to provide the UTP ID value to the AP. |
| Ruckus-Area-Code | 130 | | This attribute carries the area code of the NAS location. |
| Ruckus-Cell-Identifier | 131 | | This attribute carries the cell ID of the NAS location. |
| Ruckus-Wispr-Redirect-Policy | 132 | | External AAA and SCG-RAC use this attribute to get the vanilla values for the WISPr-TTG feature. |
| Ruckus-Eth-Profile-Id | 133 | | Ruckus-AP and SCG-RAC use this attribute to find the Ethernet- Profile-Id for a particular session |
| Ruckus-Zone-Name | 134 | | SCG-RAC and the external AAA use this attribute to notify the Zone that the AP belongs to. |
| Ruckus-Wlan-Name | 135 | | SCG-RAC and the external AAA use this attribute to notify the name of the WLAN that the AP belongs to. |
| Ruckus-Read-Preference | 137 | | The NBI/RAC and external AAA use this attribute to notify the primary/secondary database from where the data is to be read. |
| Ruckus-Client-Host-Name | 138 | String | Host name of the client device which accesses the network. |

AAA Server Dynamic Authorization and List of Vendor Specific Attributes

Ruckus Vendor Specific Attributes

TABLE 46 Ruckus vendor specific attributes - 25053 (continued)

| Attribute Name | Attribute ID | RADIUS Message Type | Purpose |
|------------------------|--------------|---------------------|--|
| Ruckus-Client-Os-Type | 139 | String | Operating System of the client device. |
| Ruckus-Client-Os-Class | 140 | String | Operating System category group classes that represent the OS related objects on the client device. |
| Ruckus-Vlan-Pool | 141 | String | List of VLAN identifiers supported for WLAN. This attribute can be found only in RADIUS Access-Accept. APs use the MAC hashing to find the proper VLAN ID from the VLAN pool dynamically and tag all the user equipment data traffic. |

AP Roaming Scenarios

AP Roaming Scenarios Overview

The AP roaming scenarios are as follows.

NOTE

The session timeout values received from the AAA server are used for maintaining the PMK/OKC cache timer values at the controller and AP. If the timer value received is less than the default value of 12 hours, it will be used. Otherwise the default value will be used as the maximum value.

Roaming from AP1 to AP2 - PMK / OKC Disabled

In this scenario as seen in the figure, the UE (subscriber) roams from AP1 to AP2. Authentication and accounting messages are initiated from the AP and the PMK (Pairwise Master Key) / OKC (Opportunistic Key Caching) cache is disabled.

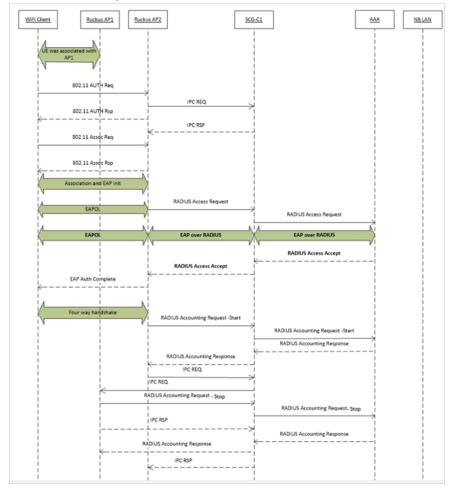


FIGURE 10 UE roaming from AP1 to AP2 - PMK / OKC disabled

Roaming from AP1 to AP2 - PMK / OKC Enabled

In this scenario as seen in the figure, the UE (subscriber) roams from AP1 to AP2. Authentication and accounting messages are initiated from the AP and the PMK / OKC cache is enabled.

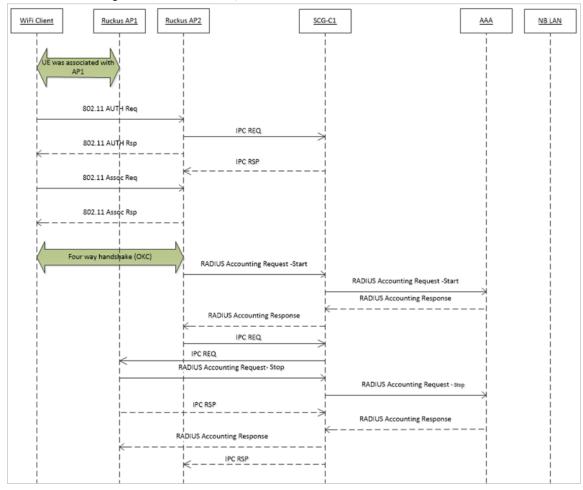


FIGURE 11 UE roaming from AP1 to AP2 - PMK / OKC enabled

AP1 to AP2 Connected to Different Controller Node - PMK / OKC Disabled

In this scenario as seen in the figure, the UE (subscriber) roams from AP1 to AP2 with both the APs connected to the different controller nodes in a cluster environment. This scenario is specific to TTG sessions, where the controller has a GTP tunnel from the controller to the GGSN/PGW. The AP initiates authentication of messages whereas accounting messages are initiated by the controller. PMK / OKC cache is disabled.

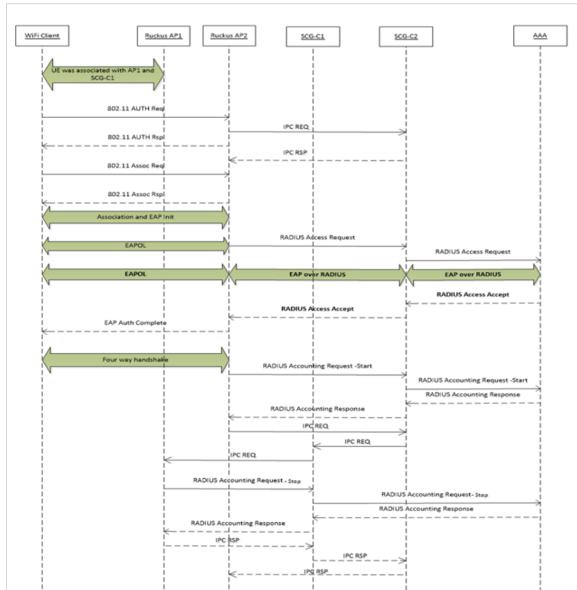


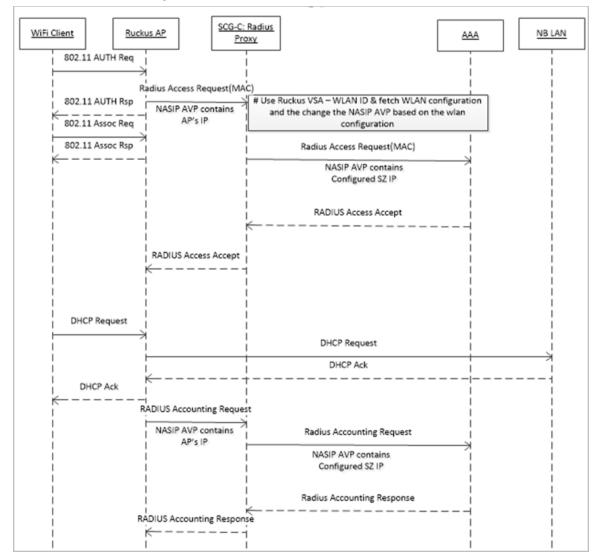
FIGURE 12 UE roams from AP1 to AP2 connected to different controller node

Use Cases

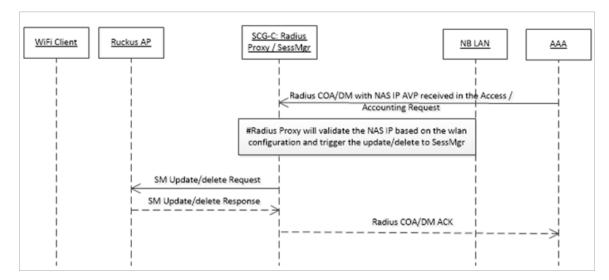
Use Case Scenarios

The following are the use cases pertaining to NAS IP, Accounting session identififer and filter identifier.

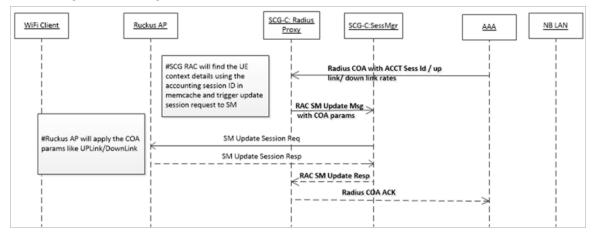
Authentication and Accounting of NAS IP AVP



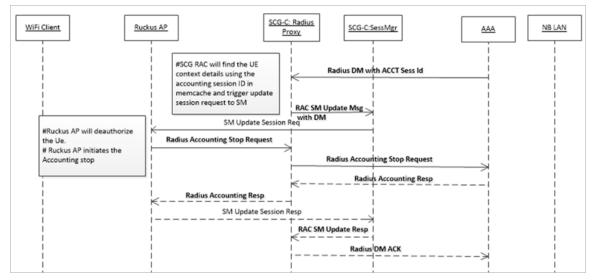
CoA / DM Handling with NAS IP AVP



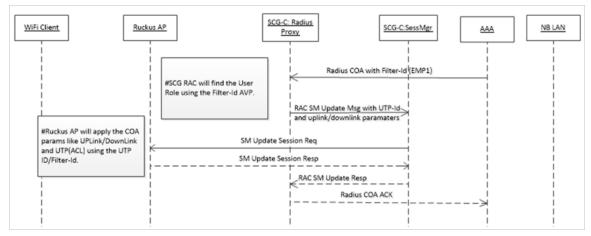
CoA Handling with Accounting Session Identifier



DM Handling with Accounting Session Identifier



User Role change using Radius CoA - Filter Identifier



DPSK for Cloud over RADIUS

DPSK For Cloud Over Radius Overview

In the Wi-Fi world, there is always a need for securing access tunnel between the UE and the AP since the UE data traffic can be easily captured and the contents be seen by any networking monitoring devices.

There are two existing wireless encryption methods, Pre Shared Key(PSK) and 802.1X, for a secure channel over the air. Most common deployments are PSKs rather than 802.1X because of two main reasons:

- 1. Configuration on the UE is complex
- 2. Some devices do not support 802.1X

In PSK WLAN, each UE uses the same shared key (passphrase) to encrypt the data traffic. The main disadvantage of having PSK is that if one of the WLAN user is compromised to share the PSK then the entire user traffic can easily be cracked using the PSK.

This brought the need for having a secure tunnel for each user connected to the WLAN. Ruckus Networks has come with the solution to provide a robust and secure wireless access for each individual user.

Ruckus Networks supports Dynamic Pre Shared Key (DPSK) with the following modes.

- Internal: The controller or AP manages and retains the DPSK for each individual user with a very optimistic way of handling the DPSK. The number of DPSK supported is limited.
- External: The controller or AP supports the external mode, which uses the RADIUS interface with the Radius Server (AAA) for the DPSK to be maintained at one place. There is no limitation to the number of DPSKs supported. It also simplifies the usecases for the operators and service providers.

DPSK - External

The controller or AP uses the existing Mac-Authentication (Radius) functionalities to obtain the user DPSK and other session authorization parameters from Radius server (AAA) as seen in the figure below.

FIGURE 13 DPSK - External



How does the DSPK Work

- AAA server generates and maintains the DPSK for each individual user through their UE MAC.
- During UE association, the controller or AP triggers the Radius Access Request to the Radius serverr (AAA)
- Radius server (AAA) sends back the Radius Access Accept with the new Ruckus VSA. If the user is found using the UE MAC, the Radius server can include other authorization parameter like session timeout/idle timeout/interim timeout/ user group(role) and more in the Radius Access Accept message.

• Radius server (AAA) sends back the Radius Access Reject if the UE MAC is not found in their data base. The AP or controller restricts the UE from being associated to the WLAN if it receives the access reject from the AAA server. The AP's are capable of barring the UE after couple of association attempts.

DPSK VSA

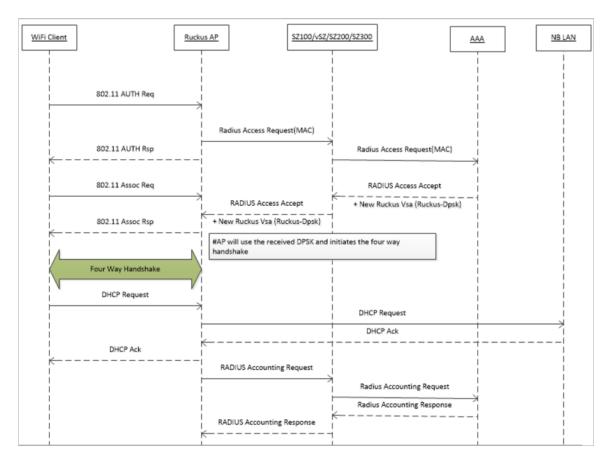
TABLE 47 DPSK VSA

| VSA Attribute | Details |
|----------------|------------------|
| Attribute | Vendor-Specific |
| Attribute Type | 26 |
| Presence | Conditional |
| Vendor ID | Ruckus:25053 |
| VSA | Ruckus-DPSK(142) |
| VSA Length | Variable |

UE Association Call Flow

Radius AAA server includes the new DPSK VSA to retain the PSK value. It also includes the *Filter-Id AVP* for the controllerr or AP to map the user role and apply the uplink or downlink rates, D-Vlan or Vlan-pool and ACL. The Radius AAA server also has all the other standard sessions related attributes. It also uses the the session timeout to force the UE to re-associate (reauthenticate) with the AP and handles the expiry of the DPSK.

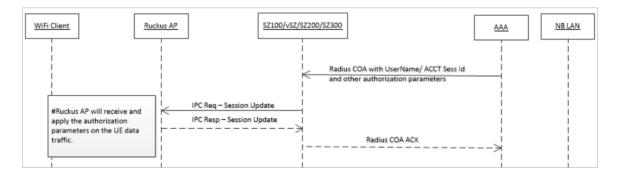
FIGURE 14 UE Association Call Flow



Radius Change of Authorization (CoA) Call Flow

Radius CoA is used for changing the authorization parameters like user role or all session related timeouts / uplink rate/downlink rate for the UE session. For example, if the user subscribes to a premium package when they are associated with the WLAN, then the Radius AAA server can trigger the CoA message to the controller and make the changes applied on the UE traffic.

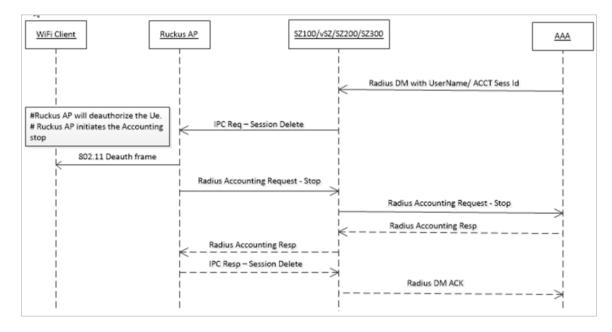
FIGURE 15 CoA Call Flow



Radius Disconnect Message (DM) Call Flow

Radius DM is used for the de-authenticating the authorized UE from the AP and forces the UE to re-associate with the WLAN. For example, if the operator deletes the DPSK for the user or expiry of the DPSK or for other reasons.

FIGURE 16 DM Call Flow





© 2020 CommScope, Inc. All rights reserved. Ruckus Wireless, Inc., a wholly owned subsidiary of CommScope, Inc. 350 West Java Dr., Sunnyvale, CA 94089 USA www.ruckuswireless.com